



# TManager

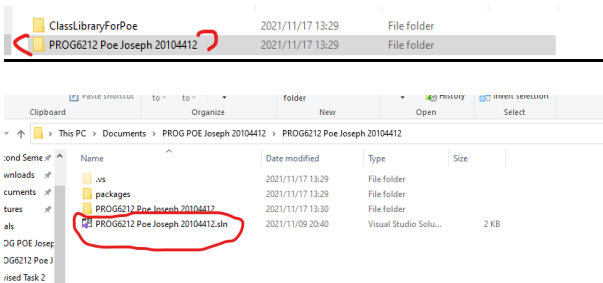
User Manual

## Contents

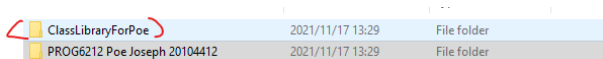
1	Inserting The Application .....	<b>Error!</b>
	<b>Bookmark not defined.</b>	
1.1	Open The Project .	<b>Error! Bookmark not defined.</b>
1.2	Insert The class Library .....	4
1.3	Insert The NuGet Packages .....	5
1.4	Running the program.....	5
2	Learn The Basics.....	5
2.1	Home Page .....	6
2.2	Open the sign up page .....	6
2.3	Add a user.....	7
2.4	Go to Login.....	8
2.5	Go to DashBoard.....	9
2.6	Adding a Module .....	10

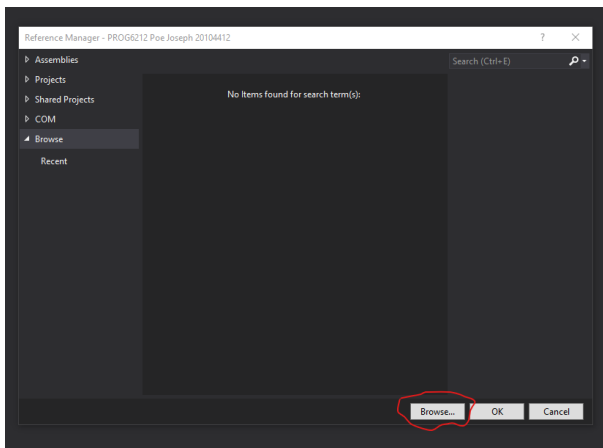
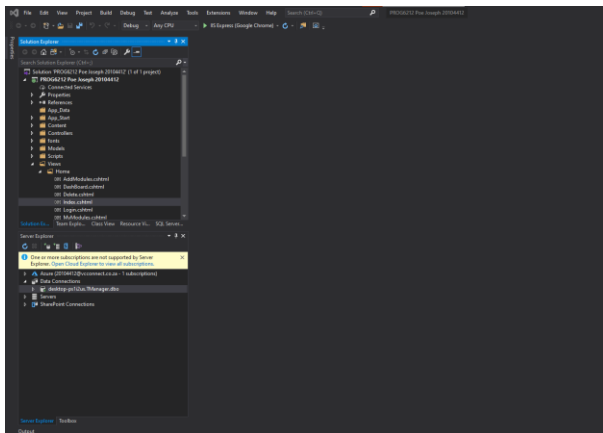
# 1.Inserting The Application

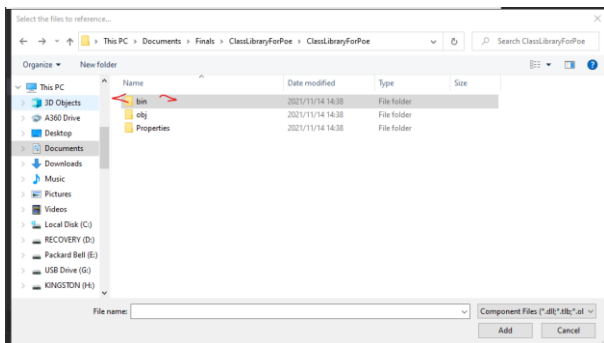
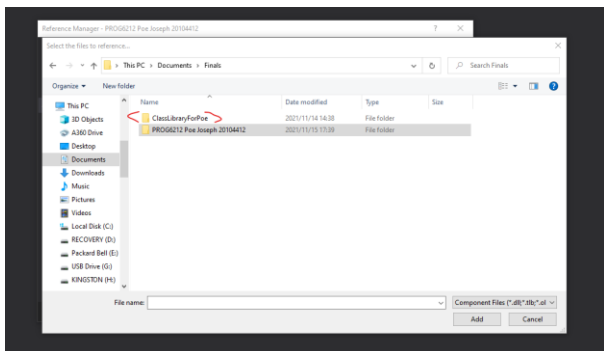
## 1.1 Open The project

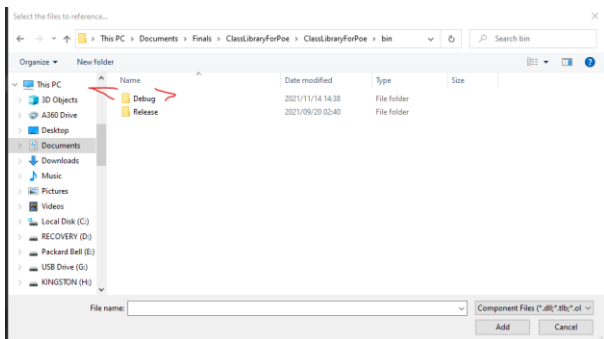


## 1.2 Inserting the class library

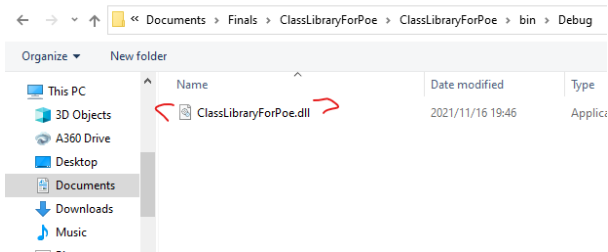




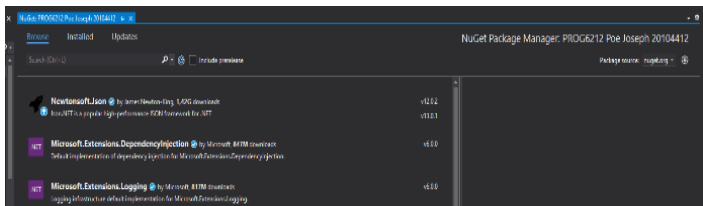




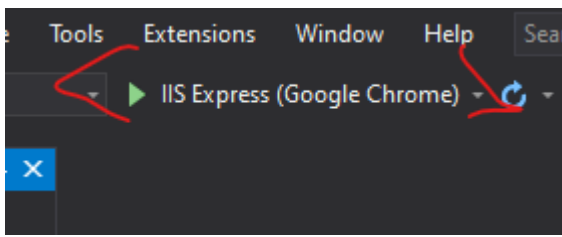
Select the files to reference...



## 1.3 Inserting the NuGet Packages



## 1.4 Running the program



## 2 Learn the basics

### 2.1 Home page



## 2.2 Open the signup page



## 2.3 Add a user



view the marine page [here](#)

### New Student

Get started with your free account

Name

Surname

Email

Password

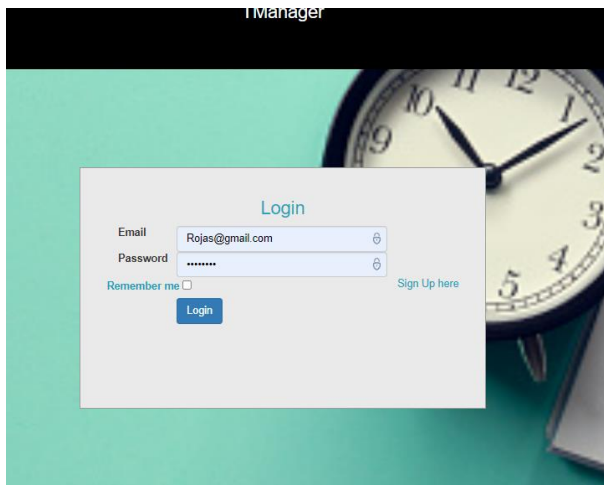
ConfirmPassword

[Create](#)

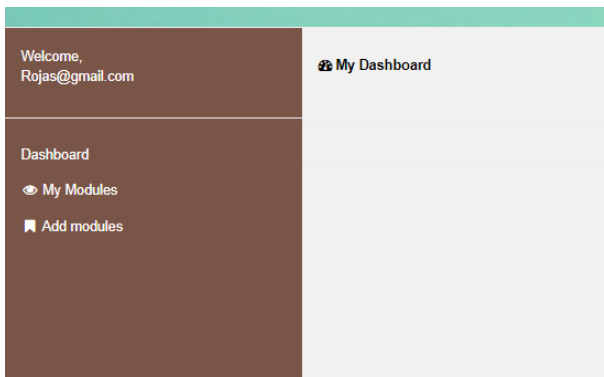
Have an account? [Log In](#)

TManager

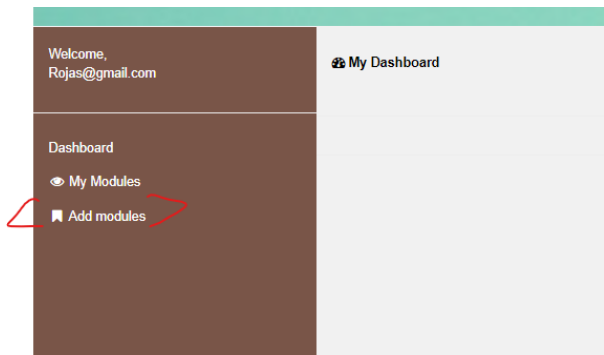
## 2.4 Go to login



## 2.5 Go to DashBoard



## 2.6 Adding A module



---

# AddModules

Modules

ModuleName

Credits

Class\_Hours\_per\_week

Nr\_of\_Weeks

Semester\_Start\_Date

Create

[Back to DashBoard](#)

© 2021 - My ASP.NET Application