

Guía de laboratorio No 1

1. Objetivo:

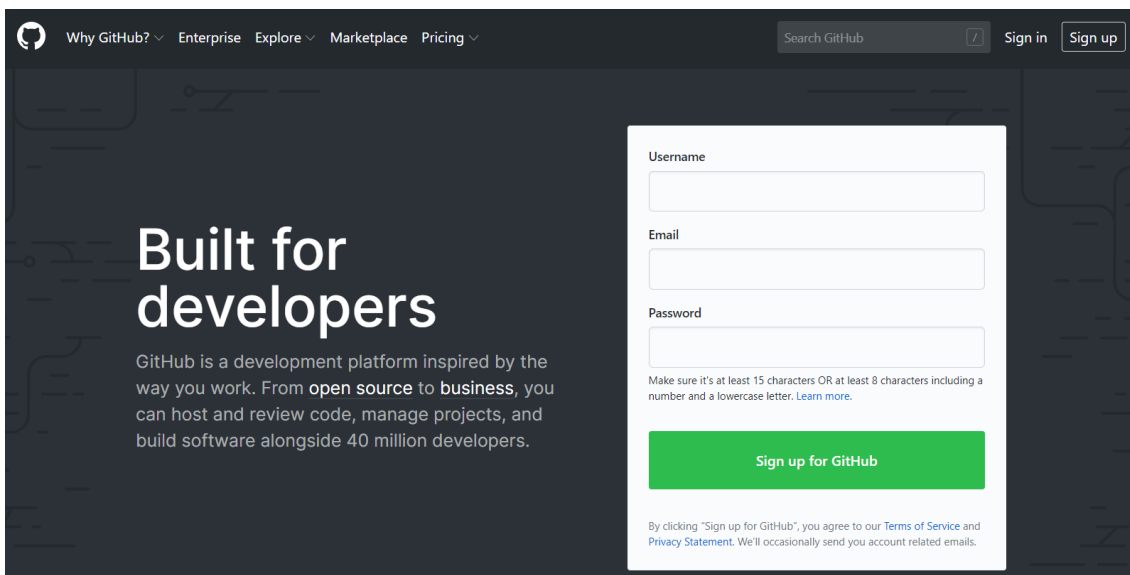
Crear una cuenta GitHub.

2. Equipos y materiales:

- 2.1. Power Point.
- 2.2. Cualquier navegador.

3. Procedimiento:

1. Ingrese a la dirección www.github.com desde un navegador web (Chrome, Internet Explorer, Mozilla u otro)



The screenshot shows the GitHub homepage with a sign-up form on the right. The form has three input fields: Username, Email, and Password. Below the Password field is a note: "Make sure it's at least 15 characters OR at least 8 characters including a number and a lowercase letter. [Learn more.](#)". At the bottom of the form is a green button labeled "Sign up for GitHub". Below the button is a small disclaimer: "By clicking 'Sign up for GitHub', you agree to our [Terms of Service](#) and [Privacy Statement](#). We'll occasionally send you account related emails."

2. Ingrese un nombre de usuario (Username), su correo (Email) y una contraseña (Password) en el formulario mostrado en la pantalla. Luego, presione el botón Sign up for GitHub.

Username

xxxxxx ✓

Email

xxxxxx@certus.edu.pe

Password

.....

Make sure it's at least 15 characters OR at least 8 characters including a number and a lowercase letter. [Learn more.](#)

[Sign up for GitHub](#)

By clicking "Sign up for GitHub", you agree to our [Terms of Service](#) and [Privacy Statement](#). We'll occasionally send you account related emails.

3. Aparecerá una pantalla de Verificación de la Cuenta. Presione la opción Verificar.

Join GitHub

Create your account

Verify your account

Por favor, resuelve este puzle para que sepamos que eres una persona real

[Verificar](#)

Email preferences

☐ Send me occasional product updates, announcements, and offers.

[Next: Select a plan](#)

4. Siga las instrucciones que aparezcan hasta que se complete la verificación de la cuenta. Por ejemplo, aquí se solicita rotar la imagen.

Join GitHub

Create your account

Verify your account



Email preferences

☐ Send me occasional product updates, announcements, and offers.

Next: Select a plan

Join GitHub

Create your account

Verify your account



Email preferences


☐ Send me occasional product updates, announcements, and offers.

Next: Select a plan

Join GitHub

Create your account

Verify your account



Email preferences

☐ Send me occasional product updates, announcements, and offers.

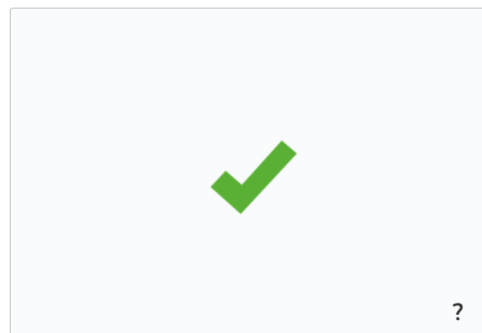
Next: Select a plan

5. A continuación, presione la opción Next: Select a plan.

Join GitHub

Create your account

Verify your account





Email preferences

☐ Send me occasional product updates, announcements, and offers.

Next: Select a plan

6. Seleccione el plan de uso gratuito, presionando la opción Choose Free.

Choose a plan

Individual Pick the plan that's right for you, personally.	Team Choose a plan to help your team grow and collaborate.
 Free \$0 USD The basics of GitHub for every developer Choose Free ✓ Unlimited public repositories ✓ Unlimited private repositories	 Pro \$7 USD Per month Pro tools for developers with advanced requirements Choose Pro ← Includes everything in Free

Welcome to GitHub

Woohoo! You've joined millions of developers who are doing their best work on GitHub. Tell us what you're interested in. We'll help you get there.

What kind of work do you do, mainly?

Software Engineer Software Engineer	Student Student
Product Manager Product Manager	UX & Design UX & Design
Data & Analytics Data & Analytics	Marketing & Sales Marketing & Sales
Teacher Teacher	Other Other

7. En la página de bienvenida, se muestran varias preguntas. Responda las preguntas según sus intereses. Por ejemplo: What kind of work do you do, mainly? (¿Qué tipo de trabajo realiza principalmente?). Podría seleccionar la opción Student (Estudiante).

Welcome to GitHub

Woohoo! You've joined millions of developers who are doing their best work on GitHub. Tell us what you're interested in. We'll help you get there.

What kind of work do you do, mainly?

Software Engineer Software Engineer	Student Student
Product Manager Product Manager	UX & Design UX & Design
Data & Analytics Data & Analytics	Marketing & Sales Marketing & Sales
Teacher Teacher	Other Other

8. How much programming experience do you have? (¿Cuánta experiencia en programación tiene?). Una posible respuesta podría ser: A Little. I'm new to programming (Un poco. Soy nuevo en programación).










How much programming experience do you have?

<p>None</p> <p>I don't program at all</p>	<p>A little</p> <p>I'm new to programming</p>
<p>A moderate amount</p> <p>I'm somewhat experienced</p>	<p>A lot</p> <p>I'm very experienced</p>


9. What do you plan to use GitHub for? (¿Para qué planea usar GitHub?). Host a Project (repository). (Almacenar un Proyecto. Repositorio). Create a website with GitHub pages. (Crear un sitio web con GitHub pages). Collaborating with my team. (Colaborar con mi equipo).

What do you plan to use GitHub for?


(Select up to 3)

 Learn to code	 Learn Git and GitHub	 Host a project (repository)
 Create a website with GitHub Pages	 Collaborating with my team	 Find and contribute to open source
 School work and student projects	 Use the GitHub API	 Other


10. Presione la opción Complete setup.




Create a website with
GitHub Pages




Collaborating with my team




Find and contribute to
open source



School work and student
projects



Use the GitHub API



Other

I am interested in:

We'll connect you with communities and projects that fit your interests.

For example: gamemaker twitch cryptocurrency

Complete setup

[Skip this step](#)

Please verify your email address

Before you can contribute on GitHub, we need you to verify your email address.
An email containing verification instructions was sent to **i@certus.edu.pe**.

[Didn't get the email?](#) [Resend verification email](#) or [change your email settings](#).

GitHub

Subscribe to our newsletter
Get product updates, company news, and more.

[Subscribe](#)

Product

Features
Security
Enterprise
Customer stories
Pricing
Resources

Platform


Developer API
Partners
Atom
Electron
GitHub Desktop

Support

Help
Community Forum
Professional Services
Learning Lab
Status
Contact GitHub

Company

About
Blog
Careers
Press
Social Impact
Shop

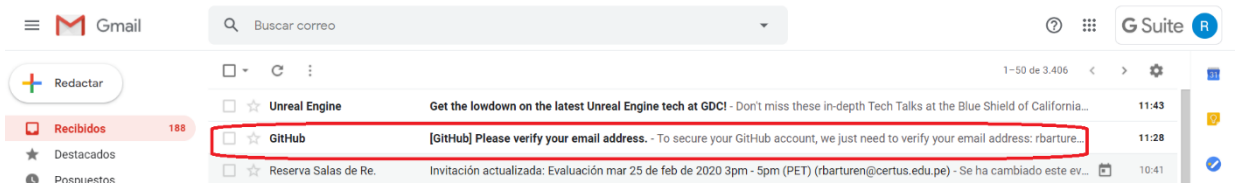


at least 8 characters including a
re.

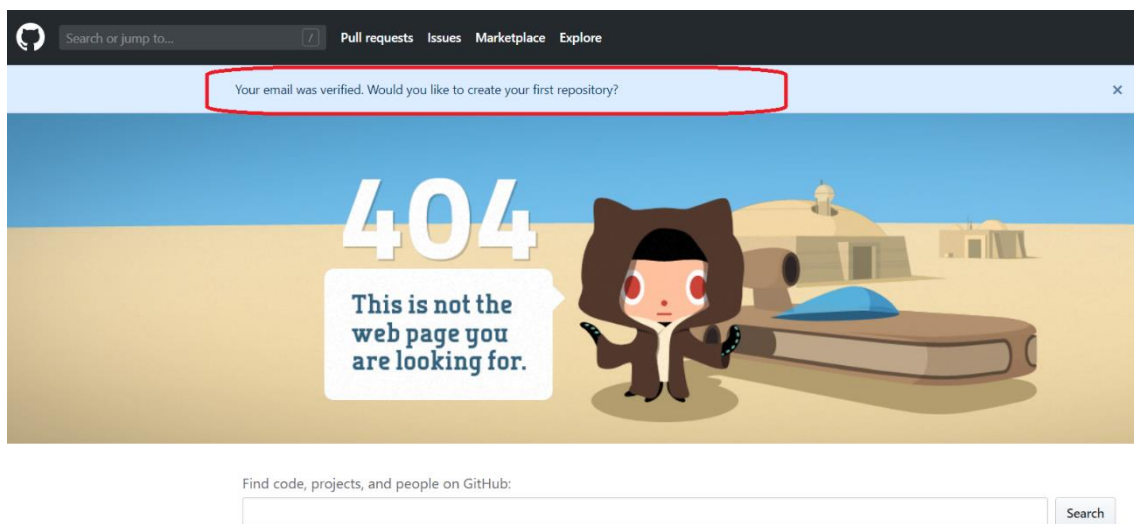
Sign up for GitHub

By clicking "Sign up for GitHub", you agree to our [Terms of Service](#) and [Privacy Statement](#). We'll occasionally send you account related emails.

- Ingrese a su buzón de correo y verifique la llegada de un correo electrónico de GitHub.



- Abra el correo y presione la opción Verify email address (Verificar dirección de correo).



- A su buzón de correo llegará un correo electrónico de GitHub, dándole la bienvenida.

