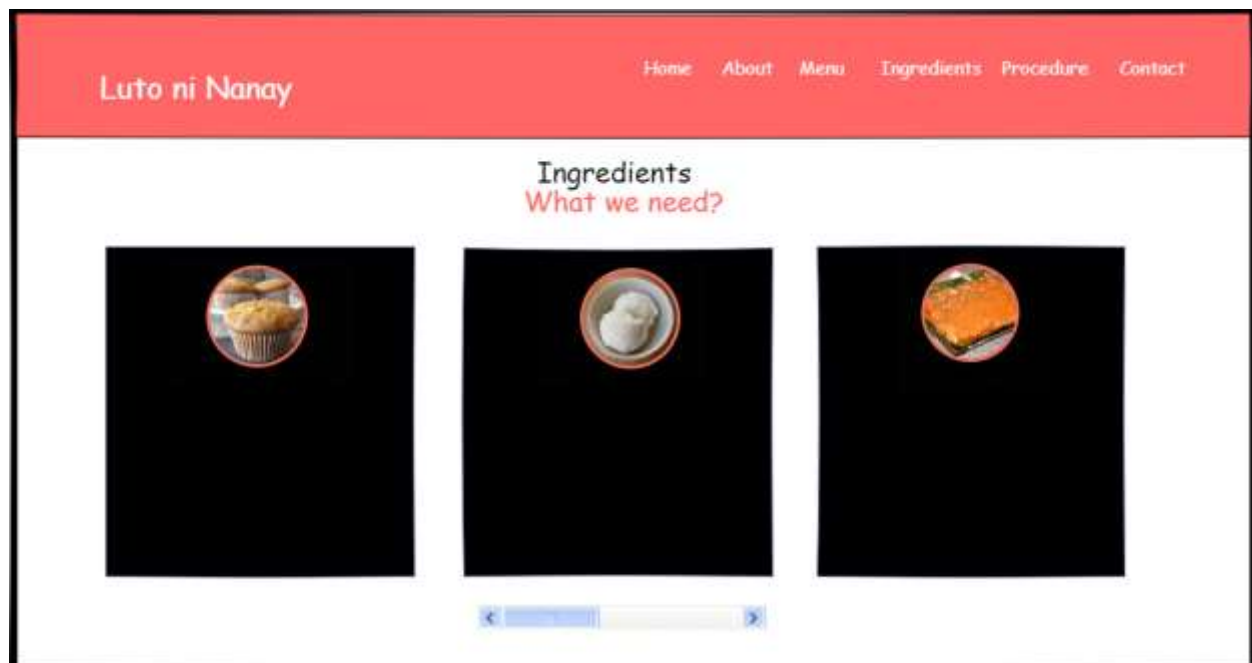
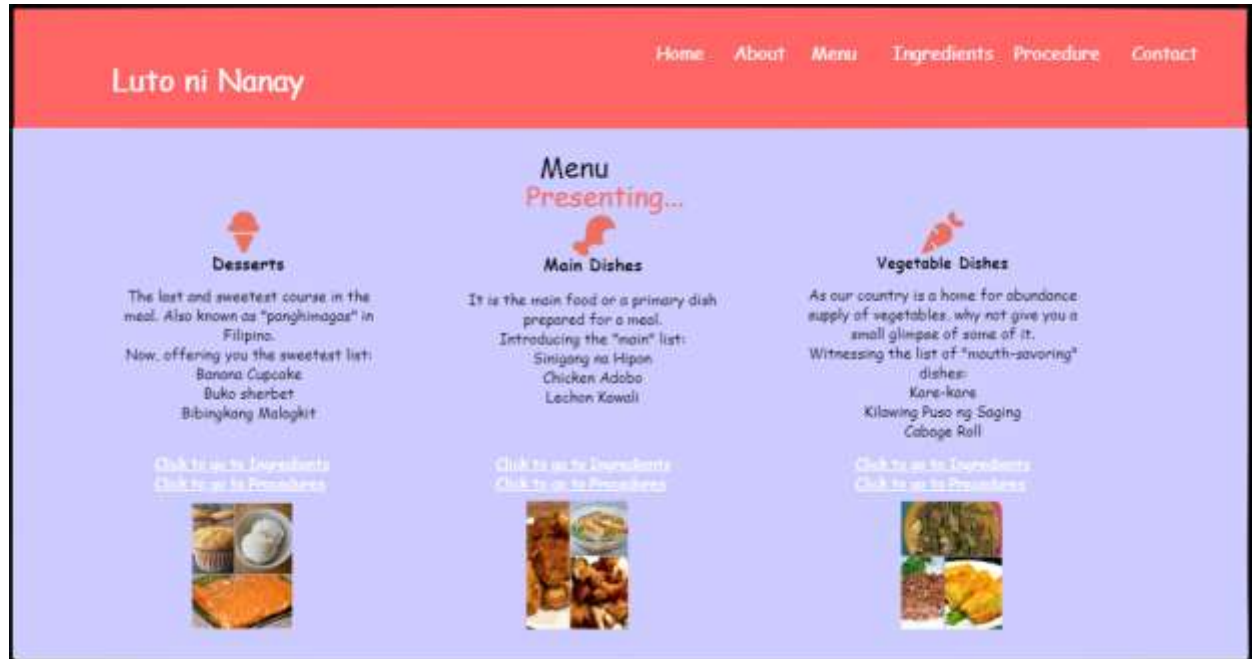


# Wireframe

JANDRESA F. ELIVERA



## Wireframe

JANDRESA F. ELIVERA

Luto ni Nanay


HomeAboutMenuIngredientsProcedureContact

Procedure

What to do?

<

>



Banana Cupcake

1. Preheat oven to 350 fahrenheit

2. Grease the muffin pan or the muffin cups

3. set aside

4. Sift and mix first the four ingredients, all purpose flour, baking soda, baking powder, and salt, in the bowl

5. Blend oil and sugar

6. Add eggs one at a time and beat until smooth

7. Add flour mixture alternately with milk

8. Stir in bananas


9. Bake until golden brown

Luto ni Nanay

HomeAboutMenuIngredientsProcedureContact

Contact

Let us know!




Not satisfied? Contact us  
for more cooking recipes!




First Name



Last Name




Email Account



Write something...

Submit



Images taken from Paulsang Pinyo | allrecipes