

ATLIQ HOSPITALITY ANALYSIS

2bn

Revenue

57.87%

Occupancy %

3.62

Avg rating


135K

Successful booking

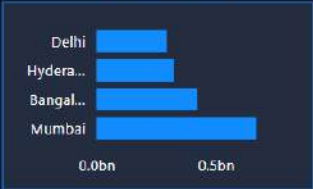
24.83%

Cancellation %


Occupancy % by City



Revenue by City



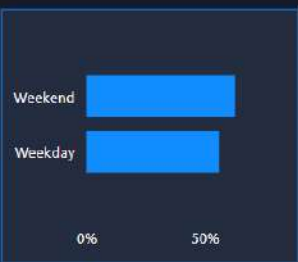
Avg Rating by City



Booking by Platform



Occupancy % by Day Type



Property by key Metrics

property_name	Revenue	Occupancy %	Avg rating	Cancellation %
Atliq Bay	260M	58.41%	3.71	24.84%
Atliq Blu	261M	62.02%	3.96	24.65%
Atliq City	286M	59.51%	3.69	24.92%
Atliq Exotica	320M	57.26%	3.62	24.37%
Atliq Grands	212M	52.60%	3.10	25.08%
Atliq Palace	304M	60.00%	3.75	25.18%
Atliq Seasons	66M	44.62%	2.29	24.79%
Total	1709M	57.87%	3.62	24.83%

Trends by Week



Filter Panel

Month
All

booking_pl...
All

property_n...
All

week no
All

city
All

booking_d...
All