

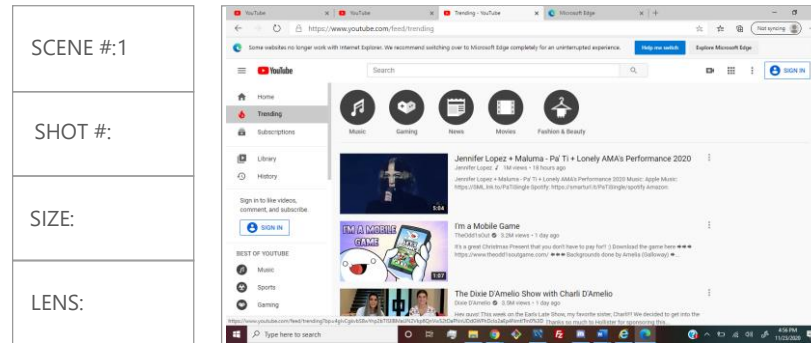
1. THE GOAL OF THE APP

The goal of our app is to allow users to have the ability to find a video based on the catalog and allow users to find the most trending video in a catalog and give the user the ability to be able to save a video for later.

2. THE TEAM GENERATED FEATURE LIST

- Categorizing YouTube Videos Based On Their Statistics
- Analyzing Which Factors Affect The Popularity Of YouTube Videos
- Putting All Trending Videos In Categories
- Identify Trending Keywords
- Updated List With The Categories That Trend The Most On YouTube
- Allowing Logged In Users To Save Any Videos That They Find(Edited)

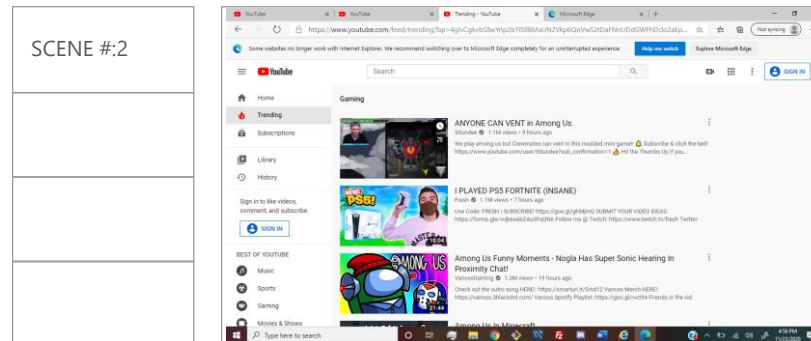
3. YOUR 3 SOLUTION SKETCHES



SET PLAN

- Putting All Trending Videos In Categories

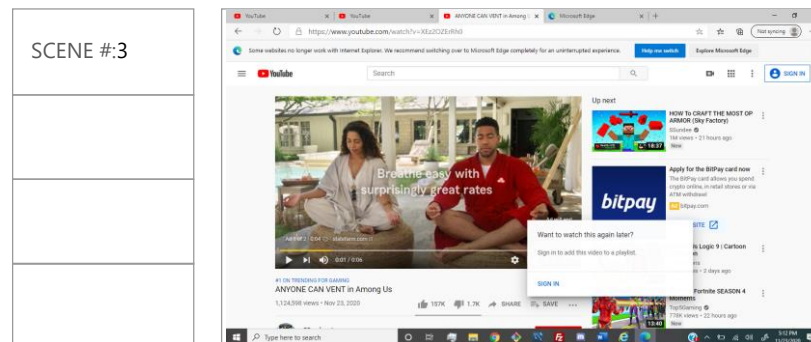
This helps the user find video easier.



SET PLAN

- Updated List With The Categories That Trend The Most On YouTube

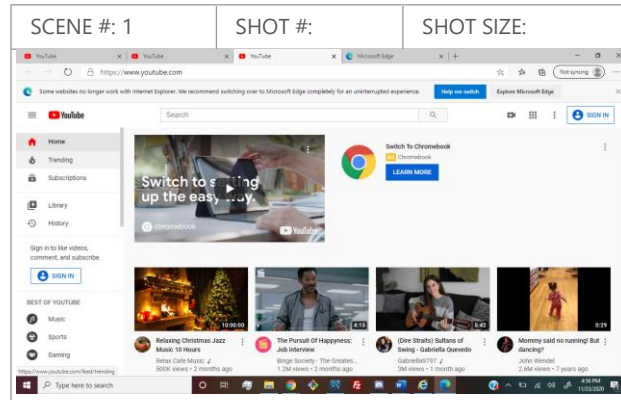
This helps the user find trending video that are on YouTube at the time.



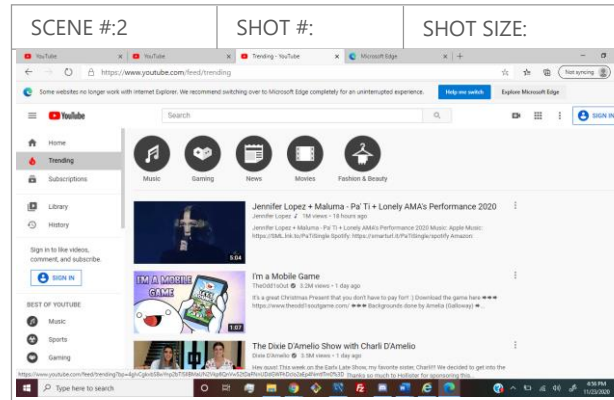
SET PLAN

Allowing Logged In Users To Save Any Videos That They Find

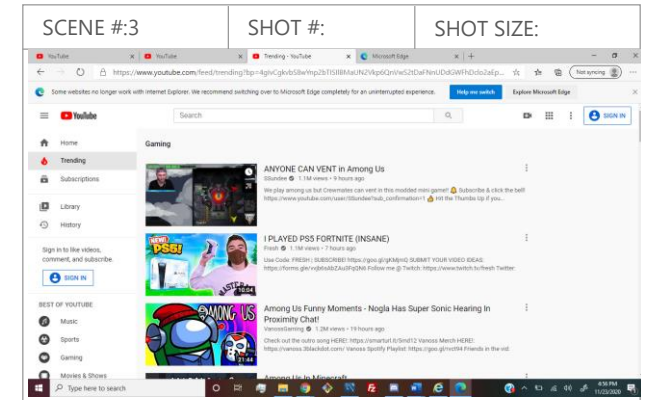
This helps the user save video for late.



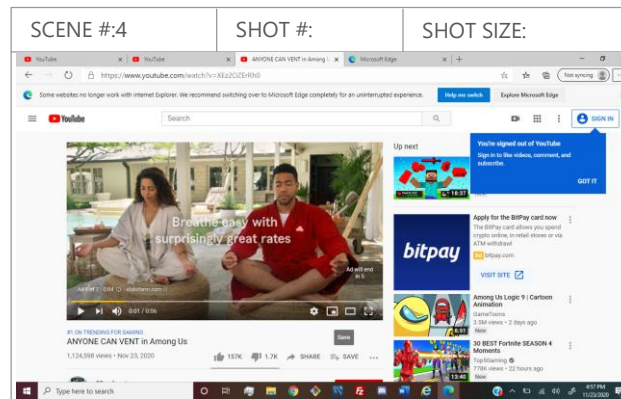
On the home page the user will select “Trending” on the left side of the screen



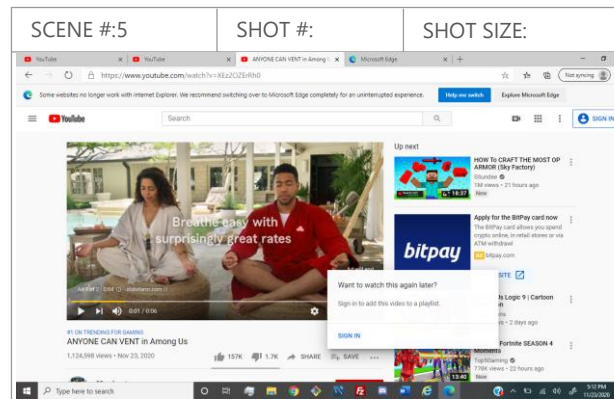
From their the user can select a catalog or browse to see the recommended trending videos below



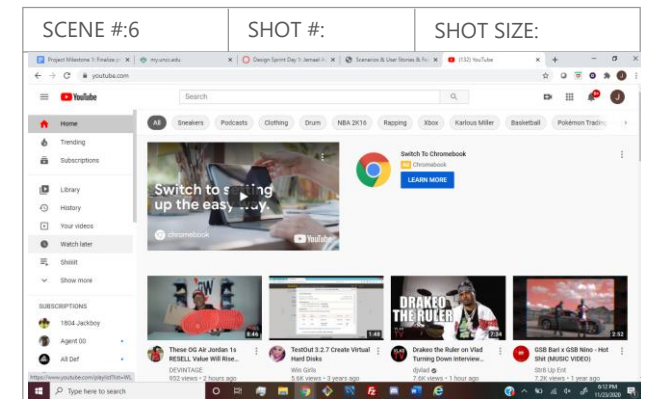
After selecting a catalog, the user can browse through most trending videos in that catalog



A user can save a video for later by selecting “Save” at the bottom of video pane.



A user must be sign in to save a video for later. If the user is already Signed in, the user can save the video immediately.



Users can watch the videos that they saved for later, by selecting The “Watch Later” tab on the left side of the screen