

\$171.3K

Sum of revenue

state

All

category

All

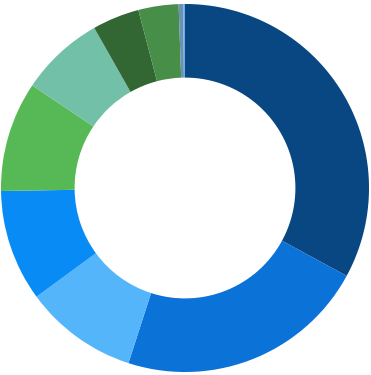
type

All

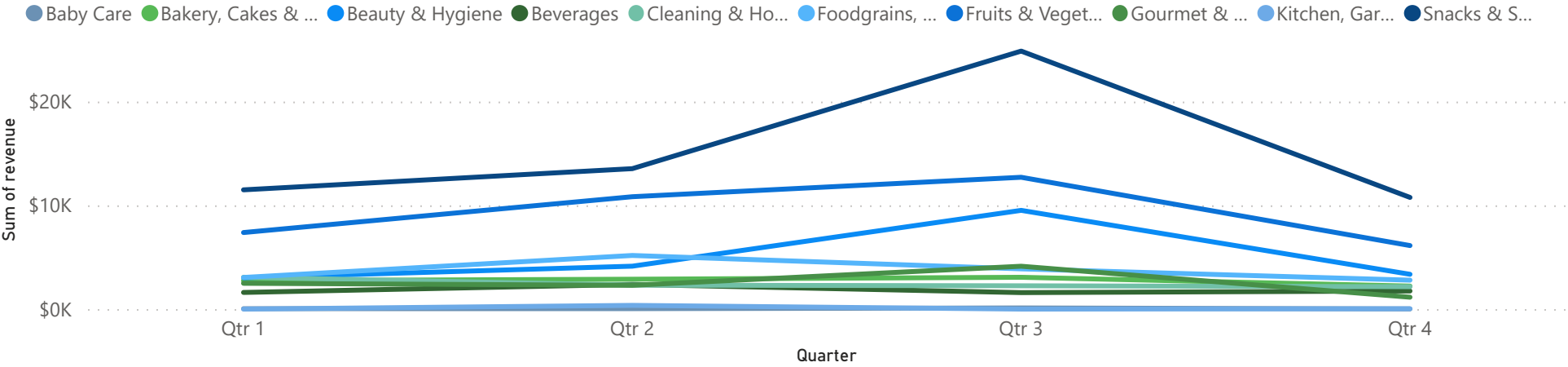
Order Date

- ☐ 02/01/2017
- ☐ 03/01/2017
- ☐ 04/01/2017

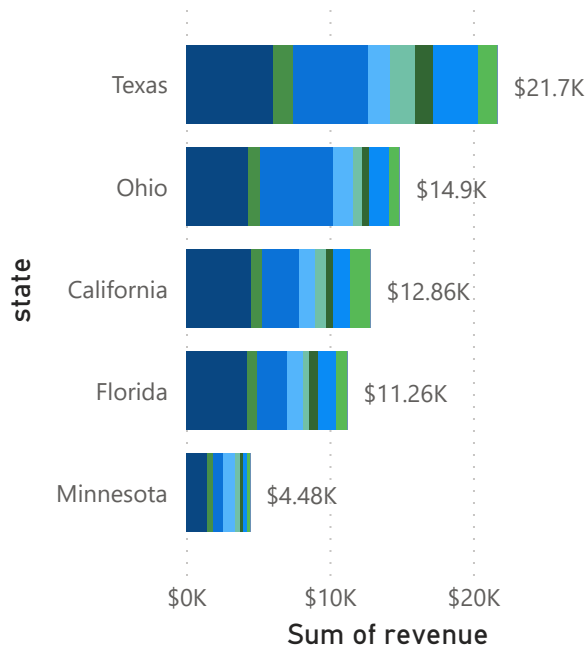
Count of order\_id and category



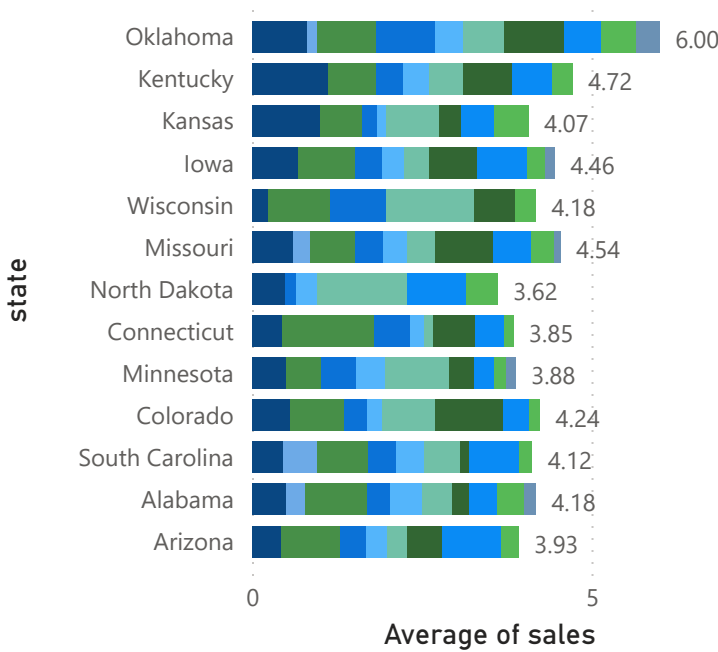
Sum of revenue by Quarter and category



Sum of revenue by state and category

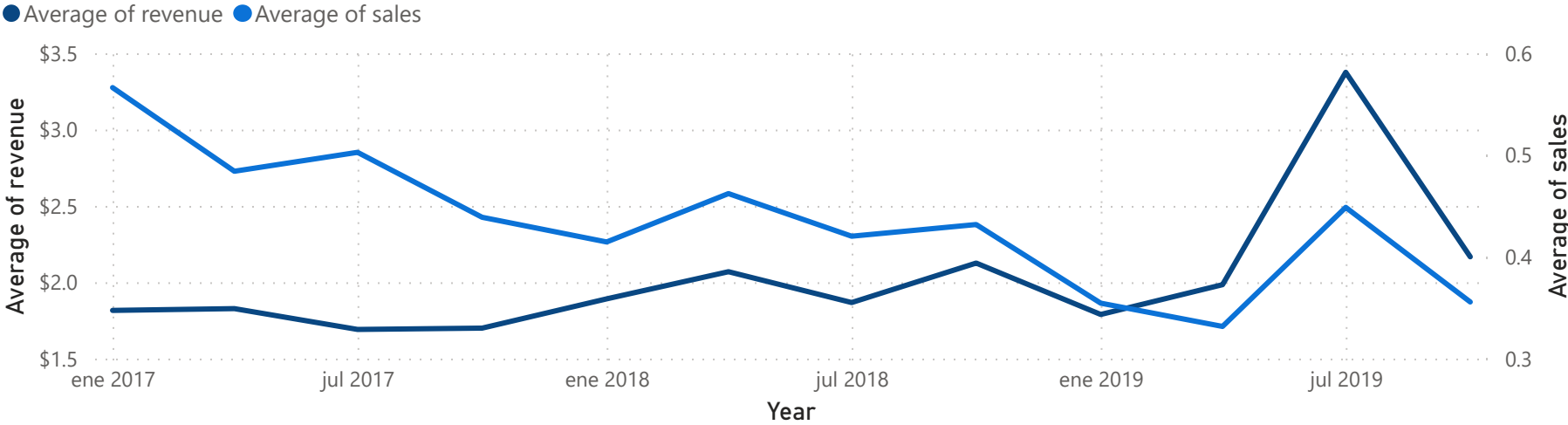


Average of sales by state and category



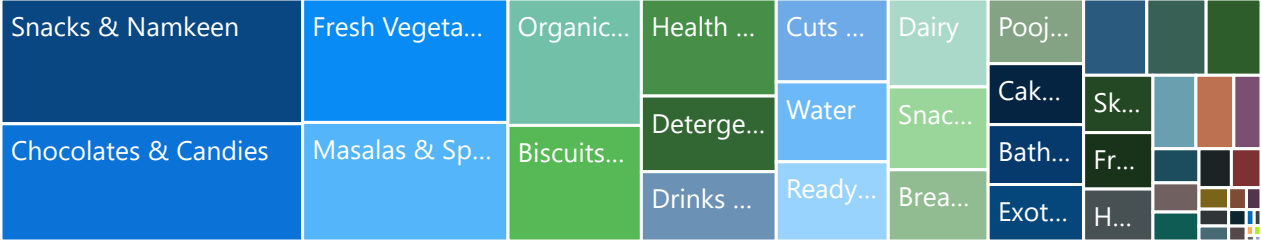
category	Product (Brand)	Sum of revenue	Count of sales
Snacks & Sweets	()	\$140	42
Cleaning & Household	1-2-3 Noodles - Chicken Flavour (Wai Wai)	\$38.43	230
Snacks & Sweets	1-2-3 Noodles - Veg Masala Flavour (Wai Wai)	\$225.21	317
Snacks & Sweets	3 Layer Gum - Sugarfreee Peppermint Flavour (Center Fresh)	\$81.78	136
Beverages	50-50 Jeera Masti Biscuits (Britannia)	\$723.9899	491
Beauty & Hygiene	50-50 Maska Chaska Salted Biscuits (Britannia)	\$333.46	139
Snacks & Sweets	50-50 Timepass Biscuits (Britannia)	\$11.02	39
Total		\$171,291.00000000	80019

Average of revenue and Average of sales by Year and Quarter

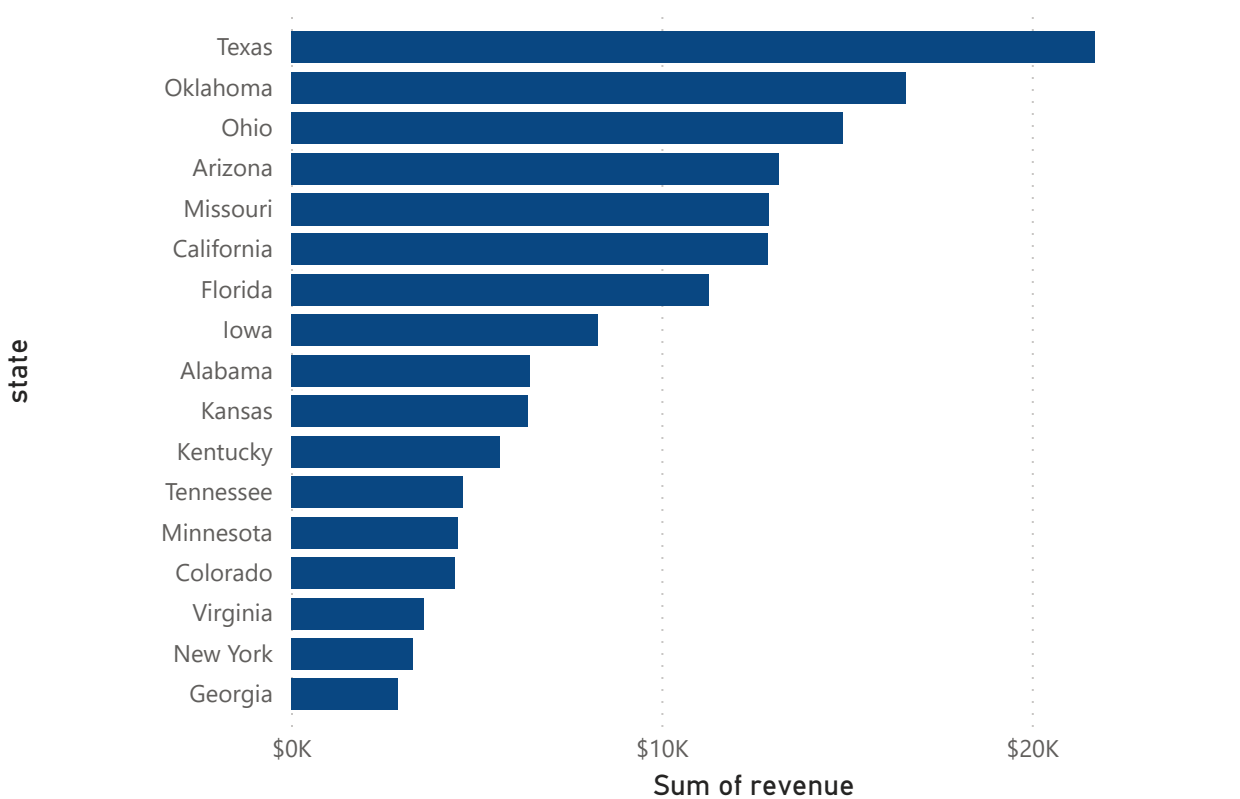


Order Date	Revenue	Number of Orders	
02/01/2017	\$50.59999999999999	✓	46
03/01/2017	\$54.640000000000001	!	39
04/01/2017	\$53.489999999999999	!	43
05/01/2017	\$75.82	✓	47
06/01/2017	\$50.09	✓	45
07/01/2017	\$45.9	✓	45
08/01/2017	\$28.17	✓	46
Total	\$171,291	88149	

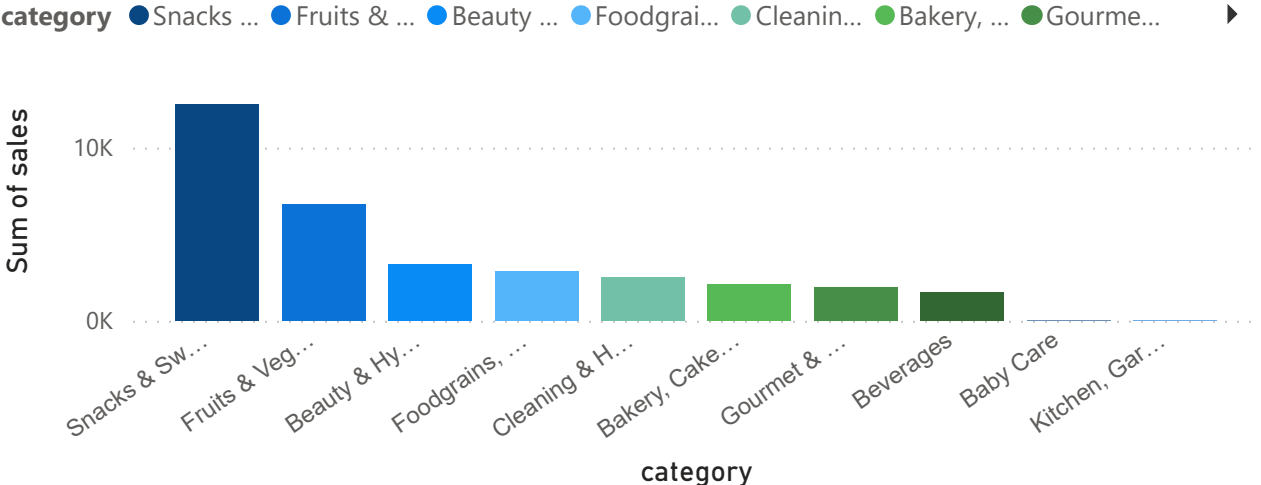
Sum of sales by sub\_category



Sum of revenue by state



Sum of sales by category and category



state

▼

All

▼

city

▼

All

▼

Year, Quarter, Month, Day

▼

☒ Select all

▼ ☒ 2017

▼ ☒ 2018

▼ ☒ 2019

🔖

Top 3 products

product_id	city	Product (Brand)	Sum of revenue
P0051	Arvada	50-50 Jeera Masti Biscuits (Britannia)	\$
P0051	Denver	50-50 Jeera Masti Biscuits (Britannia)	\$
P0051	Denver	50-50 Jeera Masti Biscuits (Britannia)	\$
P0051	Denver	50-50 Jeera Masti Biscuits (Britannia)	\$
P0051	Littleton	50-50 Jeera Masti Biscuits (Britannia)	\$1
P0051	Littleton	50-50 Jeera Masti Biscuits (Britannia)	\$
P0051	Littleton	50-50 Jeera Masti Biscuits (Britannia)	\$1
P0051	Littleton	50-50 Jeera Masti Biscuits (Britannia)	\$2
P0062	Littleton	50-50 Maska Chaska Salted Biscuits (Britannia)	\$4
P0525	Boulder	Agarbathi Natural Incense Sticks - Chandan Sandalwood (Gou Ganga)	\$
P0525	Denver	Agarbathi Natural Incense Sticks - Chandan Sandalwood (Gou Ganga)	\$
P0531	Denver	Agarbathi Natural Incense Sticks - Lavender (Gou Ganga)	\$
P0176	Boulder	Apple Drink (Ala Fresh)	\$
Total			\$4,41

Revenue

\$4,413

Groovy Chips - Spicy Tomato (Time Pass)

\$229.84

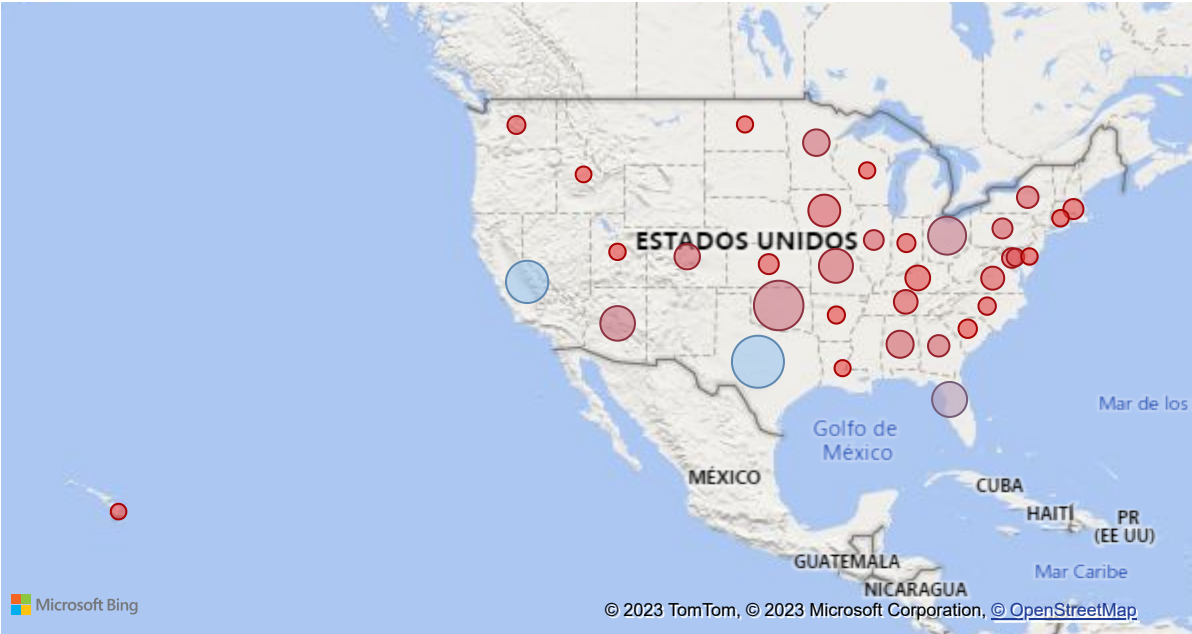
Wafers - Waffy (Strawberry Flavor) (Duk...

\$212.78

White Chocolate Bar (Nestle )

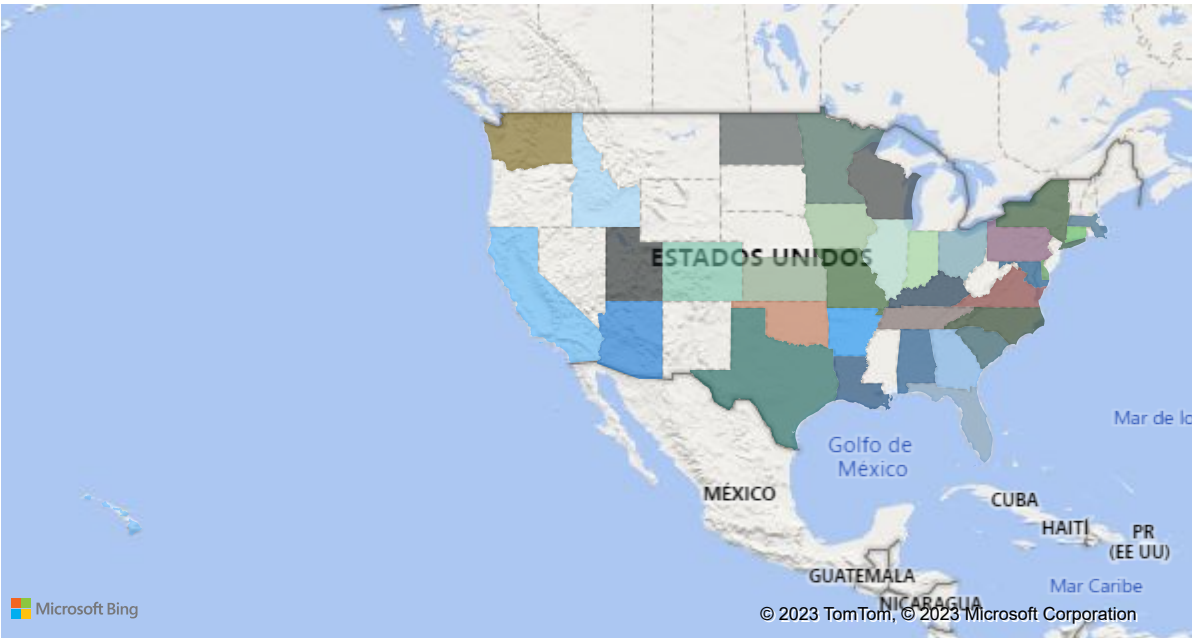
\$704.15

Sales by state

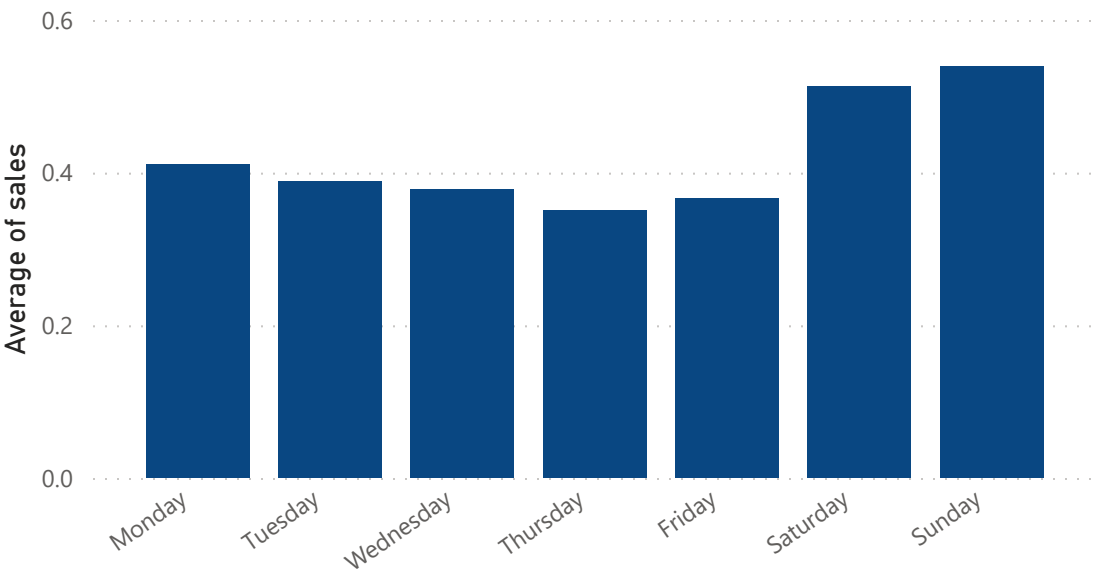


state and state

state ● Alabama ● Arizona ● Arkansas ● California ● Colorado ● Connecticut ● Delaware



Average of sales by Day Name



Sum of revenue by Year, Quarter, Month and Day

