

OldChicken User Guide

Last Updated: April 5, 2022

Table of Contents

Before you Begin.....	3
Home.....	3
Log In / Sign up.....	4
Logout	5
Products	5
Product Info	6
Cart.....	7
Account Homepage.....	8
Gallery	8
About Us	9
F.A.Q.....	9
Shipping and Returns	10
Contact Us.....	11
Climate Action.....	11
Changing the Website Theme.....	11
Completing an Order.....	12

Before you Begin

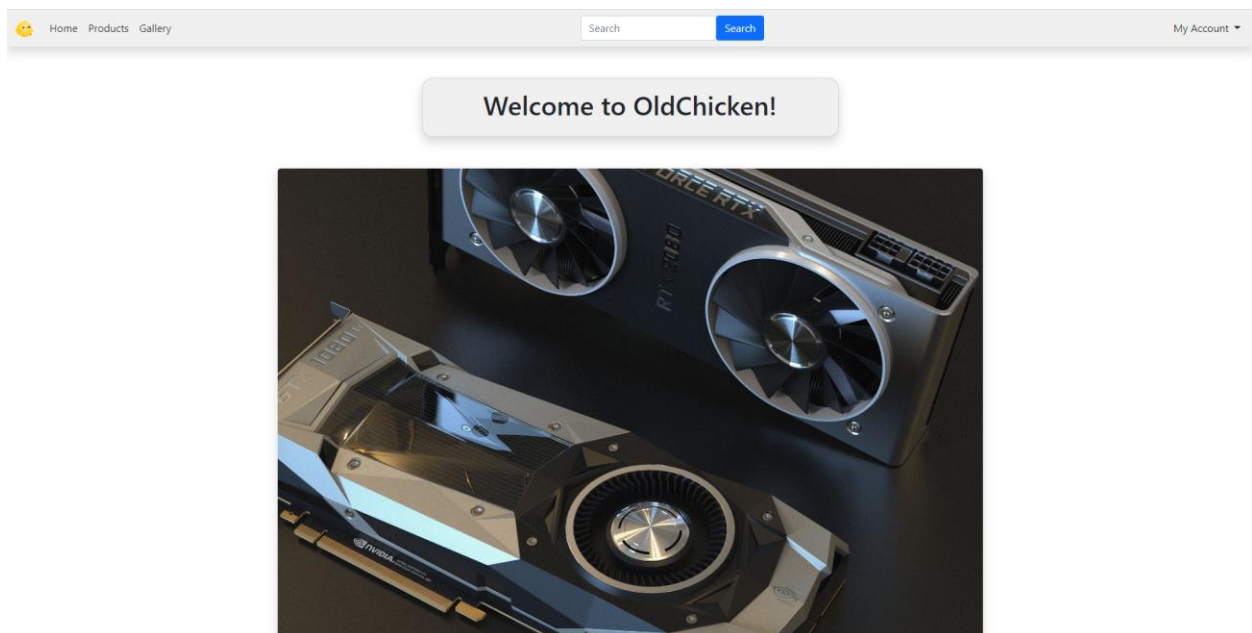
Welcome to OldChicken! We are a top seller in the GPU market, with hyper-competitive pricing to get you the best deals around. Through this guide, we will show you:

- How to find everything on our website
- How to create an account and login
- How to search for products and add them to your cart
- How to change the website theme

Let's get started!

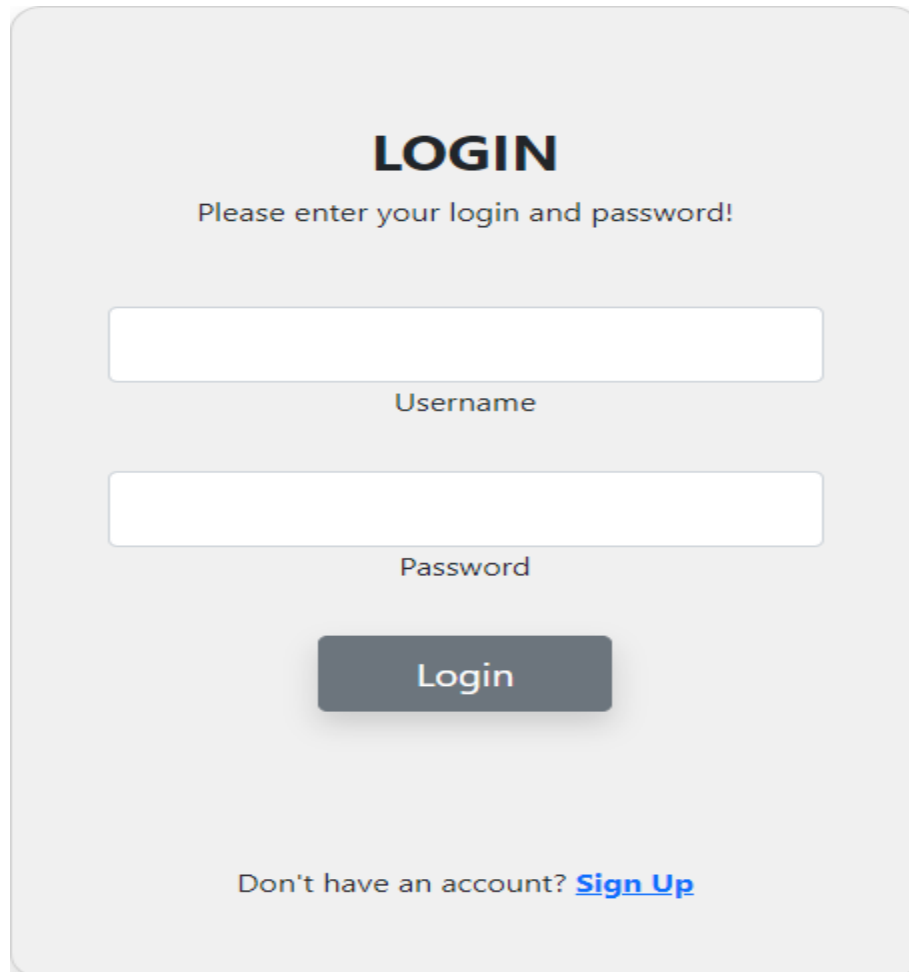
Home

The landing page of our website is at <https://oldchicken.myweb.cs.uwindsor.ca/>. Here, you can find a carousel that displays pictures of graphics cards, as well as 3 random products that may interest you. From any page on the site you can navigate to other pages using the navbar links and the footer links.



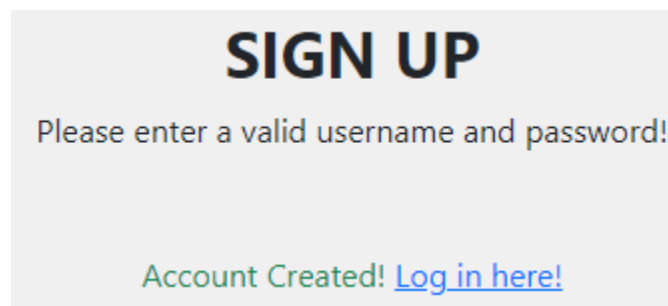
Log In / Sign up

If you are not yet signed in, you can find the log in link at the right side of the navbar. Clicking it brings up the following form where you can log in:



A login form with a light gray background and rounded corners. At the top, the word "LOGIN" is written in bold black capital letters. Below it, the text "Please enter your login and password!" is displayed in a smaller, gray font. There are two white input fields with thin gray borders. The first field is labeled "Username" in a gray font, and the second field is labeled "Password" in a gray font. Below the input fields is a dark gray button with the word "Login" in white. At the bottom of the form, the text "Don't have an account? [Sign Up](#)" is shown, with "Sign Up" being a blue hyperlink.

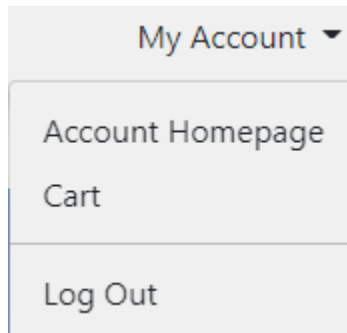
As seen in the form, you can sign up using the link at the bottom to create a new account. The sign up form is very similar. After signing up, you can login by following this link:



A sign up form with a light gray background and rounded corners. At the top, the words "SIGN UP" are written in bold black capital letters. Below it, the text "Please enter a valid username and password!" is displayed in a smaller, gray font. At the bottom of the form, the text "Account Created! [Log in here!](#)" is shown, with "Log in here!" being a blue hyperlink.

Logout

Once you are signed in, you can see a log out option in the footer and in the navbar under the “My Account” dropdown:

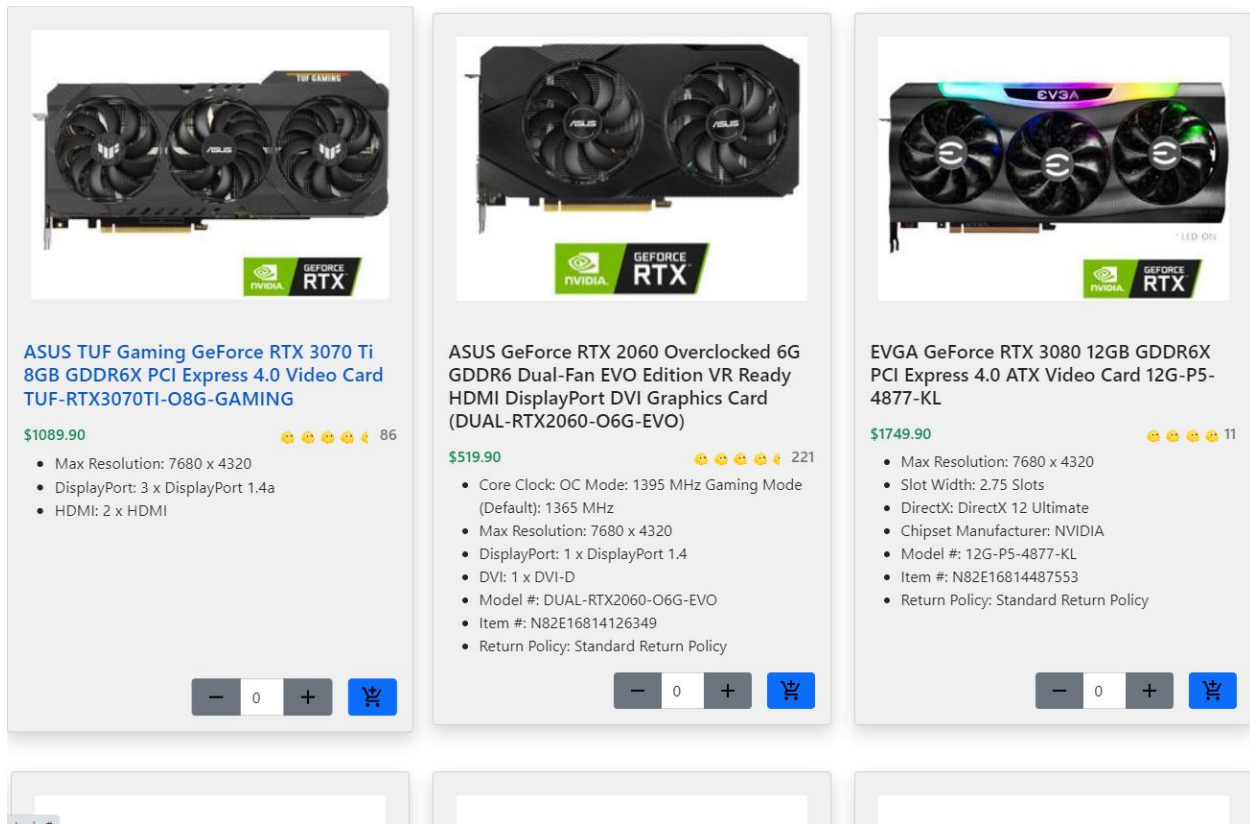


Clicking Log Out logs you out and returns you to the homepage.

Products

There are two ways to view our products. Click on the products link in the navbar or footer to view all our products. Otherwise, use the search bar in the navbar to search for products. This will only show products with names containing your search query.

You can use the quantity widgets and the add to cart button to add products to your cart. Note that there is a quantity cap of 100 units per product, so you can not add more than this to your cart.



Product Info

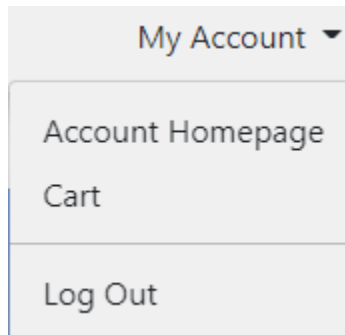
To view more info for a product, click on a product card on the products page. This will bring you to a product info page for the product, which only shows that specific product.

You can use the quantity widgets and the add to cart button to add products to your cart. Note that there is a quantity cap of 100 units per product, so you can not add more than this to your cart.

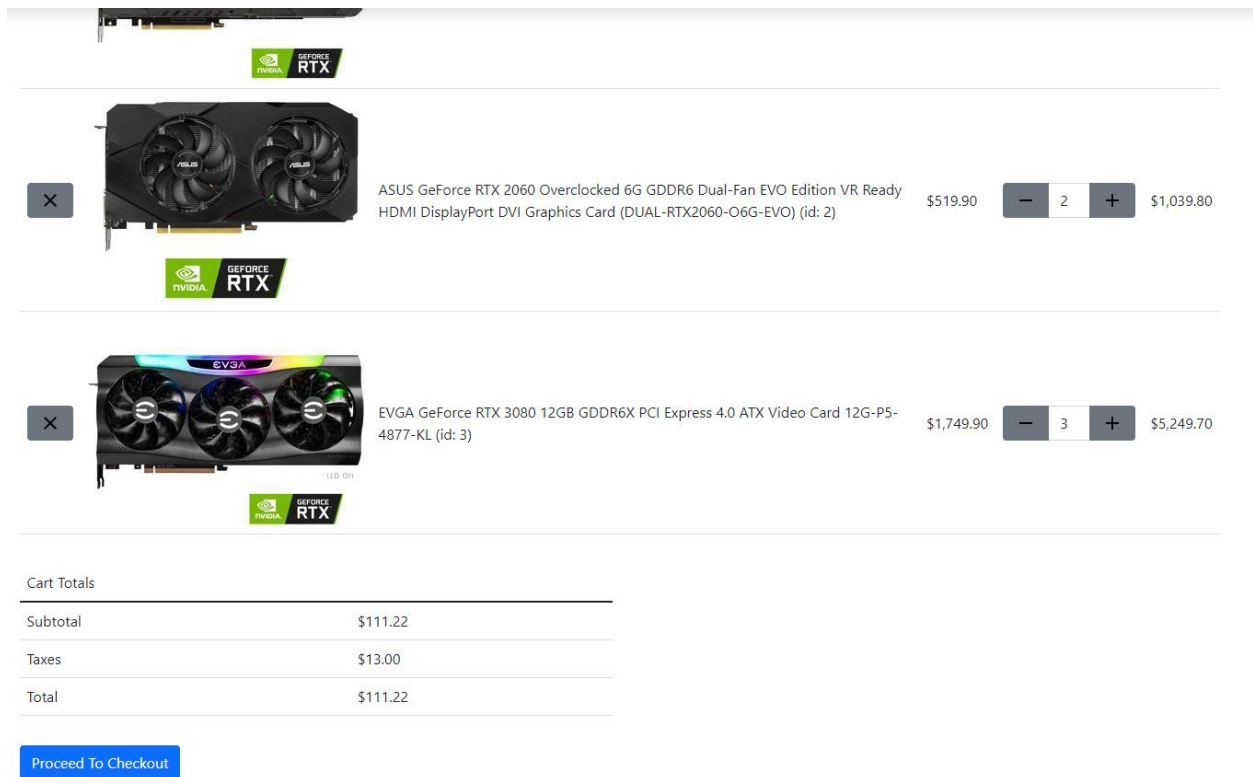


Cart

If you are signed in, you can find your cart page link in the footer and in the navbar under the “My Account” dropdown:



You can use the quantity widgets to edit how many of each item are in your cart. You can also delete items from your cart. Note that there is a quantity cap of 100 units per product, so you can not add more than this to your cart.



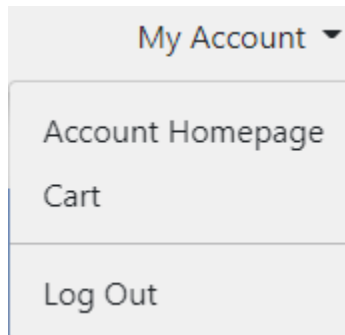
The screenshot shows a shopping cart page with two items. Each item has a delete button (X), a product image, a description, a unit price, a quantity widget (minus, plus, and a central number box), and a total price for that item.

Cart Totals	
Subtotal	\$111.22
Taxes	\$13.00
Total	\$111.22

[Proceed To Checkout](#)

Account Homepage

If you are signed in, you can find your account homepage link in the footer and in the navbar under the “My Account” dropdown:



On the account homepage you can edit your shipping and billing options. You can have up to 3 shipping and 3 billing options. Details for input constraints are found in the documentation dropdown:

User Account

Shipping Info

Manage Shipping Infos

Street Number	Street Name	City	Province	Postal Code	Actions
<input type="text" value="123"/>	<input type="text" value="Street St"/>	<input type="text" value="Toronto"/>	<input type="text" value="Ontario"/>	<input type="text" value="A1B 2C3"/>	✕ ✎ ✓

Add Shipping Info

Billing Info

Documentation

Gallery

To view our gallery, click on the Gallery link in the navbar or footer. The gallery shows community builds from our valued OldChicken customers!

Gallery

Custom PC Build #1



Parts List:

CPU - AMD Ryzen 5 3600
GPU - EVGA Geforce GTX 1070

Custom PC Build #2



Parts List:

CPU - AMD Ryzen Threadripper 3970X
GPU - AMD Radeon RX 6700 XT

Custom PC Build #3



Parts List:

CPU - Intel Core i7-7660U
GPU - EVGA Geforce RTX 2080 TI


Custom PC Build #4



Custom PC Build #5



Custom PC Build #6



About Us

To meet the creators of the OldChicken e-commerce website, click the About Us link in the navbar or footer.

F.A.Q.

If you have a question that you think could be answered already, check out the F.A.Q page by using the F.A.Q link in the footer:

FAQ

Contact Customer Service

Phone support: [605-475-6968](tel:605-475-6968)
Email: support@oldchicken.myweb.cs.uwindsor.ca

Shipping Fees

How much you got?
[Click here to learn more](#)

Products too Expensive

Suck it up. Chip shortage.

Return Policy

Not happening.
[Click here to learn more](#)

Order Status

Whats the rush? It will get there when it does.

Why is this company so rude?

ಠ_ಠ)

Shipping and Returns

For inquiries regarding shipping and returns, check out the shipping and returns page by using the shipping and returns link in the footer:

Shipping & Returns

Shipping Details

All of our orders are processed and prepared for shipping in 2-3 business days. Orders are not delivered on weekends or holidays, maybe spend some time with your family instead of waiting around for a package eh.

Shipping costs will be calculated and displayed at checkout. Here are our shipping estimates:

Standard Shipping (4-5 business days) - Free
Express Shipping (2-3 business days) - \$11.50
Overnight Shipping (1 business day) - \$18.50

For shipping outside of Canada (international shipping), additional fees may apply.

Feel free to [contact us](#) if you have any further questions.

Return Policy

Thank you for shopping with Old Chicken! Where mediocrity is our guarantee ;)

We offer a full money-back guarantee for all purchases made on our website as long as your reasoning isn't entirely stupid.

If you are not satisfied with the product that you have purchased from us, that will fall under the category of stupid reasons since all of our products are of top-notch quality.

Customers are granted a period of 14 days for which they will be eligible to request a refund for any of their orders but it will probably be denied anyways so why even bother?

Feel free to [contact us](#) if you have any further questions.

Contact Us

You can find our contact information by clicking the contact us link in the footer:

Contact Us

Contact Customer Service

Phone support: [605-475-6968](tel:605-475-6968)

Email: support@oldchicken.myweb.cs.uwindsor.ca

Climate Action

Here at OldChicken, minimizing our environmental impact is paramount. You can check out our Climate Action information using the corresponding link in the footer.

Changing the Website Theme

Do you love dark mode websites? OldChicken has a dark theme, which you can toggle by using the button in the bottom left of the footer!

ABOUT US

[Joshua Gehl](#)
[Brady Malott](#)
[Jarrett Jackson](#)
[Jonathan Fehr](#)
[Shady Gerges](#)

CUSTOMER SUPPORT

[F.A.Q.](#)
[Shipping & Returns](#)
[Contact Us](#)
[Climate Action](#)

SALES

[Products](#)
[Gallery](#)

MY ACCOUNT

[My Account](#)
[Cart](#)
[Log Out](#)



Completing an Order

Completing an order consists of the following steps:

1. Find the product you want
2. Select the quantity you want
3. Add the product to your cart
4. View your cart
5. Click Proceed to Checkout

Here is a visual demonstration:

1. Find the product you want:

GIGABYTE AORUS GeForce RTX 3070 MASTER
8GB GDDR6 PCI Express 4.0 ATX Video Card GV-N3070AORUS M-8GD (rev. 2.0) (LHR)

👍👍👍👍👍 57

- Core Clock: 1845 MHz
- Max Resolution: 7680 x 4320
- DisplayPort: 3 x DisplayPort 1.4a
- HDMI: 2 x HDMI 2.1
- 1 x HDMI 2.0 (The middle HDMI output supports up to HDMI 2.0)
- Model #: GV-N3070AORUS M-8GR2
- Item #: N82E16814932466
- Return Policy: Standard Return Policy

\$1099.90

−

0

+

2. Select the quantity you want:

−

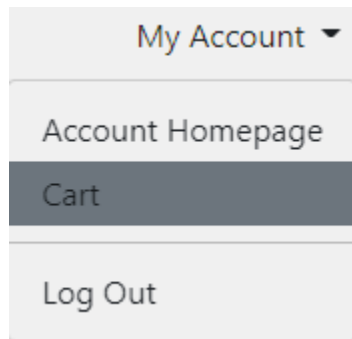
2



+

3. Add the product to your cart:



4. View your cart:



Product	Price	Quantity	Subtotal
<div></div> <div></div>	\$1,099.90	<div><div>-</div><div>2</div><div>+</div></div>	\$2,199.80

5. Click Proceed to Checkout

Proceed To Checkout