

Bootcamp Engenharia de Dados

Projeto Power BI 02

Relatório de vendas

Selecione a data:

01/09/2013



01/12/2014



9,21 Mi

Total de descontos

1,13 Mi

Unidades vendidas

118,73 Mi

Total de vendas

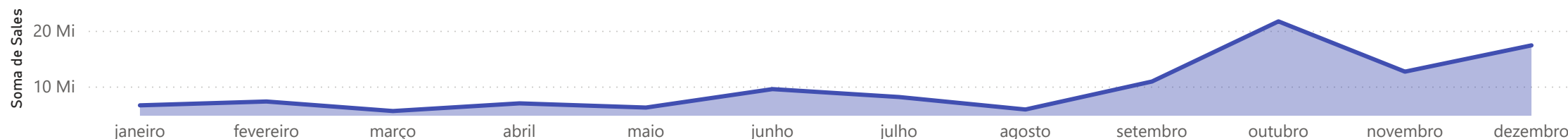
127,93 Mi

Total de vendas brutas

101,83 Mi

Soma de COGS

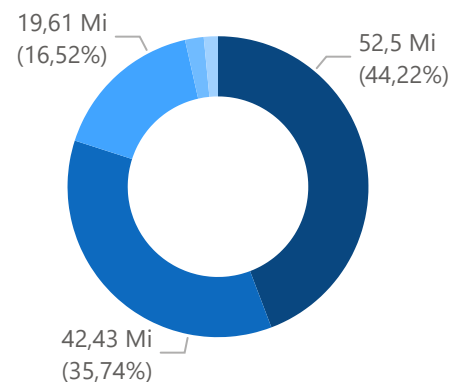
Soma de Sales por Mês



Total de vendas por Segmento Donut

Pie

Bar



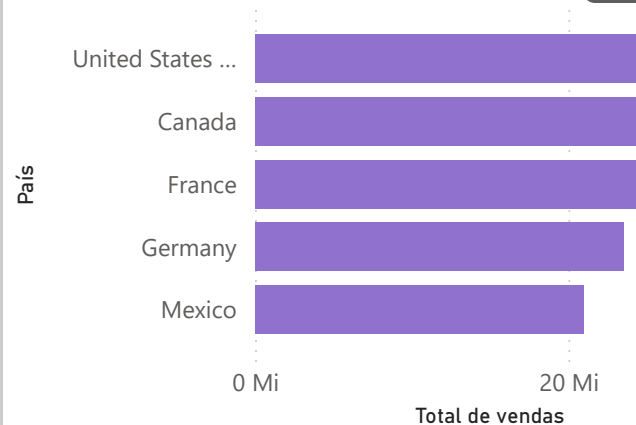
Segmento

- Government
- Small Business
- Enterprise
- Midmarket
- Channel Part...

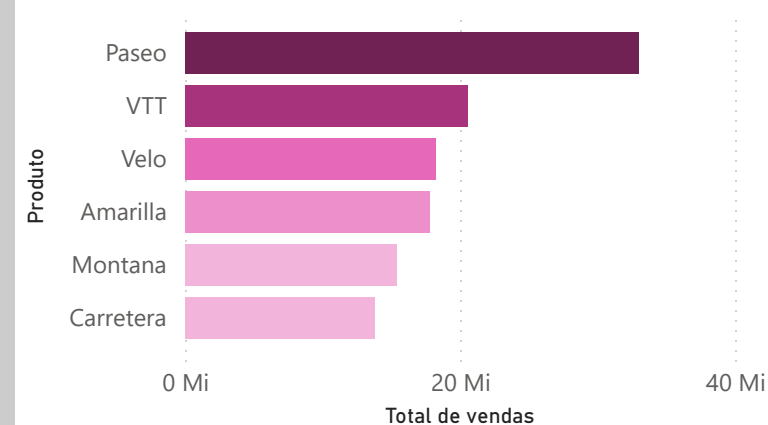
Total de vendas por País Barra

Map

Bar



Total de vendas por Produto





Bootcamp Engenharia de Dados

Projeto Power BI 02

Relatório de lucro detalhado

2013

2014

Ano

2013

Country

Soma de Profit
16.893.702,26

2013

3.878.464,51

2014

13.015.237,75

Canada
803.671,78

France
811.332,17

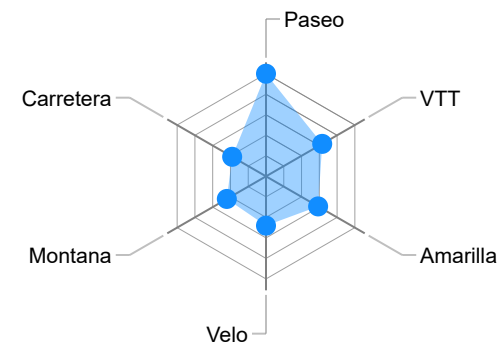
Germany
1.118.219,47

Mexico
592.670,26

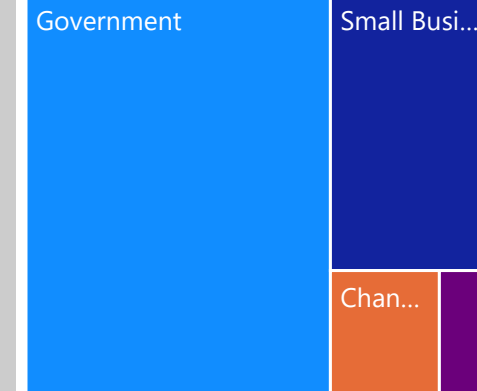
United States of Ameri...
552.570,83

Soma de Profit por Product

Axis ● Soma de Profit



Soma de Profit por Segment



Soma de Profit por Trimestre

● Aumentar ● Diminuir ● Total

