



**LEEDS
BECKETT
UNIVERSITY**

School of Computing, Creative Technology, and Engineering

Module: Advance Web engineering

Level 6: Term 1

Assignment Title: Component - 2

Student Name: Jiya Yadav

Student ID: LEEDSBECKETT\c7298000

Table of Contents

Login Credentials	4
Customer: jack@gmail.com password: jiya@123.....	4
Admin: jiyayadav102@gmail.com password:12345@jiya.....	4
Super Admin : gcgintl.00@gmail.com password: gcg@12345	4
YouTube video link:.....	4
GitHub link (local):.....	4
GitHub link (Leeds Beckett):.....	4
Home page.....	5
About Us Page	6
Product and Pricing page	6
In the product pricing page users can sort product by price and also my categories...	6
Contact Us Page	7
Testimonials page	8
Login page	9
Fields should be empty and Gmail must have @ and login after the right credentials:	9
Register Page	10
For register Gmail must be unique and password should match and there must be 8 characters.....	10
Product Details page	11
This is the product details page is only accessed if the user is logged in.	11
Payment gateway	12
Payment will be done by PayPal.....	12
Forget Password	12
Manage Products	14
This page accessed by the Admins and Super Admins.....	14
Profile Edit page.....	15
Product edit page	16
Admin and super admins can update the details of the products.	16
Product deletes	16
Admin and super admins can delete the details of the products.....	16
Product creates	17
Admin and super admins can create the products.....	17
Manage Users	17

Only super admins can manage the user.	17
User update	18
User delete	18
Error page	19
Codes.....	20
Git hub:.....	22
Local:	22
Leeds Beckett:.....	23

Login Credentials

Customer: jack@gmail.com password: jiya@123

Admin: jiyayadav102@gmail.com password:12345@jiya

Super Admin : gcgintl.00@gmail.com password: gcg@12345

ECOCRAFT is an e-commerce website which has eco-friendly products. There are three users in my project as:

Customers: Can access products details page and can buy products only after login

Admin: Can access product manage page

Super Admin: Can access product manage page as well as the users manage page

YouTube video link:

<https://www.youtube.com/watch?v=045bLMzVAmS>

GitHub link (local):

<https://github.com/tbc-bsc-l6/component-2-JIYA-TBC>

No of commits: 29

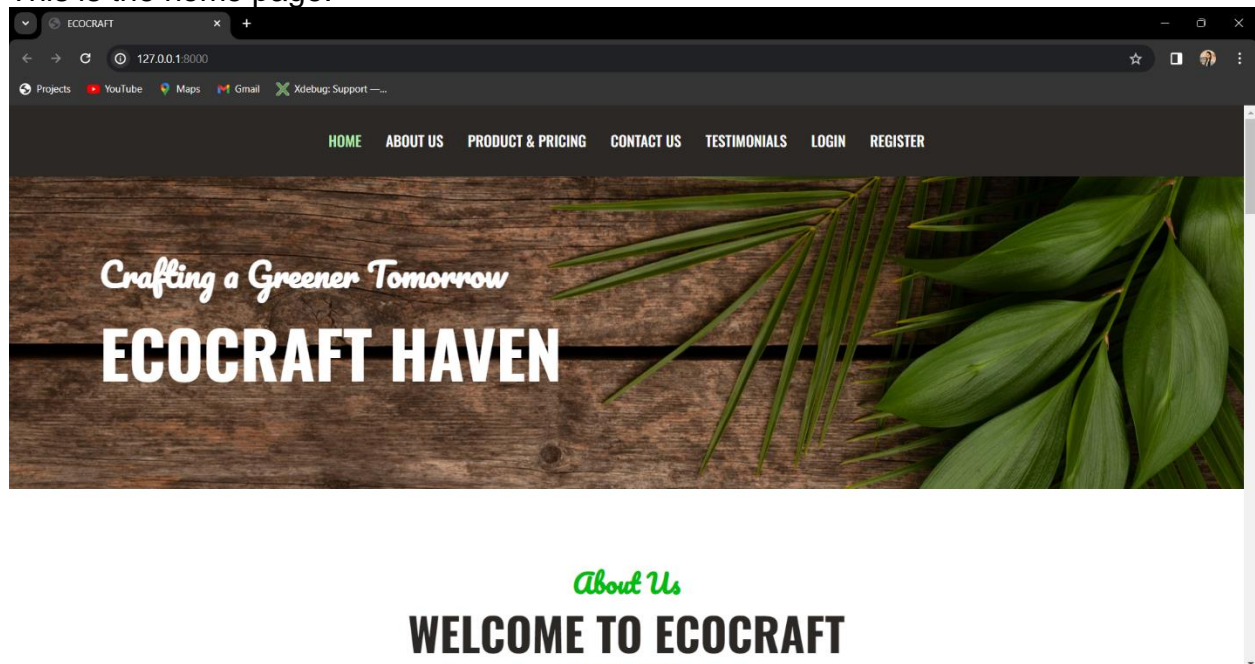
GitHub link (Leeds Beckett):

<https://github.com/comp-bkt/component-2-JIYA-TBC>


No of commits: 29

Home page

This is the home page:



This is the footer:

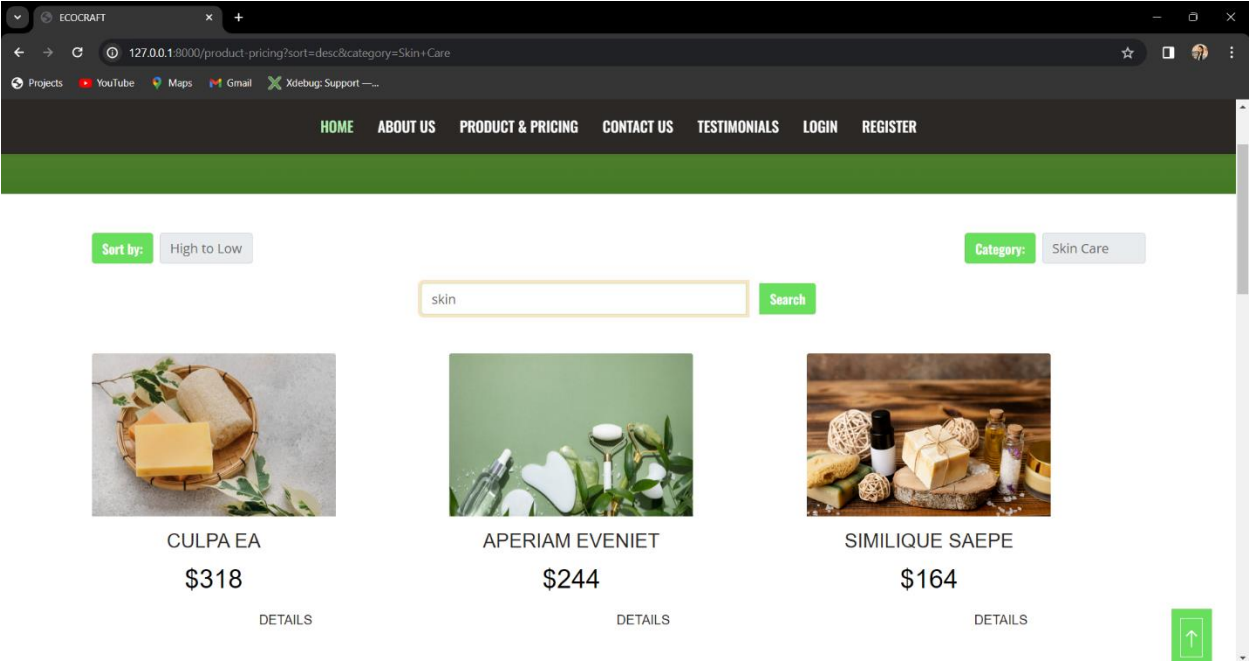
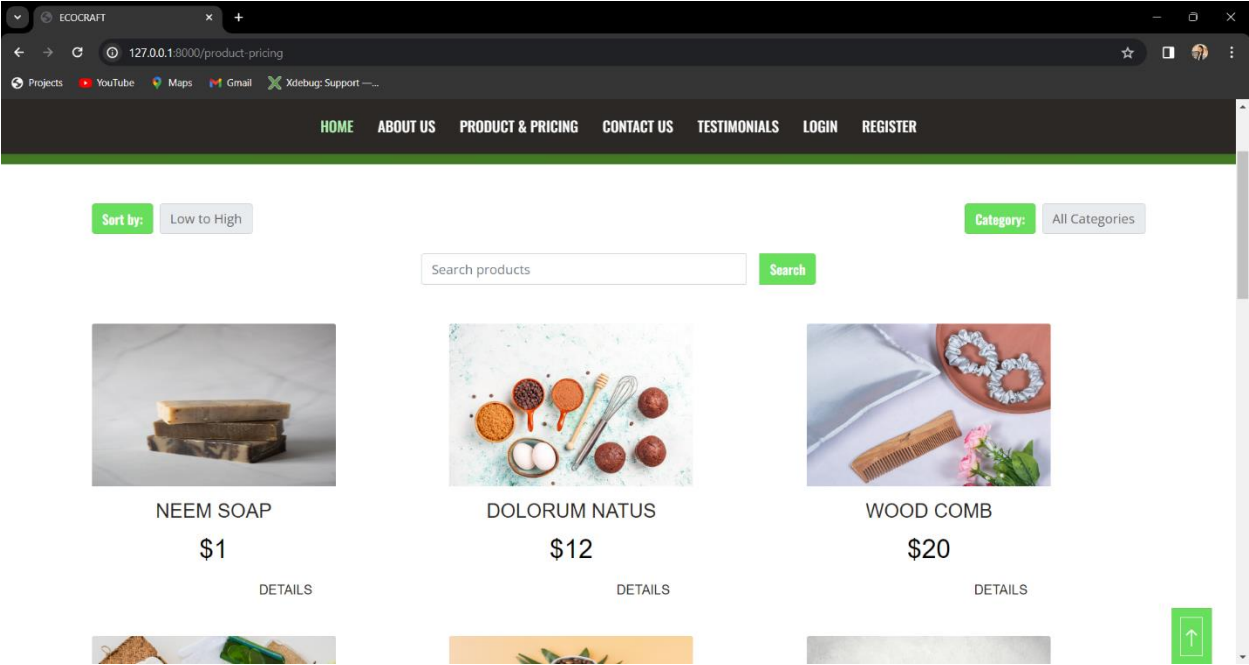


About Us Page

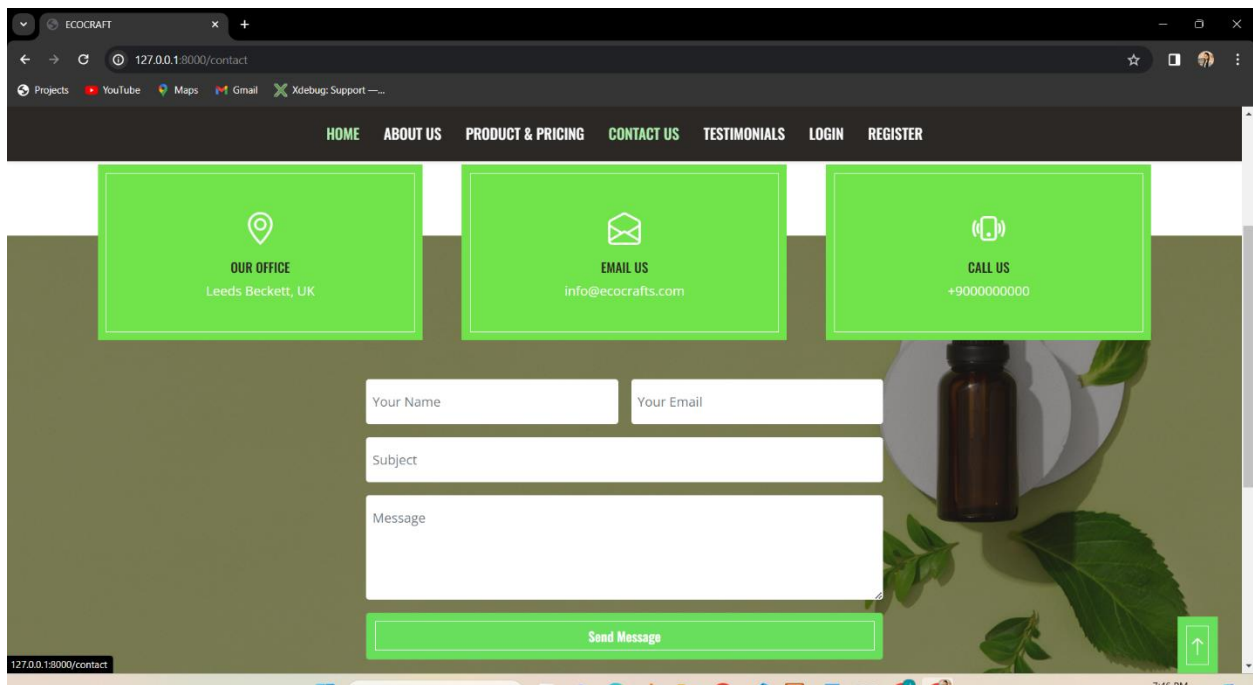


Product and Pricing page

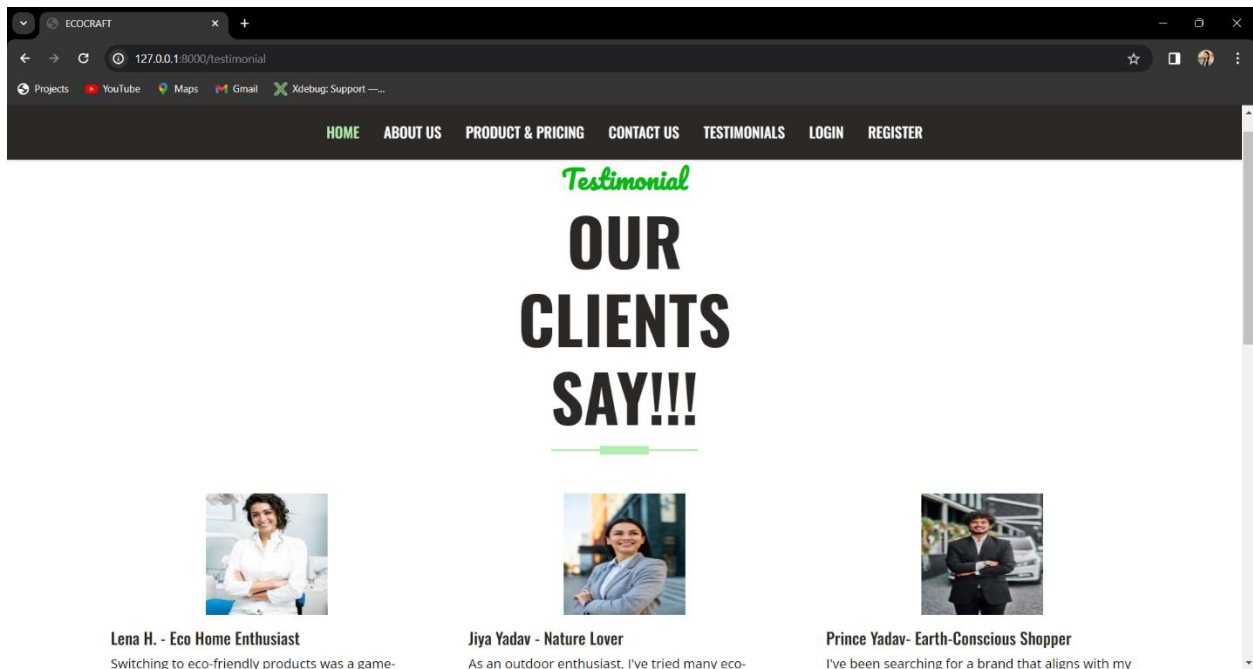
In the product pricing page users can sort product by price and also my categories. Similarly, they can search products.



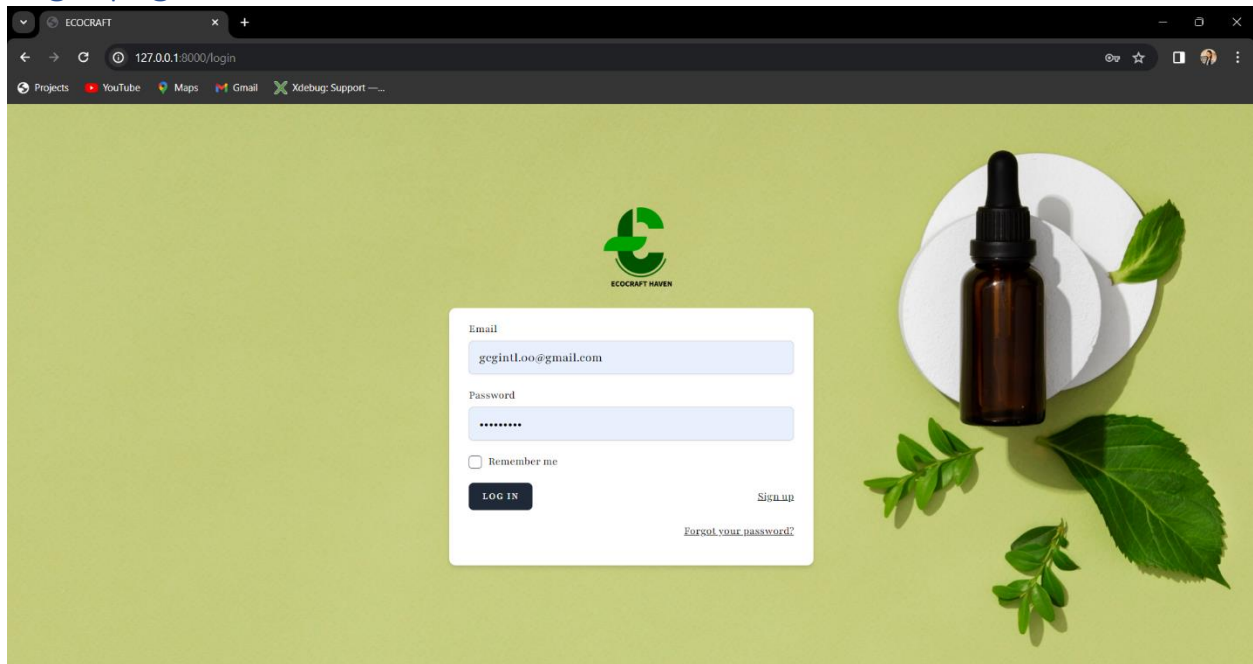
Contact Us Page



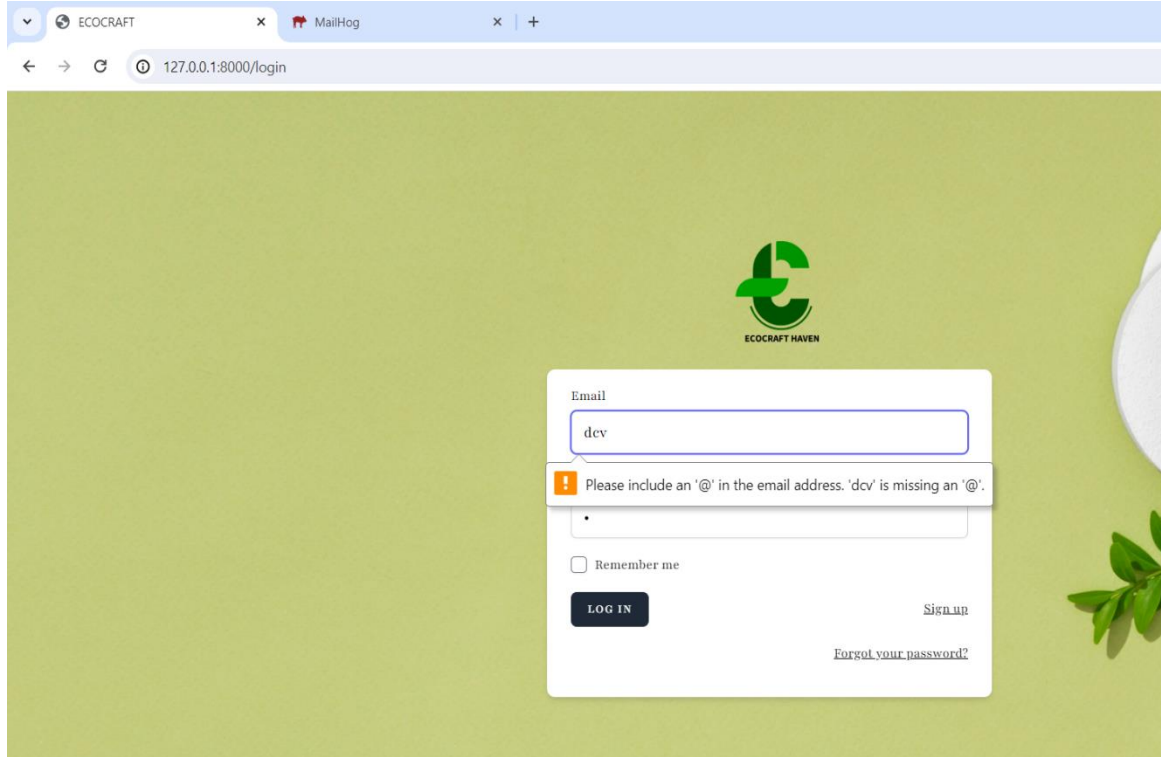
Testimonials page

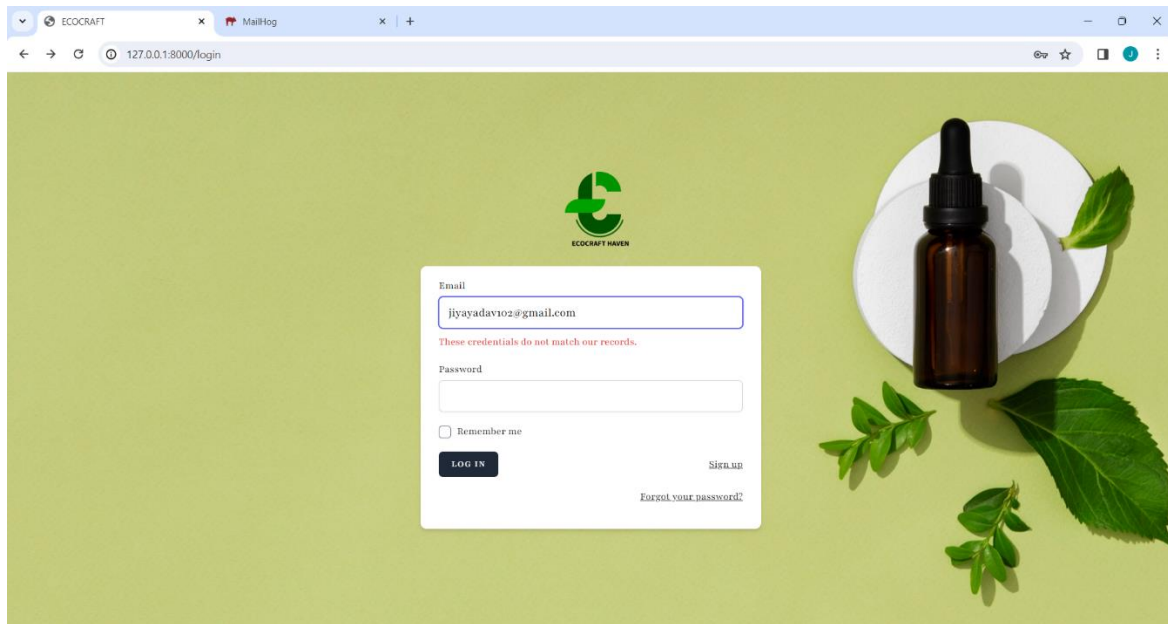


Login page



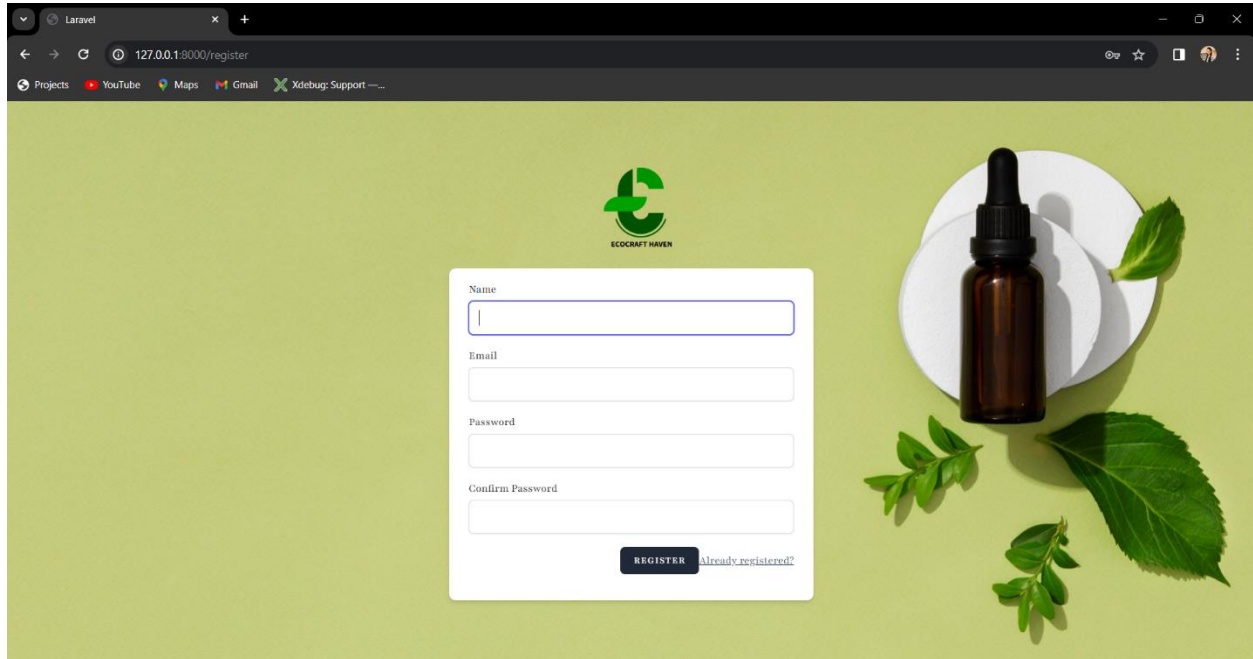
Fields should be empty and Gmail must have @ and login after the right credentials:







Register Page

For register Gmail must be unique and password should match and there must be 8 characters



Laravel x MailHog x +

127.0.0.1:8000/register



Name

Email

The email has already been taken.

Password

The password field confirmation does not match.
The password field must be at least 8 characters.

Confirm Password

[Already registered?](#)

Product Details page

This is the product details page is only accessed if the user is logged in.

Neem soap - Product Details x +


127.0.0.1:8000/product-details/6

Projects YouTube Maps Gmail Xdebug: Support

HOME ABOUT US PRODUCT & PRICING CONTACT US

My Account (prince yadav) User Profile

LOGOUT



NEEM SOAP

Price: \$1

Description: Neem soap is renowned for its natural antibacterial and antifungal properties, promoting clear and healthy skin while soothing irritation and combating acne, making it an excellent choice for skincare.

[BUY NOW](#)

Average Rating: ★★★★★

Rating: ★★★★★

Comment: This is a sample review comment.

Payment gateway

Payment will be done by PayPal.

The image shows two screenshots related to a PayPal payment. The top screenshot is a browser view of a PayPal checkout page. The browser tab is 'PayPal Checkout' and the address bar shows a sandbox URL. The page displays a shipping address 'Ship to John Doe' with a 'Change' link. Below this, the 'Pay with' section shows four options: 'PayPal balance' (selected), 'CREDIT UNION 1', 'Visa', and 'PayPal Credit'. A 'Continue to Review Order' button is at the bottom. The bottom screenshot is a 'Payment Bill' confirmation page. It has a dark header with navigation links (HOME, ABOUT US, PRODUCT & PRICING, CONTACT US, TESTIMONIALS) and a user account menu. The main content area is white and contains the text: 'Thank You for Your Payment!', 'Payment Bill', 'Payment ID: PAYID-MWT56I6KJ13150JU224950L', 'Payer ID: TPCCWMH9XLR4N', 'Payer Email: sb-xxsfk25717737@personal.example.com', 'Amount: 1.00 USD', and 'Status: approved'.

PayPal Checkout

sandbox.paypal.com/checkoutweb/experience?flow=1-P&ulReturn=true&token=EC-5A872034CP297491H&ssrt=1705500450014&rcache=1&cookieBannerVariant=hidden&country.x=US&locale.x=...

JD

Ship to John Doe
1 Main St, San Jose, CA 95131

Change

Pay with

Split ☐

☒ PayPal balance \$1.00
☐ Make this my preferred way to pay

☐ CREDIT UNION 1
Checking ****8918

☐ Visa
Credit ****6090

☐ PayPal Credit
Apply for PayPal Credit Pay over time for your purchase of \$1.00 with PayPal Credit. Subject to credit approval. [See terms](#)

+ Add debit or credit card

Continue to Review Order

Payment method rights

ECOCRAFT

127.0.0.1:8000/success?paymentId=PAYID-MWT56I6KJ13150JU224950L&token=EC-5A872034CP297491H&PayerID=TPCCWMH9XLR4N

HOME ABOUT US PRODUCT & PRICING CONTACT US TESTIMONIALS

My Account (prince yadav) User Profile

LOGOUT

Thank You for Your Payment!

Payment Bill

Payment ID: PAYID-MWT56I6KJ13150JU224950L

Payer ID: TPCCWMH9XLR4N

Payer Email: sb-xxsfk25717737@personal.example.com

Amount: 1.00 USD

Status: approved

Forget Password



Forgot your password? No problem. Just let us know your email address and we will email you a password reset link that will allow you to choose a new one.

We have emailed your password reset link.

Email

EMAIL PASSWORD RESET LINK

127.0.0.1:8025

★ ⌵ 📧 🔔

MailHog

🔍 Search

🔔 GitHub

🟢 Connected

Inbox (1)

🗑️ Delete all messages

🔙 🗑️ 👤 📧

From: ECOCRAFT <gogintl.00@gmail.com>

Subject: **Reset Password Notification**

To: jiyayadav102@gmail.com

Show headers

HTML Plain text Source MIME

you are receiving this email because we received a password reset request for your account.

[Reset Password](#)

This password reset link will expire in 60 minutes.

If you did not request a password reset, no further action is required.

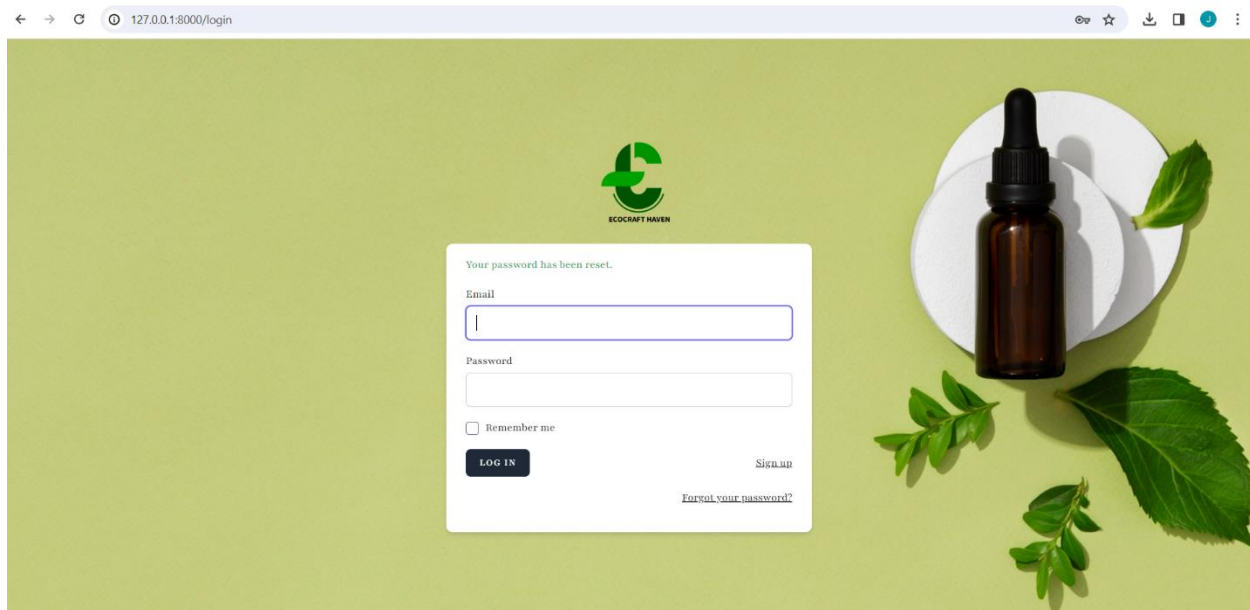
Regards,
Laravel

If you're having trouble clicking the "Reset Password" button, copy and paste the URL below into your web browser: <http://127.0.0.1:8000/reset-password/eeccd272a86b847b74ba26194e0ce967651b6905367c809111bd466d464107af?email=jiyayadav102%40gmail.com>

Jim

Jim is a chaos monkey.
Find out more at GitHub.

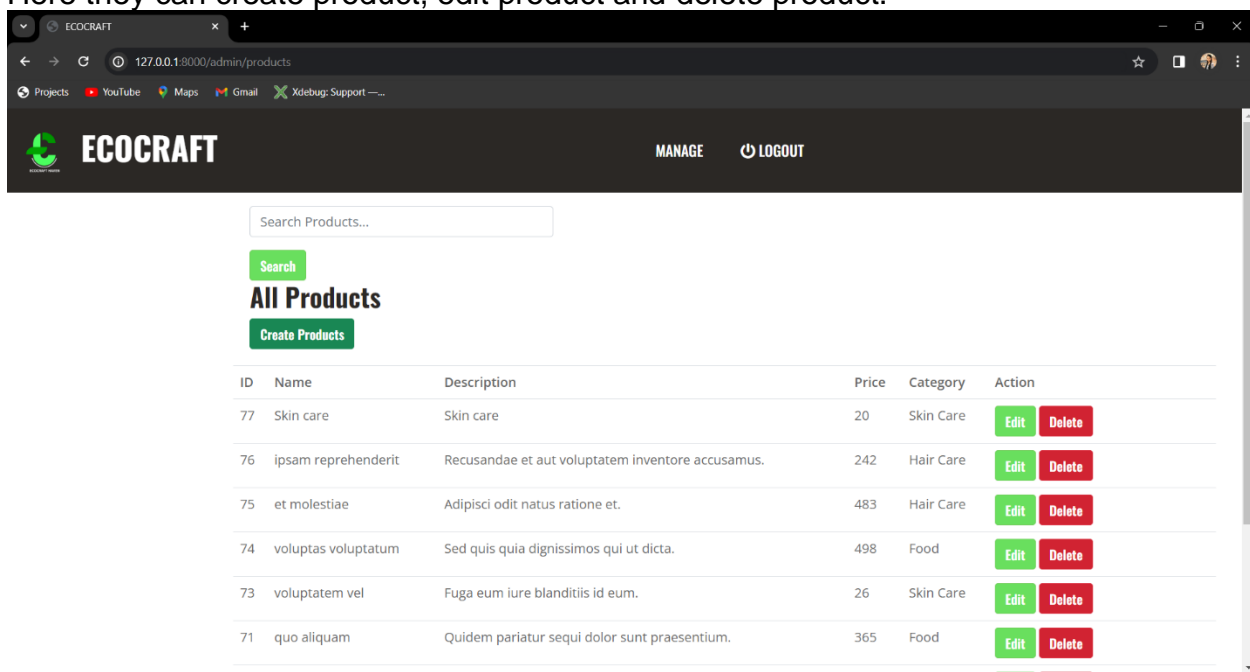
🔗 Enable Jim



Manage Products

This page accessed by the Admins and Super Admins.

Here they can create product, edit product and delete product.



<div> <div>ECOCRAFT</div> <div>MANAGE</div> <div>LOGOUT</div> </div>			
77	Skin care	Skin care	20 Skin Care <a>Edit <a>Delete
76	ipsam reprehenderit	Recusandae et aut voluptatem inventore accusamus.	242 Hair Care <a>Edit <a>Delete
75	et molestiae	Adipisci odit natus ratione et.	483 Hair Care <a>Edit <a>Delete
74	voluptas voluptatum	Sed quis quia dignissimos qui ut dicta.	498 Food <a>Edit <a>Delete
73	voluptatem vel	Fuga eum iure blanditiis id eum.	26 Skin Care <a>Edit <a>Delete
71	quo aliquam	Quidem pariatur sequi dolor sunt praesentium.	365 Food <a>Edit <a>Delete
70	voluptatibus est	Et placeat aspernatur est officia non laborum.	448 Hair Care <a>Edit <a>Delete
69	non veniam	Asperiores autem quisquam maxime tempore.	122 Hair Care <a>Edit <a>Delete
67	maiores fugiat	Qui architecto ullam et magnam voluptatem sit.	484 Hair Care <a>Edit <a>Delete
<div> <div>1</div> <div>2</div> <div>3</div> <div>4</div> <div>5</div> </div>			

Profile Edit page

Here user can update their profile.

<div> <div>ECOCRAFT</div> <div>HOME</div> <div>ABOUT US</div> <div>PRODUCT & PRICING</div> <div>CONTACT US</div> <div>TESTIMONIALS</div> <div>LOGOUT</div> </div>	<div>My Account (Prince yadav)</div> <div>User Profile</div>
<div>Prince yadav's Profile</div> <div> <div>Your Profile has been Updated Successfully</div> </div> <div> <div>Name:</div> <div>Prince yadav</div> </div> <div> <div>Email:</div> <div>gcgintl.00@gmail.com</div> </div> <div>Update Profile</div>	

ECOCRAFT

GET IN TOUCH

@ Thanaballi Kathmandu

QUICK LINKS

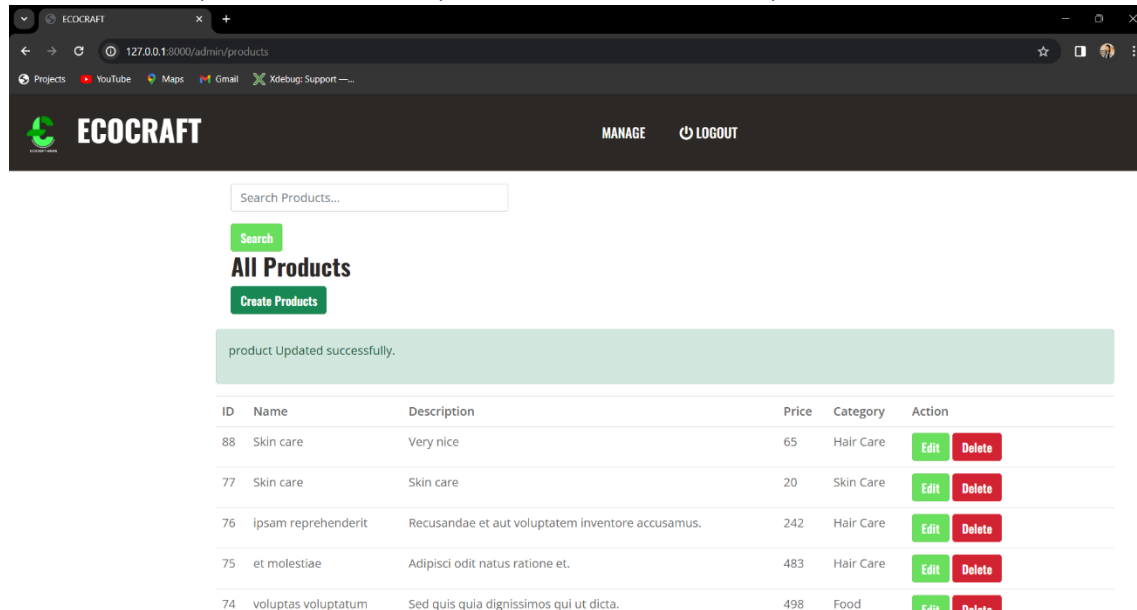
→ Home

NEWSLETTER

★ Stay Green and Informed with

Product edit page

Admin and super admins can update the details of the products.



Search Products...

Search

All Products

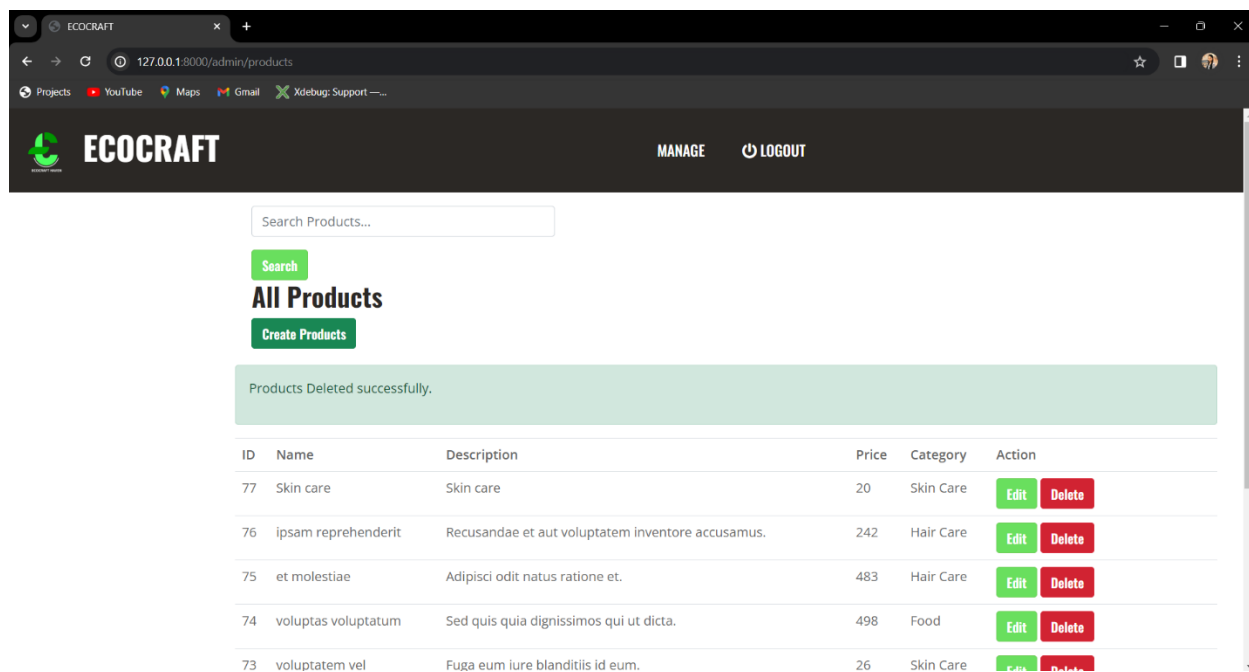
Create Products

product Updated successfully.

ID	Name	Description	Price	Category	Action
88	Skin care	Very nice	65	Hair Care	Edit Delete
77	Skin care	Skin care	20	Skin Care	Edit Delete
76	ipsam reprehenderit	Recusandae et aut voluptatem inventore accusamus.	242	Hair Care	Edit Delete
75	et molestiae	Adipisci odit natus ratione et.	483	Hair Care	Edit Delete
74	voluptas voluptatum	Sed quis quia dignissimos qui ut dicta.	498	Food	Edit Delete

Product deletes

Admin and super admins can delete the details of the products.



Search Products...

Search

All Products

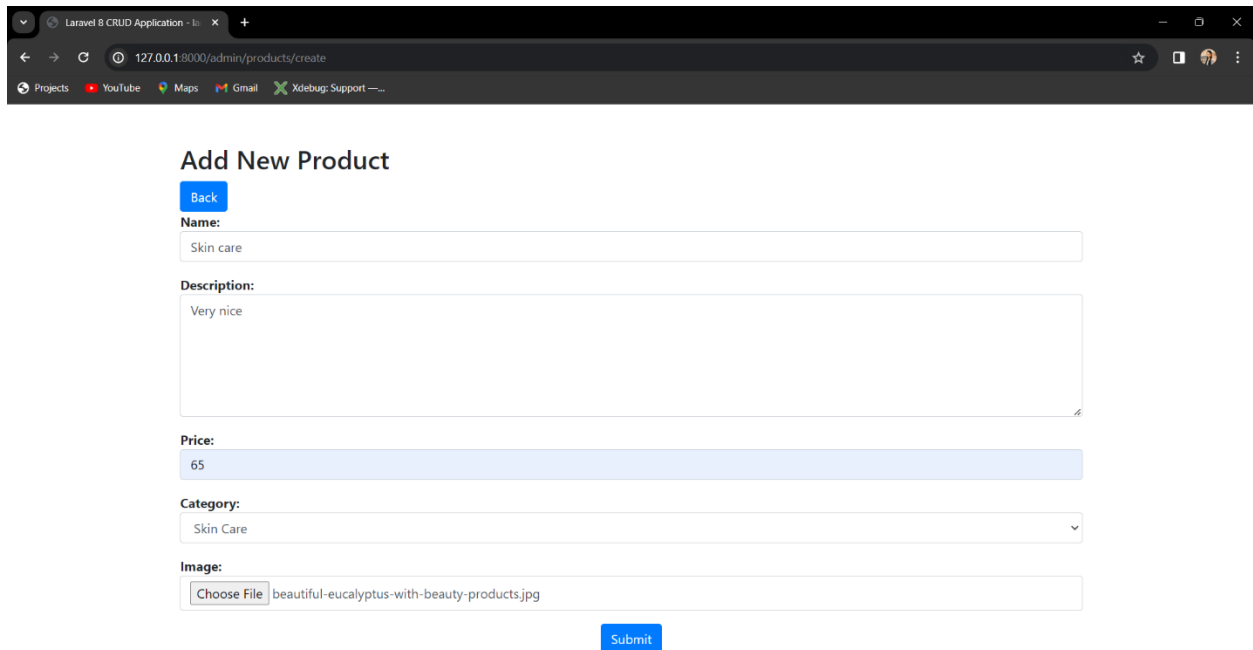
Create Products

Products Deleted successfully.

ID	Name	Description	Price	Category	Action
77	Skin care	Skin care	20	Skin Care	Edit Delete
76	ipsam reprehenderit	Recusandae et aut voluptatem inventore accusamus.	242	Hair Care	Edit Delete
75	et molestiae	Adipisci odit natus ratione et.	483	Hair Care	Edit Delete
74	voluptas voluptatum	Sed quis quia dignissimos qui ut dicta.	498	Food	Edit Delete
73	voluptatem vel	Fuga eum iure blanditiis id eum.	26	Skin Care	Edit Delete

Product creates

Admin and super admins can create the products.

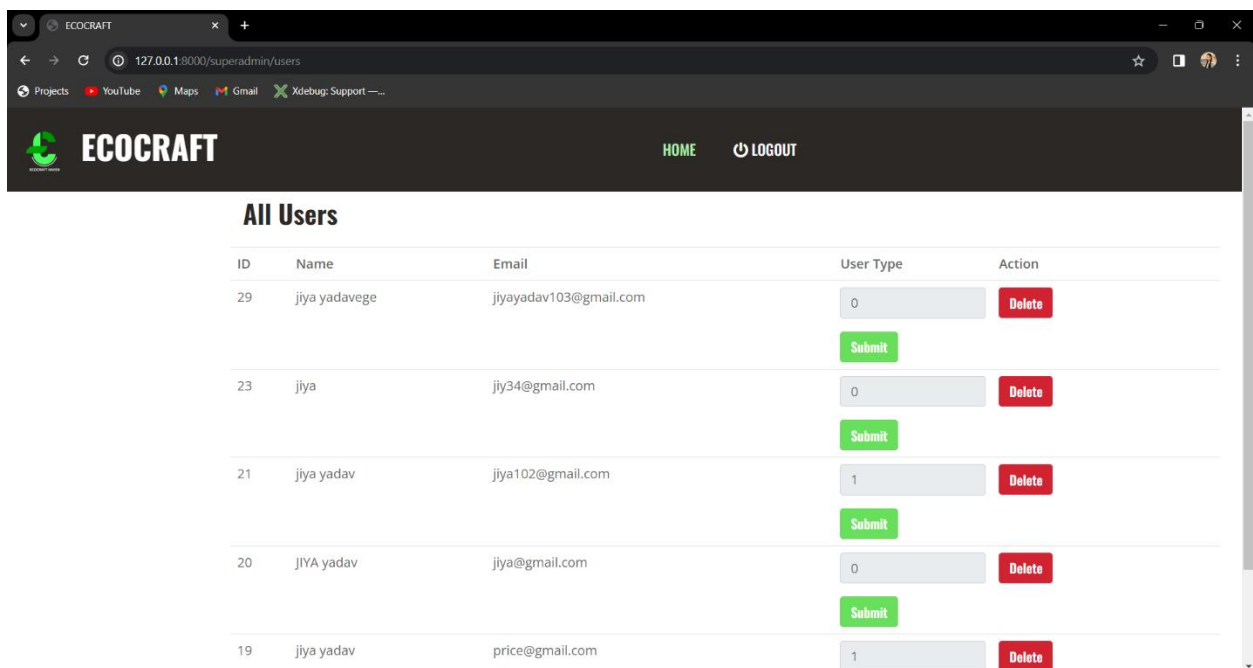


The screenshot shows a web browser window with the URL `127.0.0.1:8000/admin/products/create`. The page title is "Add New Product". It features a "Back" button and several input fields: "Name" (containing "Skin care"), "Description" (containing "Very nice"), "Price" (containing "65"), "Category" (a dropdown menu with "Skin Care" selected), and "Image" (a file upload field with the text "Choose File" and the filename "beautiful-eucalyptus-with-beauty-products.jpg"). A "Submit" button is located at the bottom right of the form.

Manage Users

Only super admins can manage the user.

They can change the user role and can also delete the users.



The screenshot shows a web browser window with the URL `127.0.0.1:8000/superadmin/users`. The page has a dark header with the "ECOCRAFT" logo, a "HOME" link, and a "LOGOUT" button. The main content area is titled "All Users" and contains a table with the following data:

ID	Name	Email	User Type	Action
29	jiya yadavege	jiyayadav103@gmail.com	0	Delete
			Submit	
23	jiya	jiy34@gmail.com	0	Delete
			Submit	
21	jiya yadav	jiya102@gmail.com	1	Delete
			Submit	
20	JiYA yadav	jiya@gmail.com	0	Delete
			Submit	
19	jiya yadav	price@gmail.com	1	Delete

User update

ECOCRAFT

HOMELOGOUT

All Users

User Deleted successfully.

ID	Name	Email	User Type	Action
23	jiya	jiy34@gmail.com	<input type="text" value="0"/>	<div>Delete</div> <div>Submit</div>
21	jiya yadav	jiya102@gmail.com	<input type="text" value="1"/>	<div>Delete</div> <div>Submit</div>
20	Jiya yadav	jiya@gmail.com	<input type="text" value="0"/>	<div>Delete</div> <div>Submit</div>
19	jiya yadav	price@gmail.com	<input type="text" value="1"/>	<div>Delete</div> <div>Submit</div>

User delete

ECOCRAFT

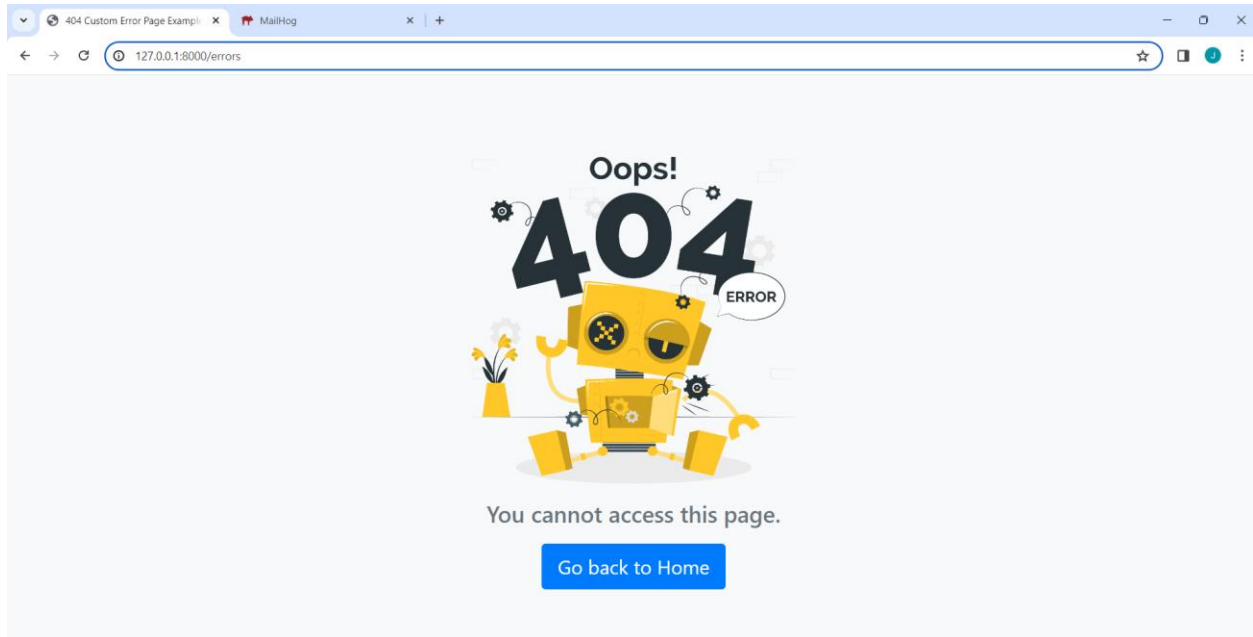
HOMELOGOUT

All Users

User updated successfully.

ID	Name	Email	User Type	Action
29	jiya yadavege	jiyayadav103@gmail.com	<input type="text" value="1"/>	<div>Delete</div> <div>Submit</div>
23	jiya	jiy34@gmail.com	<input type="text" value="0"/>	<div>Delete</div> <div>Submit</div>
21	jiya yadav	jiya102@gmail.com	<input type="text" value="1"/>	<div>Delete</div> <div>Submit</div>
20	Jiya yadav	jiya@gmail.com	<input type="text" value="0"/>	<div>Delete</div> <div>Submit</div>

Error page



Codes

The image displays two screenshots of a code editor, likely Visual Studio Code, showing the development of a web application. The top screenshot shows the `index.blade.php` file, which contains HTML code for a navigation bar and a toggle button. The bottom screenshot shows the `web.php` file, which contains Laravel route definitions.

Top Screenshot: `index.blade.php`

```
37 </h1>
38 </a>
39
40
41 <!-- Toggle button for smaller screens -->
42 <button class="navbar-toggler" type="button" data-bs-toggle="collapse" data-bs-target="#navbarCollapse"
43       aria-controls="navbarCollapse" aria-expanded="false" aria-label="Toggle navigation">
44   <span class="navbar-toggler-icon"></span>
45 </button>
46
47 <div class="collapse navbar-collapse" id="navbarCollapse">
48   <div class="navbar-nav ms-auto mx-lg-auto py-0 d-md-flex">
49     <!-- <a href="/" class="nav-item nav-link active">Home</a> -->
50     <a href="{{route('superadmin.users')}}" class="nav-item nav-link">Manage Users</a>
51     <!-- Add space between Manage and Logout -->
52     <div class="mx-2"></div>
53     <a class="nav-link" href="{{route('logout')}}">
54       onclick="event.preventDefault(); document.getElementById('logout-form').submit();"
55     </a>
56     <i class="fa fa-power-off"></i> Logout
57   </div>
58   <form id="logout-form" action="{{route('logout')}}" method="POST" class="d-none">
59     @csrf
60   </form>
61 </div>
62
```

Bottom Screenshot: `web.php`

```
34 Route::get('/about', [AboutController::class, 'index'])->name('home.about');
35 Route::get('/product-pricing', [ProductpriceController::class, 'index'])->name('home.product-pricing');
36 Route::get('/contact', [ContactController::class, 'index'])->name('home.contact');
37 Route::get('/testimonial', [TestimonialController::class, 'index'])->name('home.testimonial');
38
39 Route::prefix('admin')->middleware(['auth', 'verified', 'adm'])->group(function () {
40   Route::resource('/products', ProductController::class);
41   Route::get('/productsearch', [ProductController::class, 'search']);
42 });
43
44
45 Route::get('/front/search', [ProductpriceController::class, 'search'])->name('front.search');
46 Route::prefix('superadmin')->middleware(['auth', 'verified', 'superadm'])->group(function () {
47   Route::get('/users', [ManageUsersController::class, 'index'])->name('superadmin.users');
48   Route::delete('/destroy/{id}', [ManageUsersController::class, 'destroy'])->name('users.destroy');
49   Route::put('/update/{id}', [ManageUsersController::class, 'update'])->name('users.update');
50 });
51
52 Route::get('/product-details/{id}', [ProductpriceController::class, 'show'])
53   ->name('product.details')
54   ->middleware('auth');
55
56 Route::get('/user-profile', [UProfileController::class, 'index'])->name('user.profile');
57 Route::post('/user-profile', [UProfileController::class, 'profileUpdate'])->name('user.profile.update');
58
```

Component-2-C7298000

EXPLORER

- COMPONENT-2-C7298000
 - Product.php
 - User.php
 - Providers
 - AppServiceProvider.php
 - AuthServiceProvider.php
 - BroadcastServiceProvider.php
 - EventServiceProvider.php
 - RouteServiceProvider.php
 - View\Components
 - bootstrap
 - config
 - database
 - factories
 - ProductFactory.php
 - UserFactory.php
 - migrations
 - seeders
 - .gitignore
 - lang
 - node_modules
 - public
 - resources
 - routes
 - storage

ProductController.php

ProductFactory.php

```
11 /**
12  * Define the model's default state.
13  *
14  * @return array<string, mixed>
15  */
16 0 references | 0 overrides
17 public function definition()
18 {
19     $product_name = $this->faker->unique()->words($nb=2, $asText=true);
20     $categories = ['Skin care', 'Arts', 'Hair Care'];
21
22     return [
23         'name' => $product_name,
24         'description' => $this->faker->text(50),
25         'price' => $this->faker->numberBetween(10, 500),
26         'image' => 'product-' . $this->faker->numberBetween(1, 10) . '.jpg',
27         'category' => $this->faker->randomElement($categories),
28     ];
29 }
30
```

PROBLEMS OUTPUT TERMINAL

Component-2-C7298000

EXPLORER

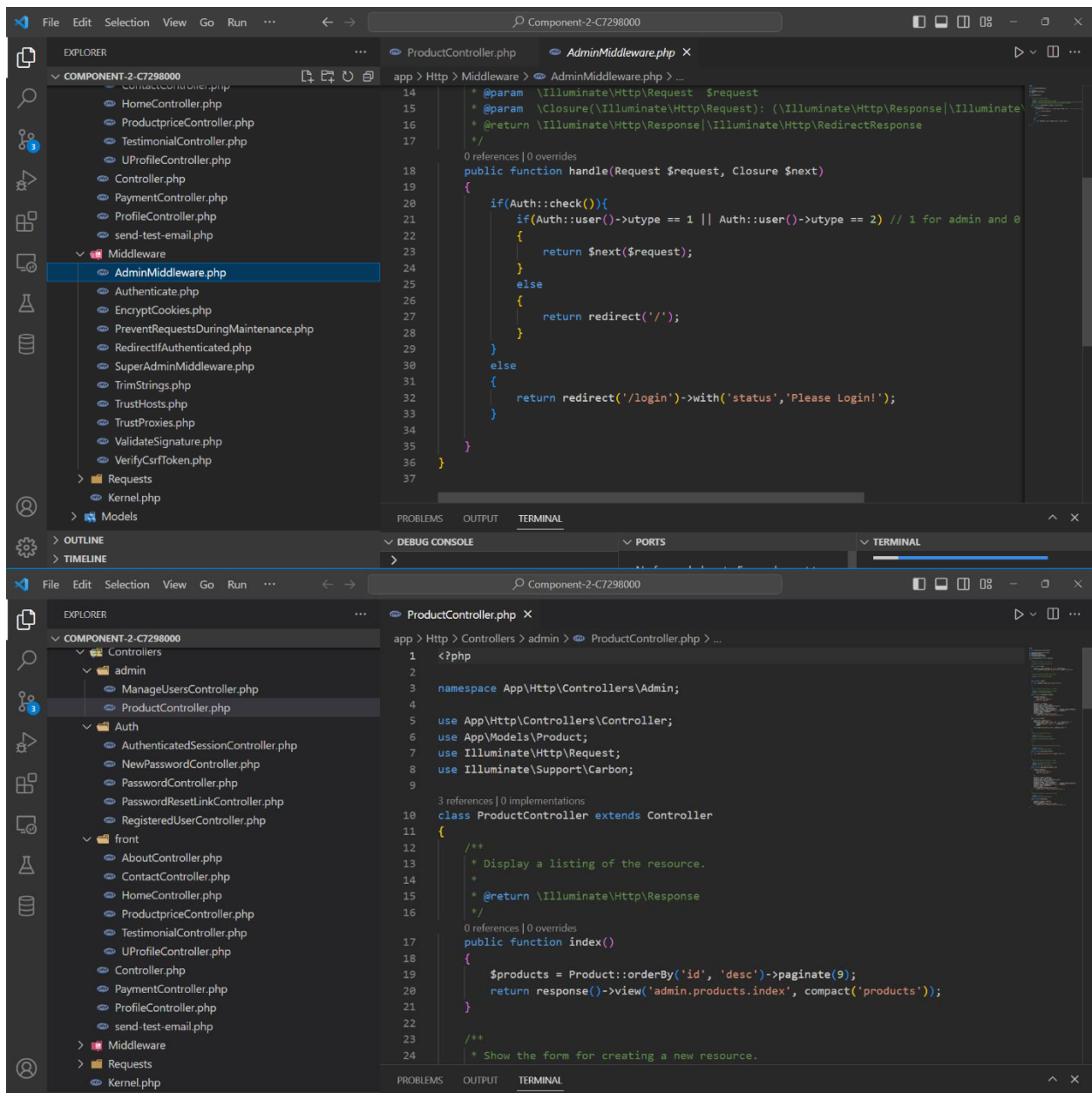
- COMPONENT-2-C7298000
 - SuperAdminMiddleware.php
 - TrimStrings.php
 - TrustHosts.php
 - TrustProxies.php
 - ValidateSignature.php
 - VerifyCsrfToken.php
 - Requests
 - Kernel.php
 - Models
 - Payment.php
 - Product.php
 - User.php
 - Providers
 - AppServiceProvider.php
 - AuthServiceProvider.php
 - BroadcastServiceProvider.php
 - EventServiceProvider.php
 - RouteServiceProvider.php
 - View
 - bootstrap
 - config
 - database
 - lang
 - node_modules

ProductController.php

RouteServiceProvider.php

```
28 {
29     $this->configureRateLimiting();
30
31     $this->routes(function () {
32         Route::middleware('api')
33             ->prefix('api')
34             ->group(base_path('routes/api.php'));
35
36         Route::middleware('web')
37             ->group(base_path('routes/web.php'));
38     });
39 }
40
41 /**
42  * Configure the rate limiters for the application.
43  *
44  * @return void
45  */
46 1 reference | 0 overrides
47 protected function configureRateLimiting()
48 {
49     RateLimiter::for('api', function (Request $request) {
50         return Limit::perMinute(60)->by($request->user()->id ?: $request->ip());
51     });
52 }
```

PROBLEMS OUTPUT TERMINAL



Git hub:

Local:

Commits on Dec 21, 2023		
Database table updated-added new column utype in user	103425c	
JIVA-TBC committed last month		
Blade files and Controllers for register page	5e9b64b	
JIVA-TBC committed last month		
Commits on Dec 20, 2023		
Contact us page and about us page created	67fc1b4	
JIVA-TBC committed last month		
Commits on Dec 19, 2023		
Livewires and npm setup and some codes updated	4baa7da	
JIVA-TBC committed last month		
Blade files and controllers for login page created	fc2c61b	
JIVA-TBC committed last month		
Commits on Dec 18, 2023		
Controllers added and blade files for home page created	e4a93c8	
JIVA-TBC committed last month		
Tailwind setup and database setup with migration files	48abf02	
JIVA-TBC committed last month		

Leeds Beckett:

comp-bkt / component-2-JIVA-TBC

Type to search

<> Code

Issues

Pull requests

Actions

Projects

Security

Insights

Commits

main

All users

All time

Commits on Jan 17, 2024

Documentations and video added

fcf3674

JIVA-TBC committed 3 minutes ago

Added images and fixed bugs and indentations

0234780

JIVA-TBC committed 19 minutes ago

Commits on Jan 15, 2024

Paypal gateway for payment added

29ee794

JIVA-TBC committed 3 days ago

Created new user SuperAdmin

663fea0

JIVA-TBC committed 3 days ago

Sort,Search added and product details page added

152c2bf

JIVA-TBC committed 3 days ago

Commits on Jan 4, 2024