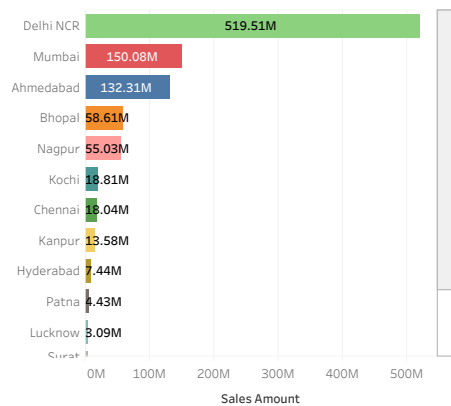


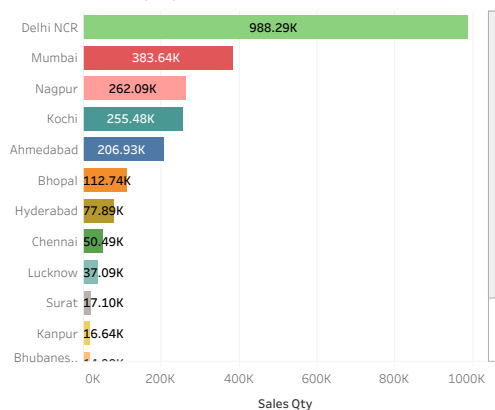
Total Revenue
984,813,463

Revenue by Market

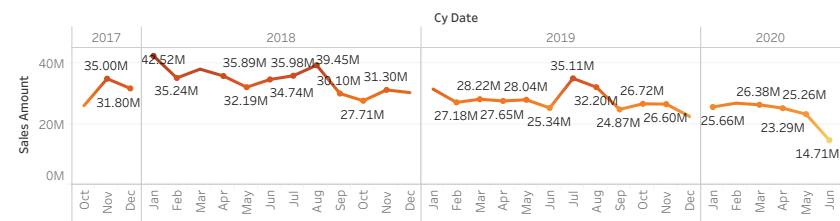


Sales Quantity
2,429,282

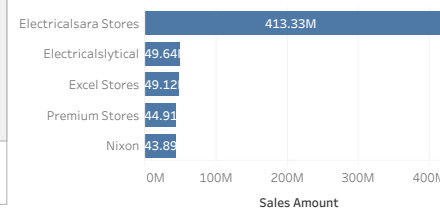
Sales Quantity by Markets



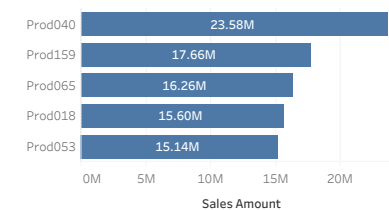
Revenue by Year



Top 5 Customers

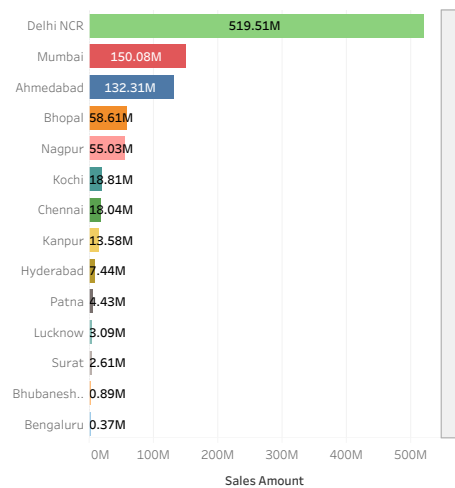


Top 5 Products



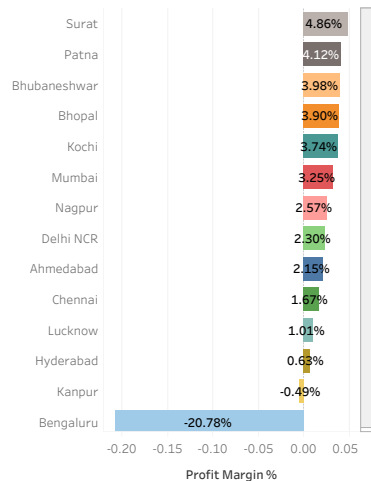
Total Revenue
984,813,463

Revenue by Market

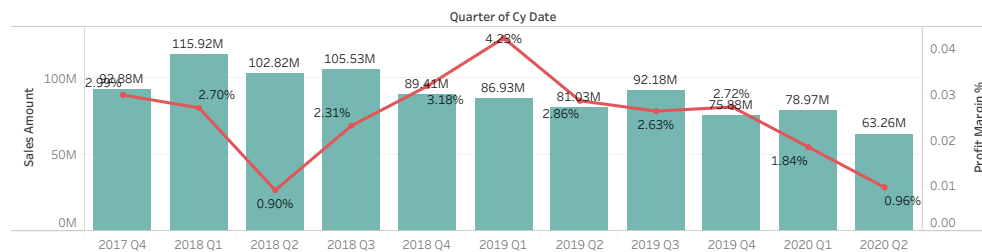


Profit
24.66M

Profit Margin by Market



Profit Trend



Customer Table

Custmer Name	Profit	Profit Margin %	Sales Amount
Leader	1,246,643	7.54%	16,529,97
Electricalsquipo Stores	87,623	6.59%	1,330,36
Power	353,695	6.18%	5,727,12
Elite	212,317	4.39%	4,837,23
Electricalsociety	724,632	4.14%	17,489,93
Nixon	1,785,811	4.07%	43,893,08
Sound	198,906	4.00%	4,966,70
Logic Stores	486,810	3.69%	13,201,36
Expression	15,086	3.51%	430,36
Flawless Stores	314,033	3.43%	9,156,41
Electricalslytical	1,688,260	3.40%	49,644,18
Propel	139,303	3.33%	4,183,86
Relief	170,034	3.27%	5,200,15

E-Commerce

