

Overview of Sale Report 2015-2017

Record Count

934

↑ 381.4%

Sales

246.1K

↑ 242.5%

Profit

60.3K

↑ 262.0%

%Profit

24.50%

↑ 5.7%

Quantity

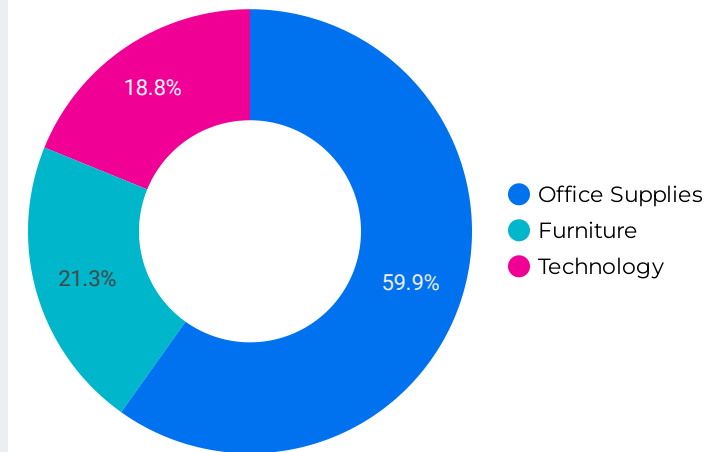
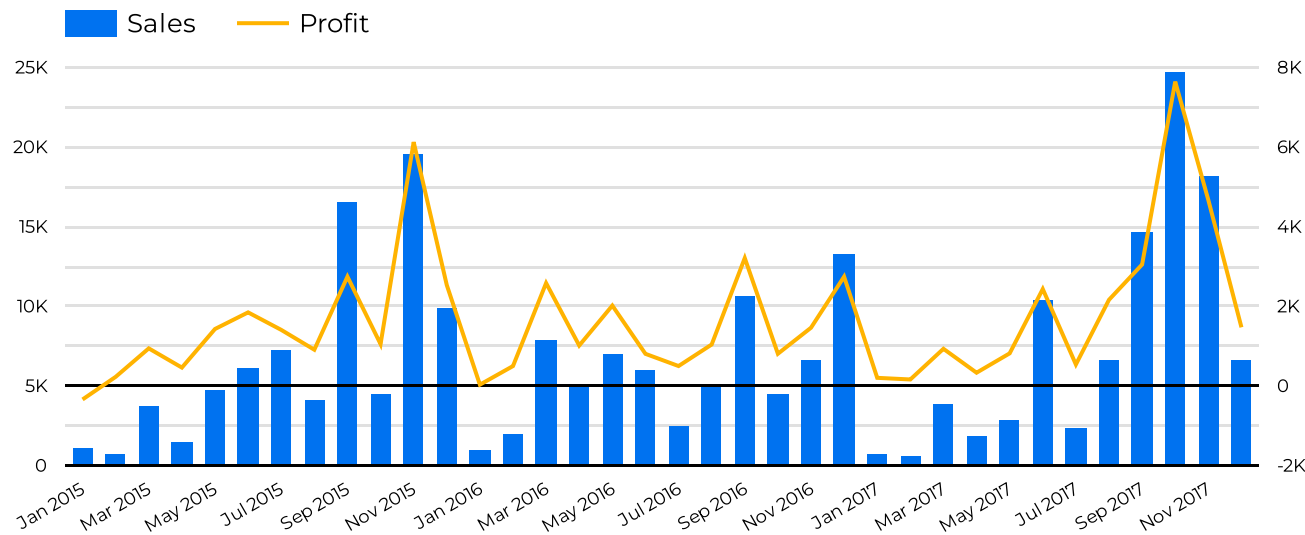
3.5K

↑ 191.5%

Jan 1, 2015 - Dec 31, 2017

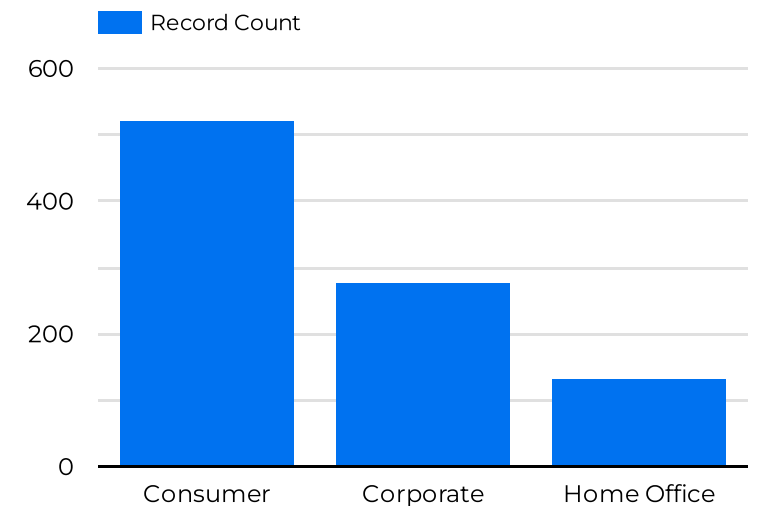
State: New York

(1)



	Order ID	Custome...	Customer N...	Record Count ▾	Avg ...	Avg ...
1.	CA-2017-100111	SV-20365	Seth Vernon	14	525.71	112.27
2.	CA-2017-157987	AC-10615	Ann Chong	12	187.99	24.82
3.	CA-2015-131338	NP-18325	Naresj Patel	10	338....	80.01
4.	US-2015-126977	PF-19120	Peter Fuller	10	767....	54.33
5.	CA-2017-140949	DB-13405	Denny Blanton	9	55.18	15.67
6.	CA-2017-102925	CD-12280	Christina De...	8	99.5	14.86
7.	CA-2016-111682	TB-21055	Ted Butterfield	7	93.58	14.61
8.	CA-2016-109666	KM-16720	Kunst Miller	7	90.43	7.84
9.	CA-2016-126004	BM-11140	Bocky Martin	6	101.84	15.11

1 - 100 / 455 < >



Overview of Sale Report 2015-2017

Overview of Sale Report 2015-2017

Segment ▼

