
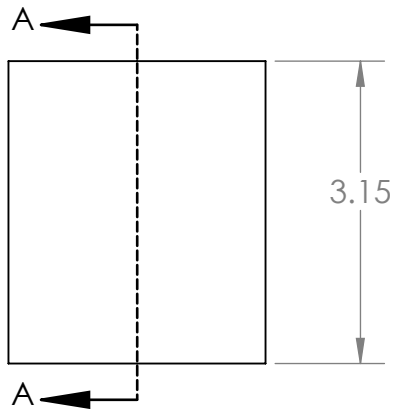
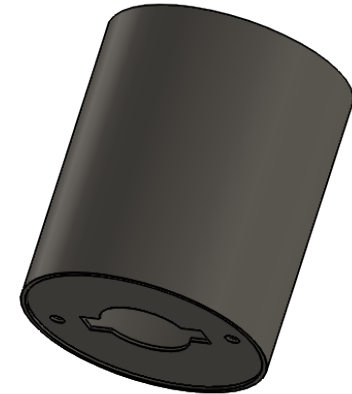


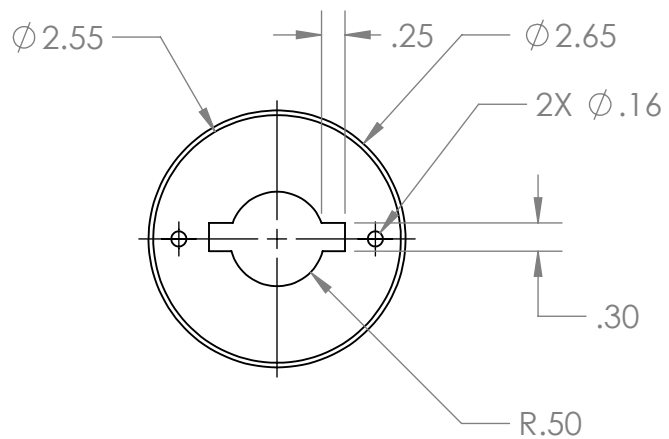
B



SECTION A-A



B



A

PROPRIETARY AND CONFIDENTIAL

THE INFORMATION CONTAINED IN THIS DRAWING IS THE SOLE PROPERTY OF <INSERT COMPANY NAME HERE>. ANY REPRODUCTION IN PART OR AS A WHOLE WITHOUT THE WRITTEN PERMISSION OF <INSERT COMPANY NAME HERE> IS PROHIBITED.

NEXT ASSY

USED ON

APPLICATION

UNLESS OTHERWISE SPECIFIED:

DIMENSIONS ARE IN INCHES
TOLERANCES:
FRACTIONAL \pm
ANGULAR: MACH \pm BEND \pm
TWO PLACE DECIMAL \pm
THREE PLACE DECIMAL \pm

INTERPRET GEOMETRIC
TOLERANCING PER:

MATERIAL
1023 Carbon Steel Sheet (SS)

FINISH

DO NOT SCALE DRAWING

NAME

DATE

DRAWN

J.C

12/3/2022

CHECKED

ENG APPR.

MFG APPR.

Q.A.

COMMENTS:

CHAFFEY COLLEGE

TITLE:

BASE

SIZE

DWG. NO.

REV

A**DRFT21-2**

SCALE: 1:2

WEIGHT: 0.41

SHEET 1 OF 1