






# EXERCISE 1

1. Create a new Selenium test under new Java Class
2. Open <https://demo.opencart.com/>
3. Click on a wishlist
4. **Count and print a number of search boxes**
5. Find element of email input field and enter email "[email@email.com](mailto:email@email.com)"
6. Clear previous field
7. Submit form
8. Click on register a new customer
9. **Check if the field to input password is enabled and print the result**
10. **Check if cart element is displayed and print the result**
11. **Check if agree checkbox is selected and print the result**
12. Go to top menu -> Desktops
13. Select to show 25 items per page
14. **Print selected option from the dropdown**
15. Select 4th option in show items per page dropdown
16. Print selected option
17. Close the window

 0 item(s) - \$0.00

# EXERCISE 2

1. Create a new Selenium test under new Java Class
2. Open <https://demo.opencart.com/>
3. Enter a wrong product name in Search field (F.e: **MaxBook**).
4. Click  button.
5. Check if  button is displayed.
6. Clear first Search field and enter the correct product name (F.e.: **Macbook**).
7. Click  button again.
8. Count the number of searched items.
9. Select: 
10. Retrieve selected option text and print it.
11. Close Browser;

