



Formação Power BI Analyst

Desafio de Projeto da DIO

Sales Report

Selecione a data:

01/09/2013

01/12/2014



118,73 Mi

Total de Vendas

1,13 Mi

Unidades Vendidas

9,21 Mi

Soma de Discounts

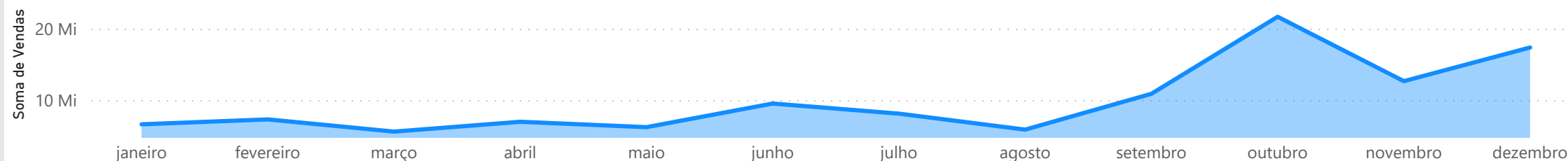
118,73 Mi

Soma de Sales

101,83 Mi

Soma de COGS

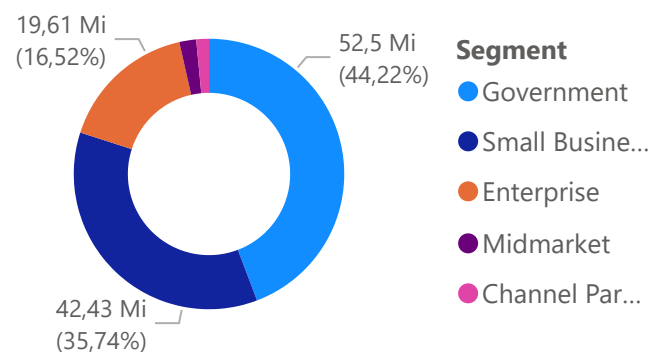
Soma de Vendas por Mês



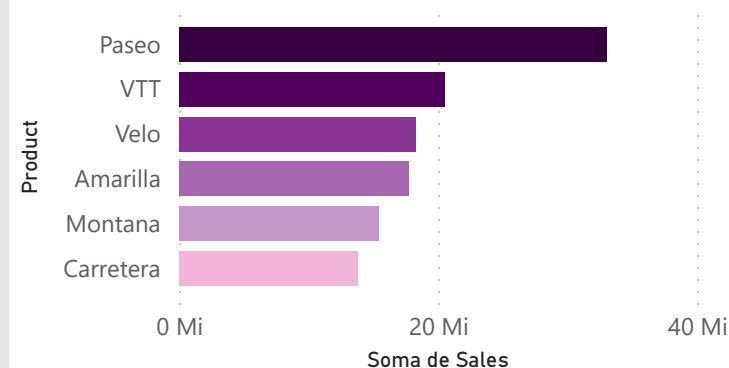
Vendas x Segmento - Rosca

Barchart

Donut Chart



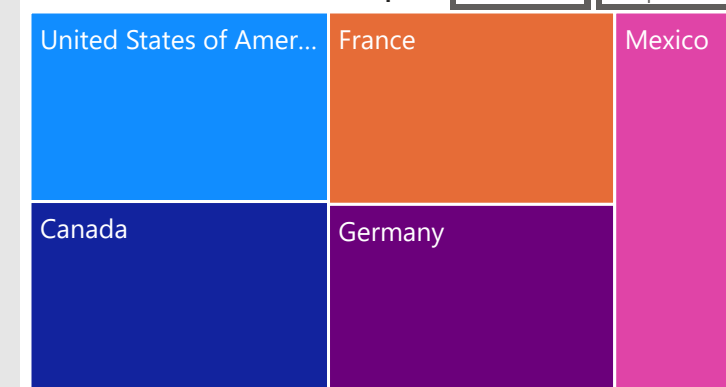
Vendas X Produto



Vendas x País - Treemap

Treemap

Map Chart



Report de Lucro Detalhado

2013

2014

Ano

x

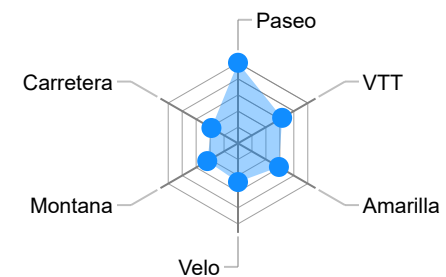
País

x

Soma de Lucro
16.893.702,26

Soma de Lucro por Produto

● Soma de Lucro



Soma de Lucro por Segmento

Government

Small Bu...

Cha...

Soma de Lucro por Trimestre

● Aumentar ● Diminuir ● Total

