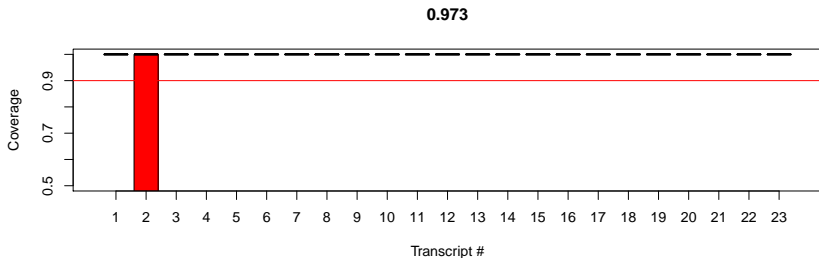
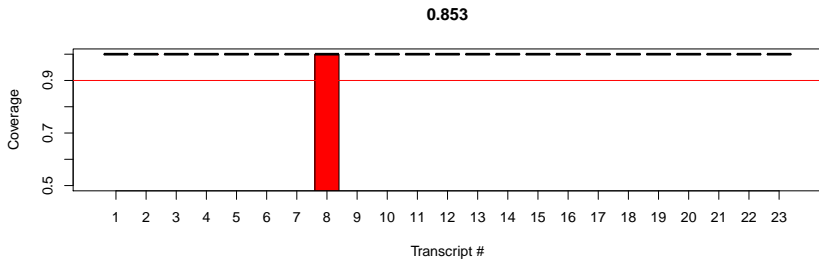


02-02-18

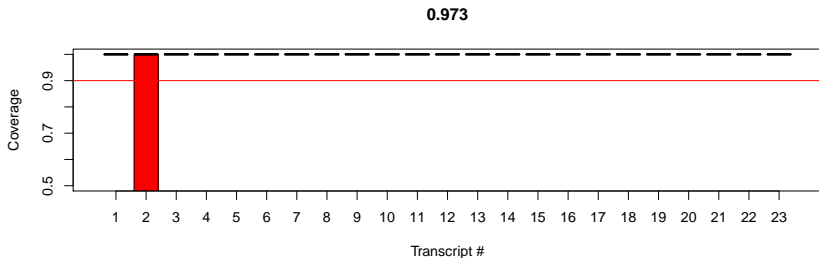
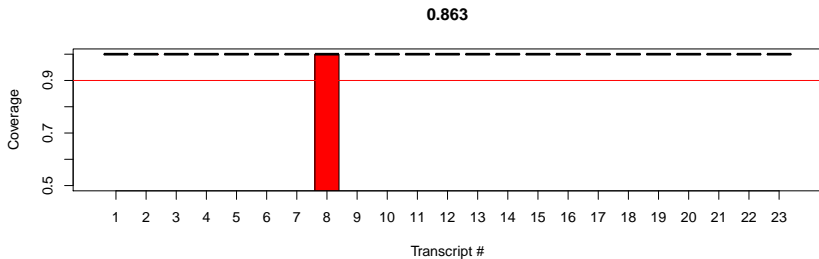
Jack Fu

2/02/2018

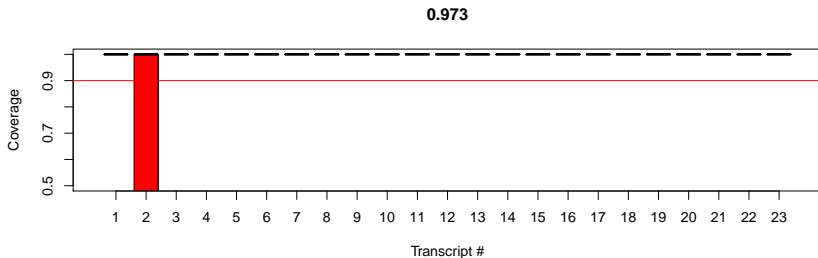
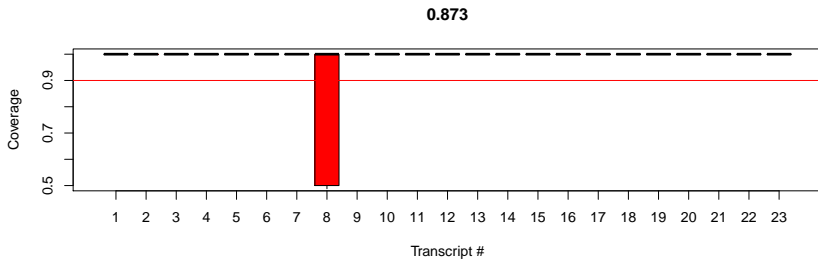
- ▶ 100 simulated data sets
- ▶ Each dataset is 10 samples
- ▶ Bootstrap betas to estimate sigma
- ▶ Use sigma to construst CI
- ▶ Look for coverage of intervals of TX1-23



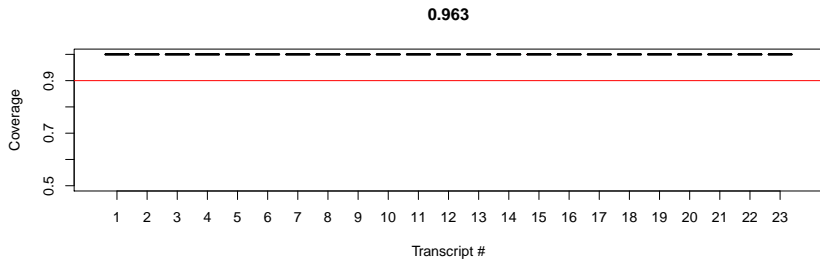
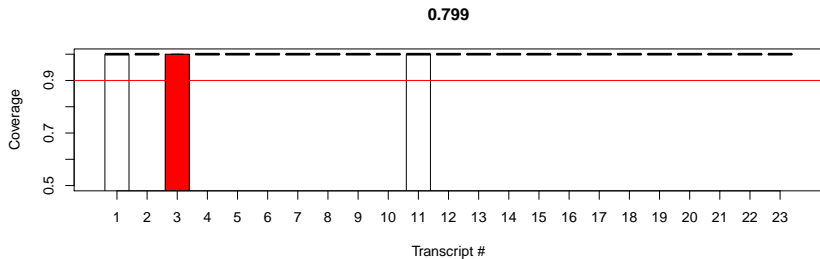
- ▶ 100 simulated data sets
- ▶ Each dataset is 20 samples
- ▶ Bootstrap betas to estimate sigma
- ▶ Use sigma to construst CI
- ▶ Look for coverage of intervals of TX1-23



- ▶ 100 simulated data sets
- ▶ Each dataset is 50 samples
- ▶ Bootstrap betas to estimate sigma
- ▶ Use sigma to construst CI
- ▶ Look for coverage of intervals of TX1-23

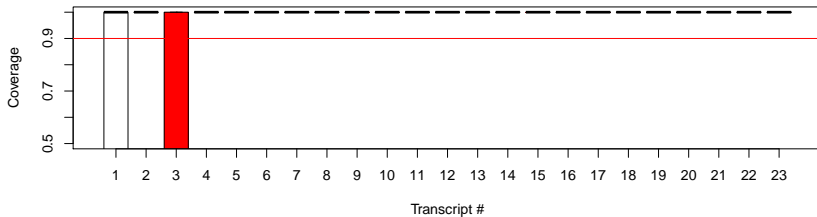


- ▶ 100 simulated data sets
- ▶ Each dataset is 10 samples
- ▶ Bootstrap betas to estimate sigma
- ▶ Use sigma to construst CI
- ▶ Look for coverage of intervals of TX1-23

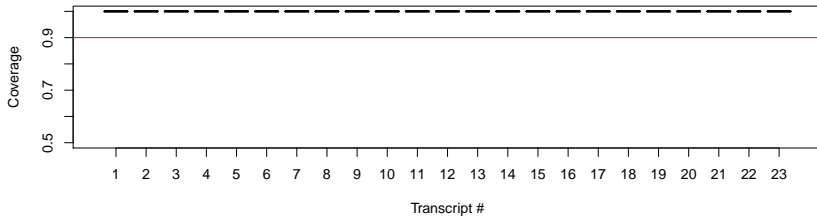


- ▶ 100 simulated data sets
- ▶ Each dataset is 20 samples
- ▶ Bootstrap betas to estimate sigma
- ▶ Use sigma to construst CI
- ▶ Look for coverage of intervals of TX1-23

0.819

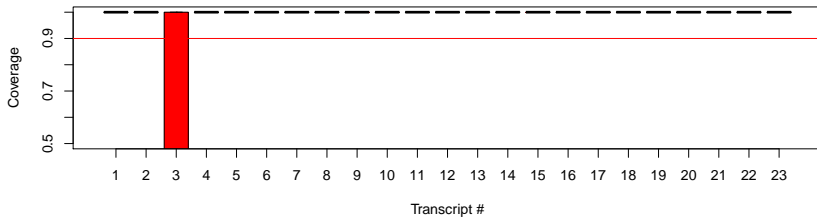


0.963

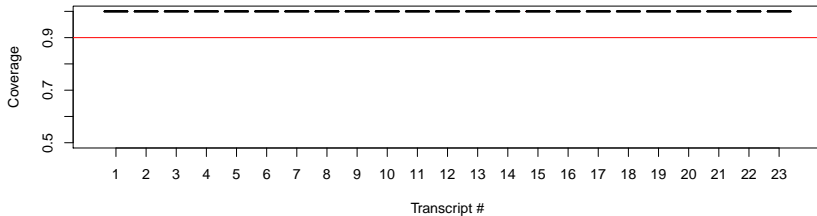


- ▶ 100 simulated data sets
- ▶ Each dataset is 50 samples
- ▶ Bootstrap betas to estimate sigma
- ▶ Use sigma to construst CI
- ▶ Look for coverage of intervals of TX1-23

0.837

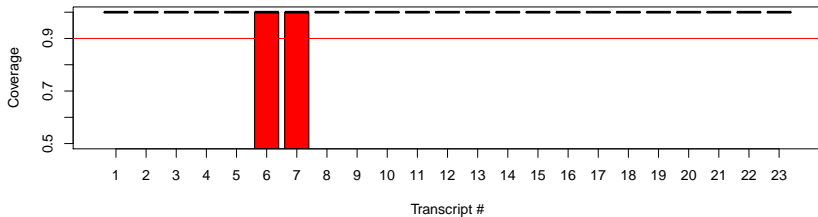


0.963

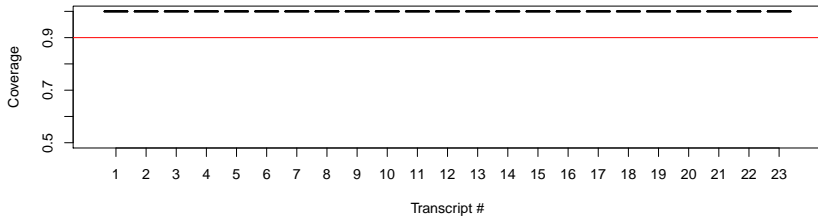


- ▶ 100 simulated data sets
- ▶ Each dataset is 10 samples
- ▶ Bootstrap betas to estimate sigma
- ▶ Use sigma to construst CI
- ▶ Look for coverage of intervals of TX1-23

0.853

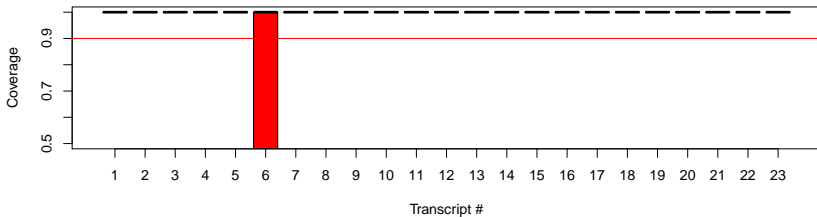


0.977

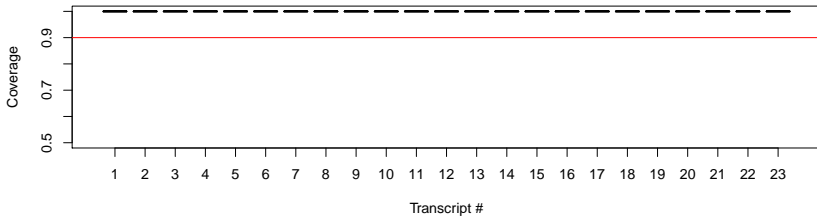


- ▶ 100 simulated data sets
- ▶ Each dataset is 20 samples
- ▶ Bootstrap betas to estimate sigma
- ▶ Use sigma to construst CI
- ▶ Look for coverage of intervals of TX1-23

0.879

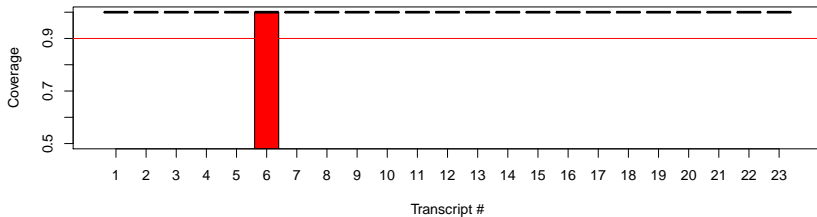


0.977

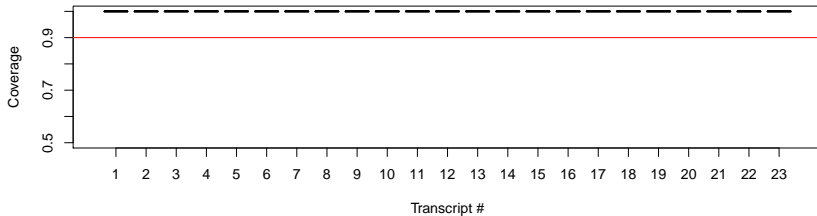


- ▶ 100 simulated data sets
- ▶ Each dataset is 50 samples
- ▶ Bootstrap betas to estimate sigma
- ▶ Use sigma to construst CI
- ▶ Look for coverage of intervals of TX1-23

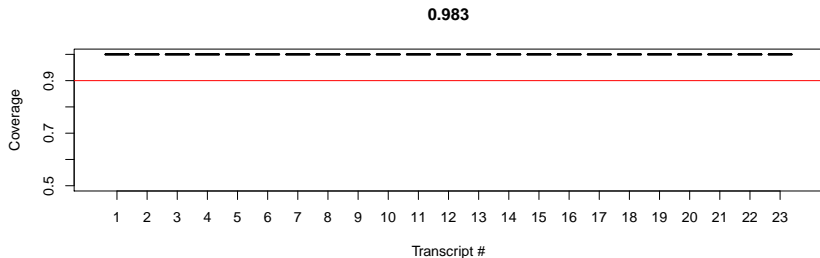
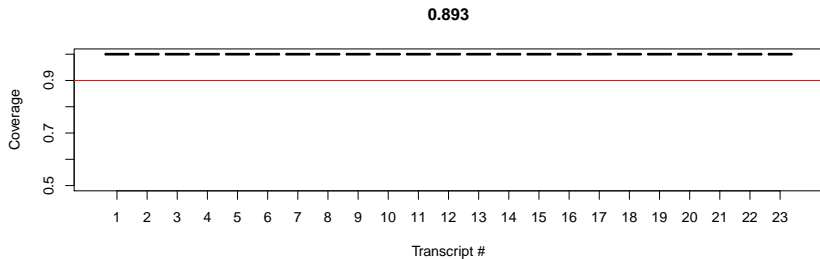
0.897



0.977

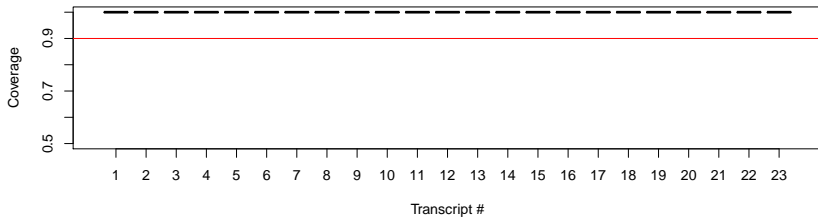


- ▶ 100 simulated data sets
- ▶ Each dataset is 10 samples
- ▶ Bootstrap betas to estimate sigma
- ▶ Use sigma to construst CI
- ▶ Look for coverage of intervals of TX1-23

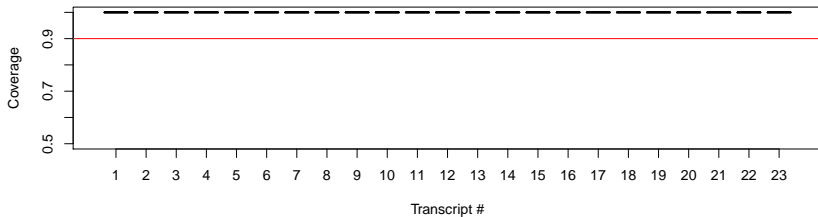


- ▶ 100 simulated data sets
- ▶ Each dataset is 20 samples
- ▶ Bootstrap betas to estimate sigma
- ▶ Use sigma to construst CI
- ▶ Look for coverage of intervals of TX1-23

0.91

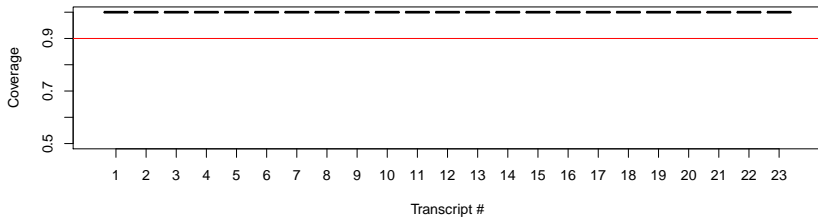


0.983

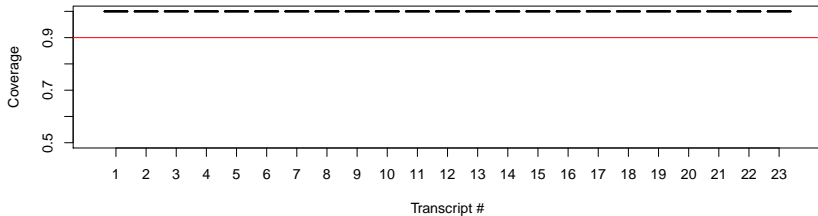


- ▶ 100 simulated data sets
- ▶ Each dataset is 50 samples
- ▶ Bootstrap betas to estimate sigma
- ▶ Use sigma to construst CI
- ▶ Look for coverage of intervals of TX1-23

0.92

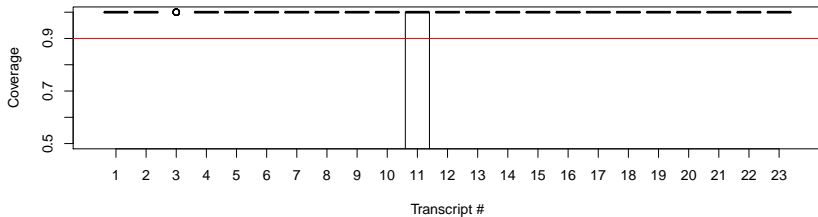


0.983

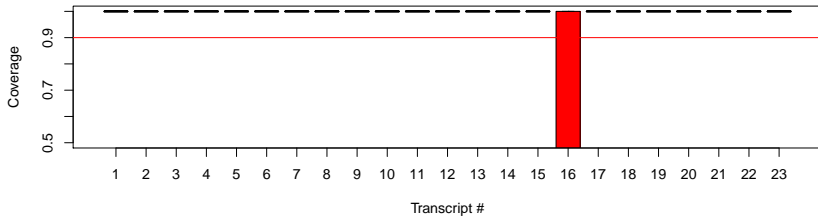


- ▶ 100 simulated data sets
- ▶ Each dataset is 10 samples
- ▶ Bootstrap betas to estimate sigma
- ▶ Use sigma to construst CI
- ▶ Look for coverage of intervals of TX1-23

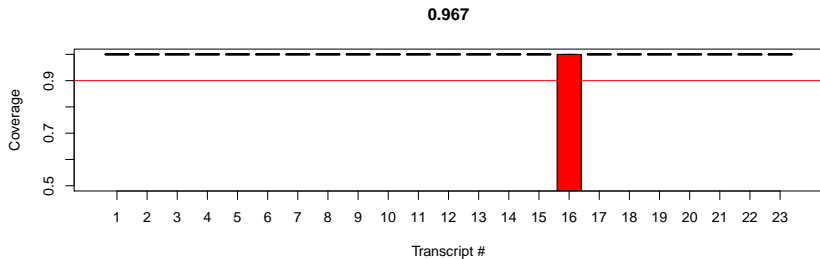
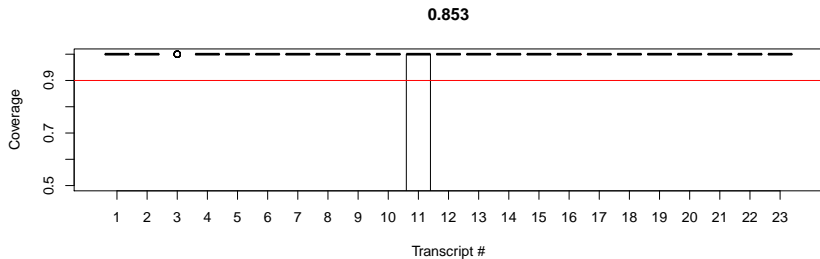
0.845



0.967



- ▶ 100 simulated data sets
- ▶ Each dataset is 20 samples
- ▶ Bootstrap betas to estimate sigma
- ▶ Use sigma to construst CI
- ▶ Look for coverage of intervals of TX1-23



- ▶ 100 simulated data sets
- ▶ Each dataset is 50 samples
- ▶ Bootstrap betas to estimate sigma
- ▶ Use sigma to construst CI
- ▶ Look for coverage of intervals of TX1-23

