

## Testing

Test	Results
Is the user presented with the forms to login to their account?	<div><div><div><div><div><div><b>TaxiTimes</b></div><div>Use the forms below to sign in and request an account</div></div></div><div><div><div><b>Login</b></div><div><b>Apply</b></div></div></div><div><div>username:</div><div><input type="text"/></div></div><div><div>password:</div><div><input type="password"/></div></div><div><div>Login</div></div></div></div></div> <div>The user is presented with the form to login.</div>
Is the user presented with the form to apply for an account?	<div><div><div><div><div><div><b>TaxiTimes</b></div><div>Apply for an account with our admin</div></div></div><div><div><div><b>Register</b></div></div></div><div><div>Name:</div><div><input type="text"/></div></div><div><div>Email:</div><div><input type="text"/></div></div><div><div>Apply</div></div></div></div></div> <div>The user is presented with the form to create an account</div>

Is the user presented with the form to create a chart?

TaxiTimes

[Home](#)[Chart](#)[Add Data](#)[View Data](#)

### Create Chart

Fill in the details of the form below to create your chart

School:

Holy Cross High School ▾

Course:

Finance ▾

From:

dd/mm/yyyy

To:

dd/mm/yyyy

Create Chart

The user is presented with the form to create a chart.

Is the user presented with the forms to add data to the database?

### Add Data

Use the forms below to create new courses or classes for courses that belong to you

#### Create Course

Course Name:

Start Time:

--:--

End Time:

--:--

Create Course

#### Create Class

School:

Holy Cross High School ▾

Course:

No Courses exist

Arrival Time:

--:--

Departure Time:

--:--

Date:

dd/mm/yyyy

Create Class

#### Create School

School Name:

Create School

The user is presented with the form to add data to the database  
Classes:

Is the user

presented with the ability to export their data as a csv file?

ClassID	CourseID	SchoolID	ArrivalTime	Departure	ClassDate
7	19	7	11:40:00	15:50:00	15/11/2019

data\_export\_classes2020-05-19 - Excel

Courses:

CourseID	AccountID	CourseName	StartTime	EndTime
19	admin	IT	11:25:00	16:00:00

data\_export\_courses2020-05-19 - Excel

School:

SchoolID	SchoolName
7	Holy Cross High School
8	Roswell Academy
9	Smallpiece Secondary
10	Hamilton Grammar

data\_export\_schools2020-05-19 - Excel

Is the user presented with the ability to view their data?

Classes:

TaxiTimes

Home

Chart

Add Data

View Data

### View Classes

All of your classes are shown in the table below

#### Classes Belonging to admin

ClassID	CourseID	SchoolID	ArrivalTime	DepartureTime	ClassDate
7	19	7	11:40:00	15:50:00	2019-11-15

Courses:

### View courses

All of your courses are shown in the table below

#### courses Belonging to admin

AccountID	CourseID	CourseName	StartTime	EndTime
admin	19	IT	11:25:00	16:00:00

### Schools:

### View Schools

All schools are listed in the table below

#### Schools Stored in the System

SchoolID	SchoolName
7	Holy Cross High School
8	Roswell Academy
9	Smallpiece Secondary
10	Hamilton Grammar

Do the styles of each webpage match the design?

The style doesn't match the design. For ease of navigation the design was changed to keep things simple

Do the forms correspond with the correct action?

I entered the username and password and it took me to the correct page.

## Home

Use the forms below to change your account, or use the heading bar below to use the rest of the program

### Change PasswordAdmin Section

current password: Admins go [here](#)

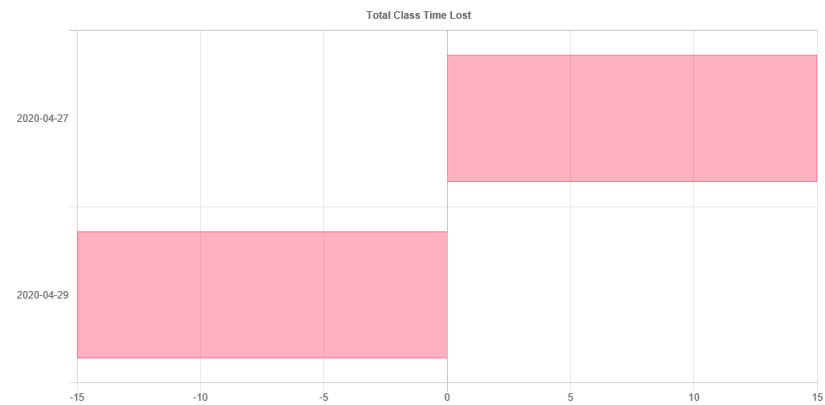
new password:

confirm new password:

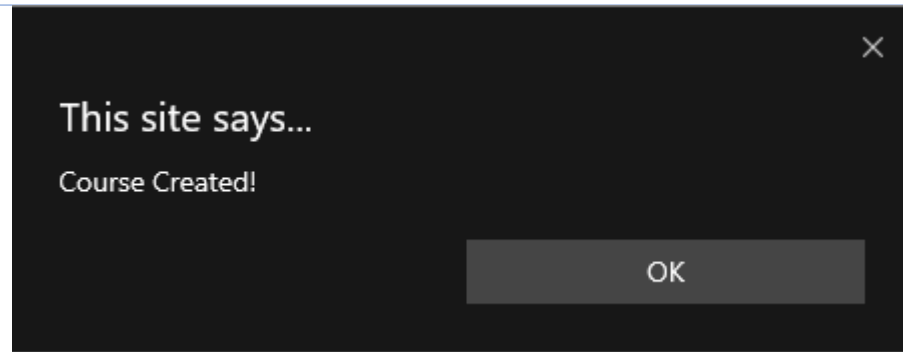
Confirm

I entered details to create a chart and it took me to the right page

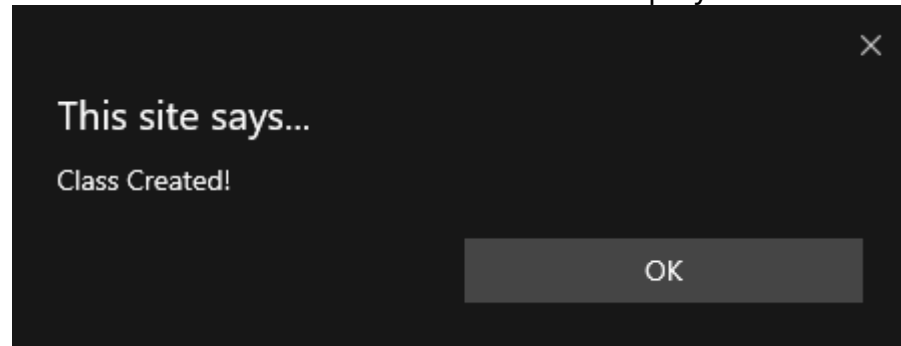
## Chart



I entered details to create a course and it displayed the message correctly



I entered details to create a class and it displayed the message correctly



I entered details to create a school and it displayed the message correctly

