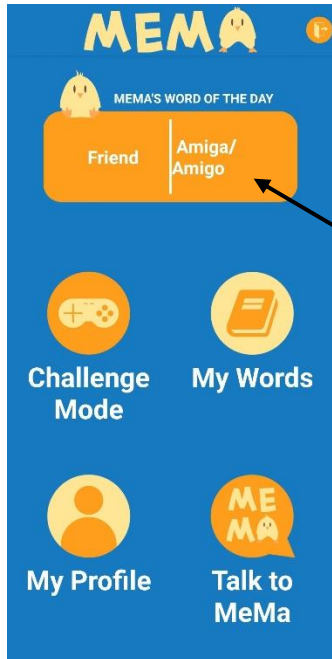


Mema User Manual

Welcome to the user manual of Mema! In this Manual, you will get some idea on how to use our apps.

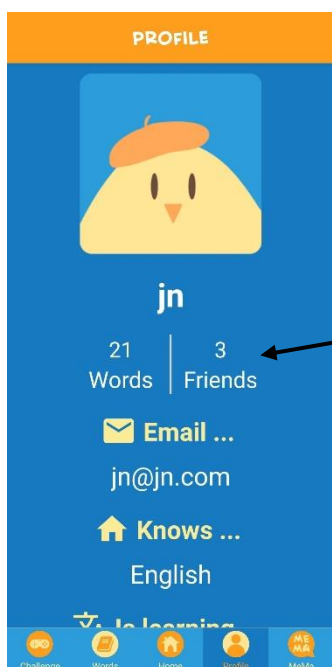
● Home screen



This is the Home page, you will see the word of the day and buttons for other pages.

-Word of the day is **clickable**, tap on the word, and it will show you more details about the words.

● Profile screen



This is the profile screen, you will see your personal details on this page.

-Friends are **clickable**, tap on the word "Friends", will navigate you to friends list.

● Friends Screen




This is the Friends screen, you will see your personal details on this page.

-The "VIEW" button is **clickable**, tap on it will navigate you to your friend's profile.

-The "UNFRIEND" button is **clickable**, tap on it will unfriend your friends. (Only do it when you hate your friend 😊)

-The add button is **clickable**, tap on it, will navigate you to add friends page.

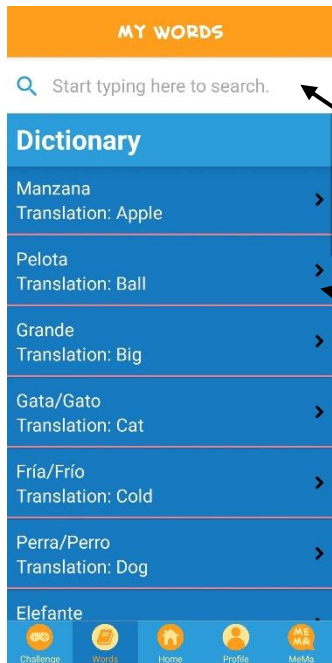


This is the Search friends screen. You will be able to search your friends and add them on this page.

-You may search your friends by their user name.

-“ADD FRIEND” and “VIEW” are **clickable**. “ADD FRIEND” will add your friend to your friend list. “View” will navigate you to your friends' profile

● Dictionary



This is the Dictionary screen. It will show a list of words.

-You can search the words by typing in the search bar.

-Each word are **clickable**, it will navigate you to the words detail screen.

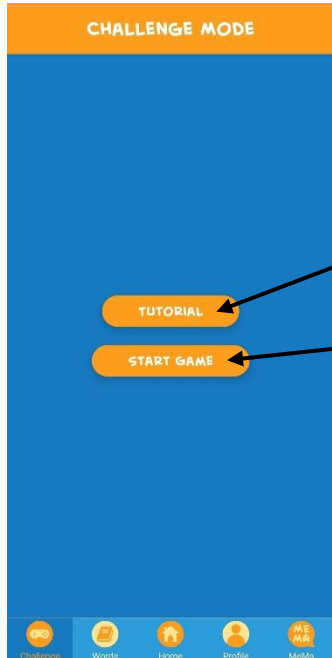


This is the word details screen. It will show you the words detail and the picture.

-The audio button is clickable, it will an audio base on your foreign language.

-At the bottom, you will see some statistics representing your skill level. It will show how many you answer it correctly when you see the words in Challenge mode. (Try you best to get 3-star to prove you are good at it)

● Challenge



This is the challenge screen. It will test your learning progress.

-“TUTORIAL” are **clickable**, it will give you some idea about how the games work.


-“START GAME” is **clickable**, it will start a challenge game which has 10 round



This is the game screen. You will be given a picture and the corresponding word in your home language. And four option in your foreign language.

- All the words in the white button are **clickable**, try your best to think about what's the translation of the word in a foreign language.

- Talk to Mema



This is the talk to Mema screen. You will be able to use these functions to navigate to other screens.

-The "Microphone" button is **clickable**, it will base on the duration to transfer to other screens.

<1.2s for challenge screen

Between 1.2s and 1.8s for profile screen

>1.8s for playing audio of words. (Currently using Elephant as default)