



# Hotel Growth Dashboard

## \$10.23M

Sum of Revenue

## \$104.47

Average of adr

## 368K

Total Nights

## 25.81%

Average of Discount

## 8692

Car Spaces

1/2/2018



9/14/2020



hotel



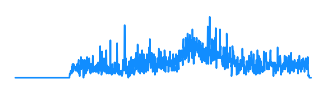
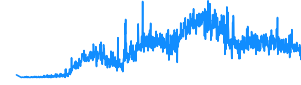
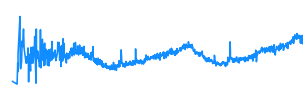
All



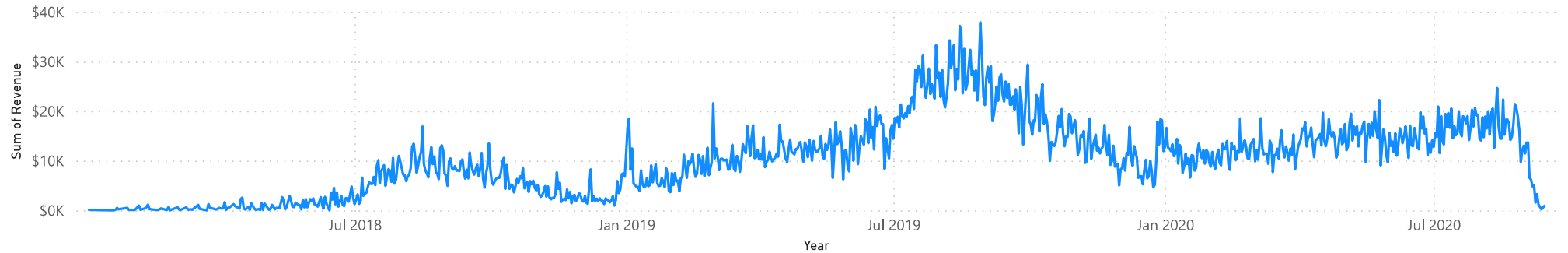
country



All



### Sum of Revenue by Year, Quarter, Month and Day



Year	Sum of Revenue	Sum of Car Spaces	Percentage of Parking
2018			
City Hotel	\$425,283.0549999982	185	0.95%
Resort Hotel	\$802,370.4564999995	1098	3.43%
2019			
City Hotel	\$3,035,949.013499984	1384	1.29%
Resort Hotel	\$2,454,212.441999988	3777	3.80%
2020			
City Hotel	\$2,023,758.283499971	532	0.88%
Resort Hotel	\$1,488,463.84200001	1716	3.51%

### of Revenue by hotel

