

# HealthCare Summary

Total wait list Comparison

709K

Latest\_month\_wait\_list

640K

PY\_latest\_month\_wait\_list

Key Indicators - (Average)

Average

Median

31-01-2018

31-03-2021

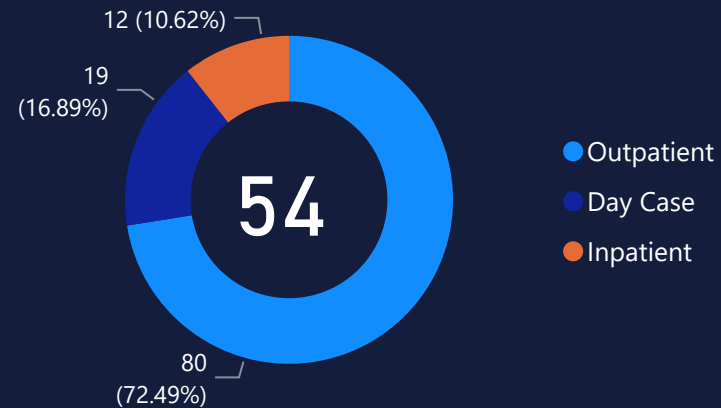
Case\_Type

All

Specialty\_Name

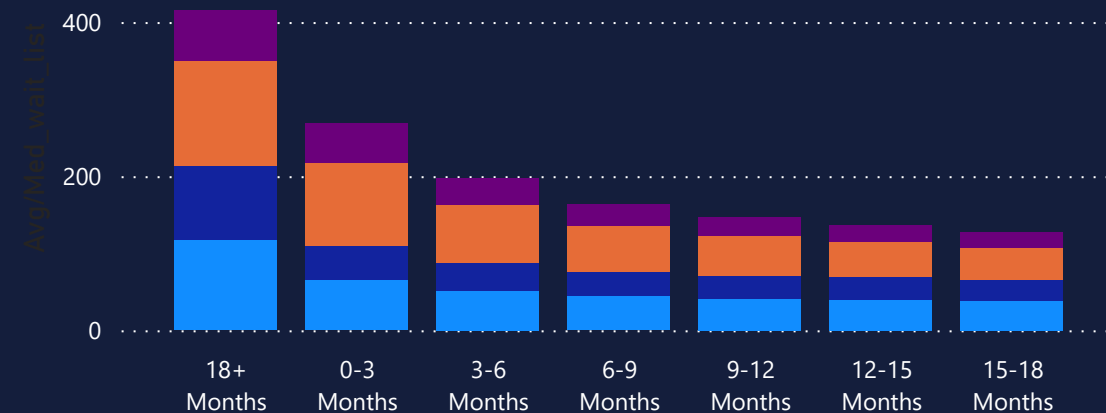
All

Avg/Med\_wait\_list by Case\_Type



Avg/Med\_wait\_list by Time\_Bands and Age\_Profile

Age\_Profile ● 0-15 ● 0-15 ● 16-64 ● 65+



Top speciality

Ophthalmology

139

Avg/Med\_wait\_list

Oral Surgery

140

Avg/Med\_wait\_list

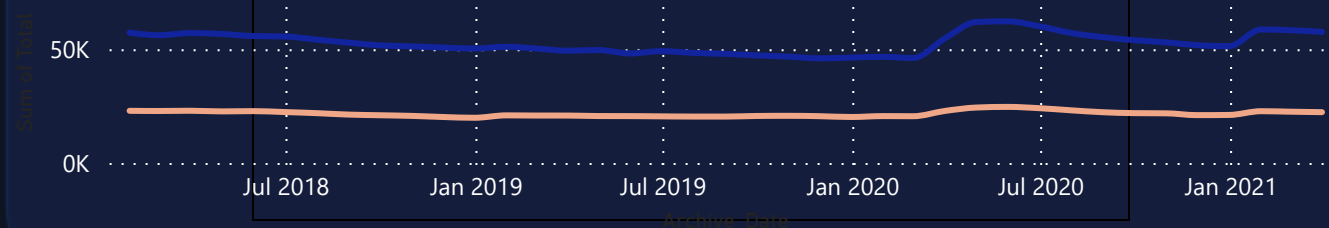
Orthopaedics

152

Avg/Med\_wait\_list

Sum of Total by Archive\_Date and Case\_Type

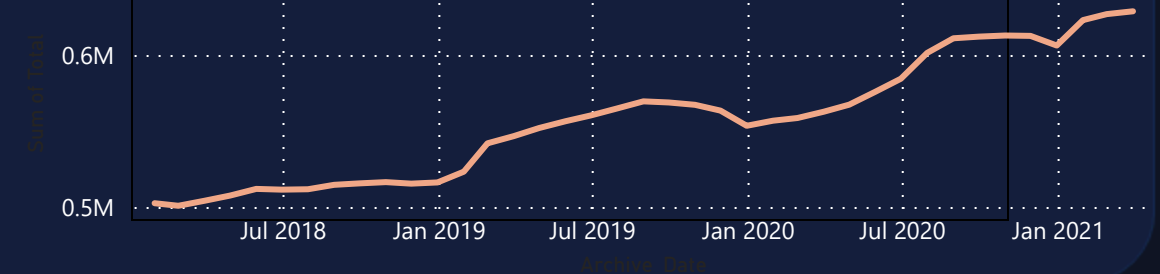
Case\_Type ● Day Case ● Inpatient



Time\_Bands

Sum of Total by Archive\_Date and Case\_Type

Case\_Type ● Outpatient





# Detailed View



Time filter

31-01-2018

31-03-2021

Case\_Type

All

Specialty\_Name

All

Age\_Profile

All

Time\_Bands

All

Archive_Date	Day Case	Inpatient	Outpatient	Total
31 March 2021	57631	22342	628756	708729
Op_WL 2021.csv			628756	628756
18+ Months			178064	178064
0-3 Months			129933	129933
3-6 Months			106970	106970
6-9 Months			71942	71942
12-15 Months			57901	57901
15-18 Months			47885	47885
9-12 Months			36061	36061
IN_WL 2021.csv	57631	22342		79973
0-3 Months	16993	5169		22162
3-6 Months	15729	5140		20869
18+ Months	6949	4357		11306
6-9 Months	6750	2771		9521
12-15 Months	5222	2187		7409
15-18 Months	3402	1754		5156
9-12 Months	2586	964		3550
28 February 2021	58378	22558	626895	707831
Op_WL 2021.csv			626895	626895
18+ Months			174368	174368
0-3 Months			132989	132989
Total	2059882	845348	21735739	24640969