

Electric Vehicles Sales

Year, Quarter

All

State

All

Maker

All

2-Wheelers

4-Wheelers

Total Sales

\$2M

Total Vehicles Sales

\$57M

Penetration Rate

4%

Total CAGR

93.91%

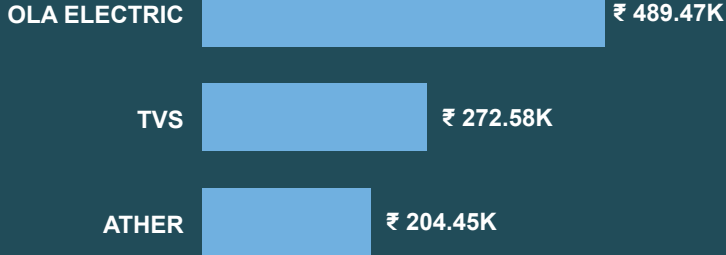
EV CAGR

13.56%

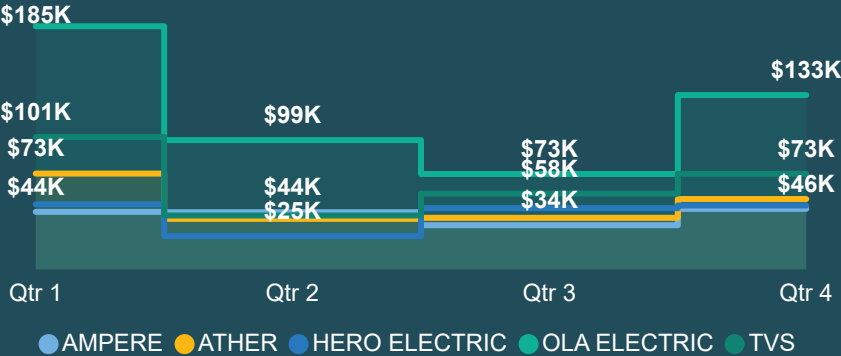
YTD Sales

₹ 317K

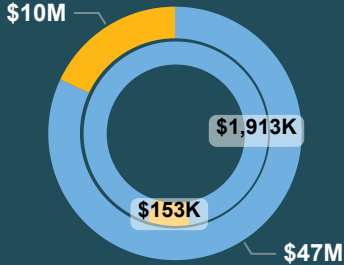
Top 3 EV Sold by Makers



Quarterly Sales Volume Trends of Top 5 EV Makers



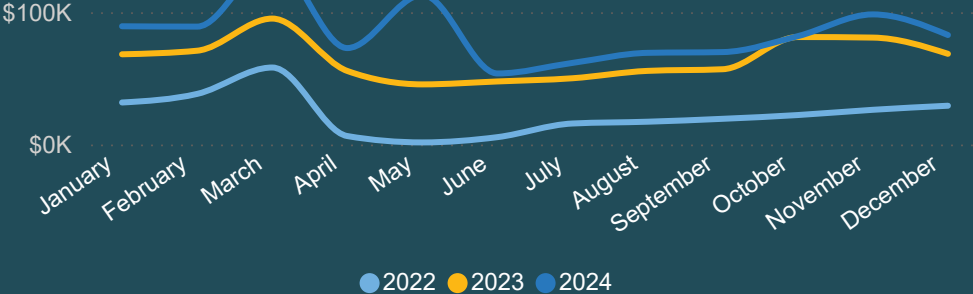
Total Vehicle and EV Sold by Vehicles Category



Bottom 3 EV Sold by Makers



Monthly EV Sales Trends over time



CAGR for Top 5 Makers

Maker	EV Sold	Share
OLA ELECTRIC	489K	23.7%
TVS	273K	13.2%
ATHER	204K	9.9%
HERO ELECTRIC	170K	8.2%
AMPERE	167K	8.1%