

# HTML 1

# Objective

- Create your first HTML page! Learn what HTML is.
- What is HTML elements, tags and attributes.
- Titles, paragraphs, and headings, ordered and unordered lists.

# Introduction to HTML

- **Hypertext Markup Language (HTML):** language used to write files that tell the browser how to lay out the text and images on a page
- .html
- **HTML tags:** used to define how the page must be structured



# Basic Layout / Template of an HTML Page

- **Doctype:** indicates which version of the HTML to load
- **html:** contains the whole document
- **head:** contains metadata about the page
- **body:** contains the actual content



# HTML Tags and Elements

```
<!DOCTYPE html>
```

```
<html>
<head>
  <title>My first web page!</title>
</head>
<body>
  <p>I am learning to develop a dynamic web
  application.</p>
</body>
</html>
```

  Try this:

- Right-click in the browser in any website and select the option 'View page source.'

HTML Element

**<h1> Hello, World! </h1>**

Opening Tag

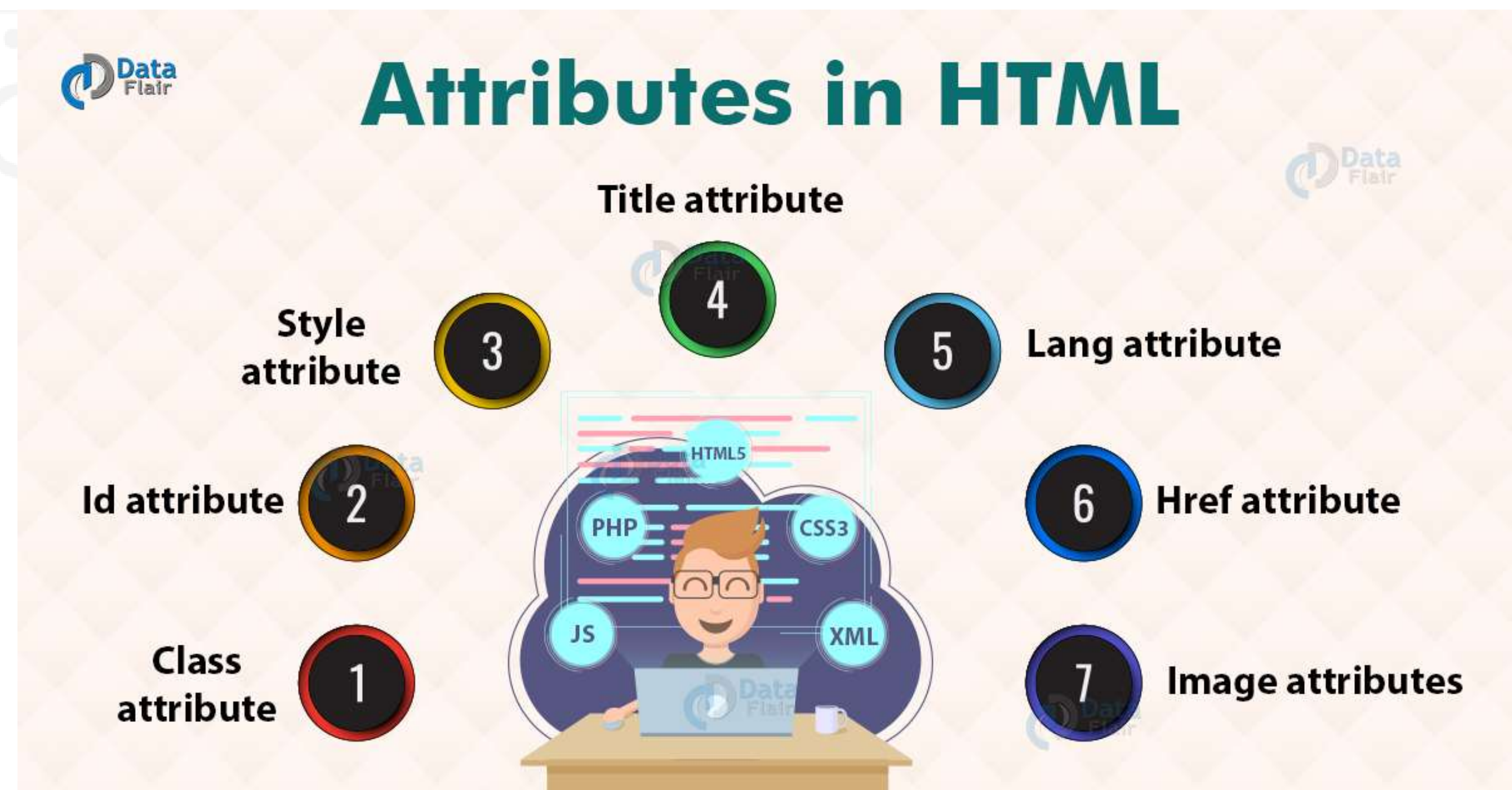
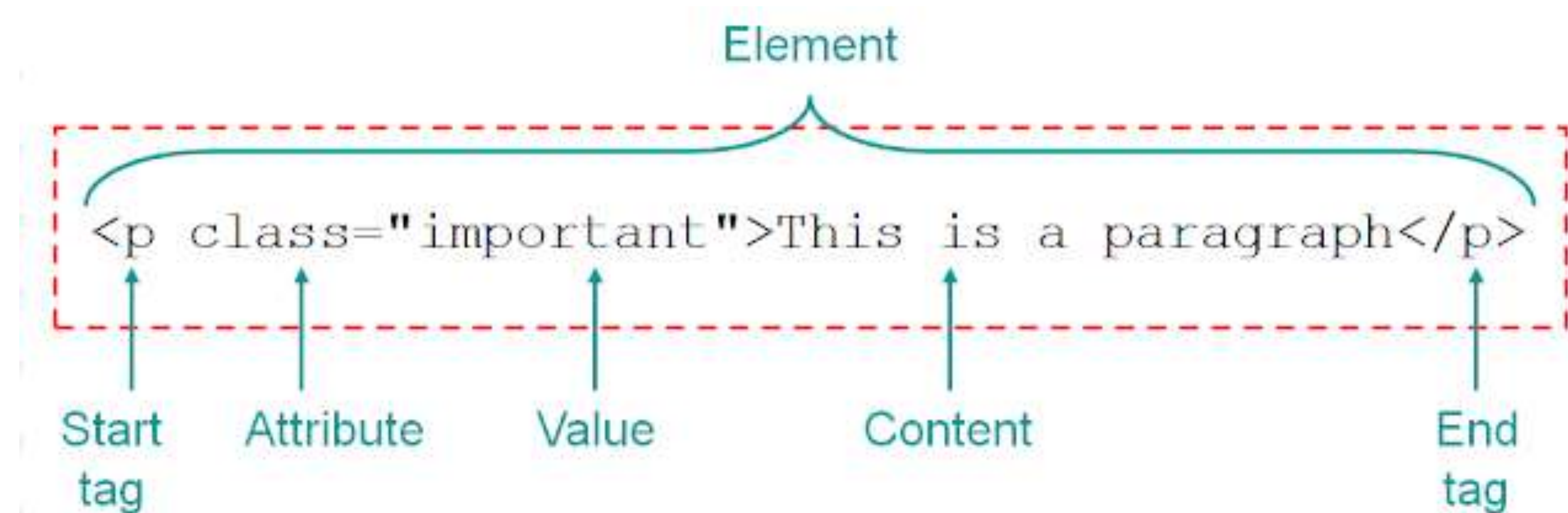
Content

Closing Tag



# Attributes

- Attributes like this are used mainly for the purposes of **CSS and JS (JavaScript)**.
- Provide **additional information** about HTML elements.
- Attributes are always specified in the **start tag**.





# Common HTML Elements

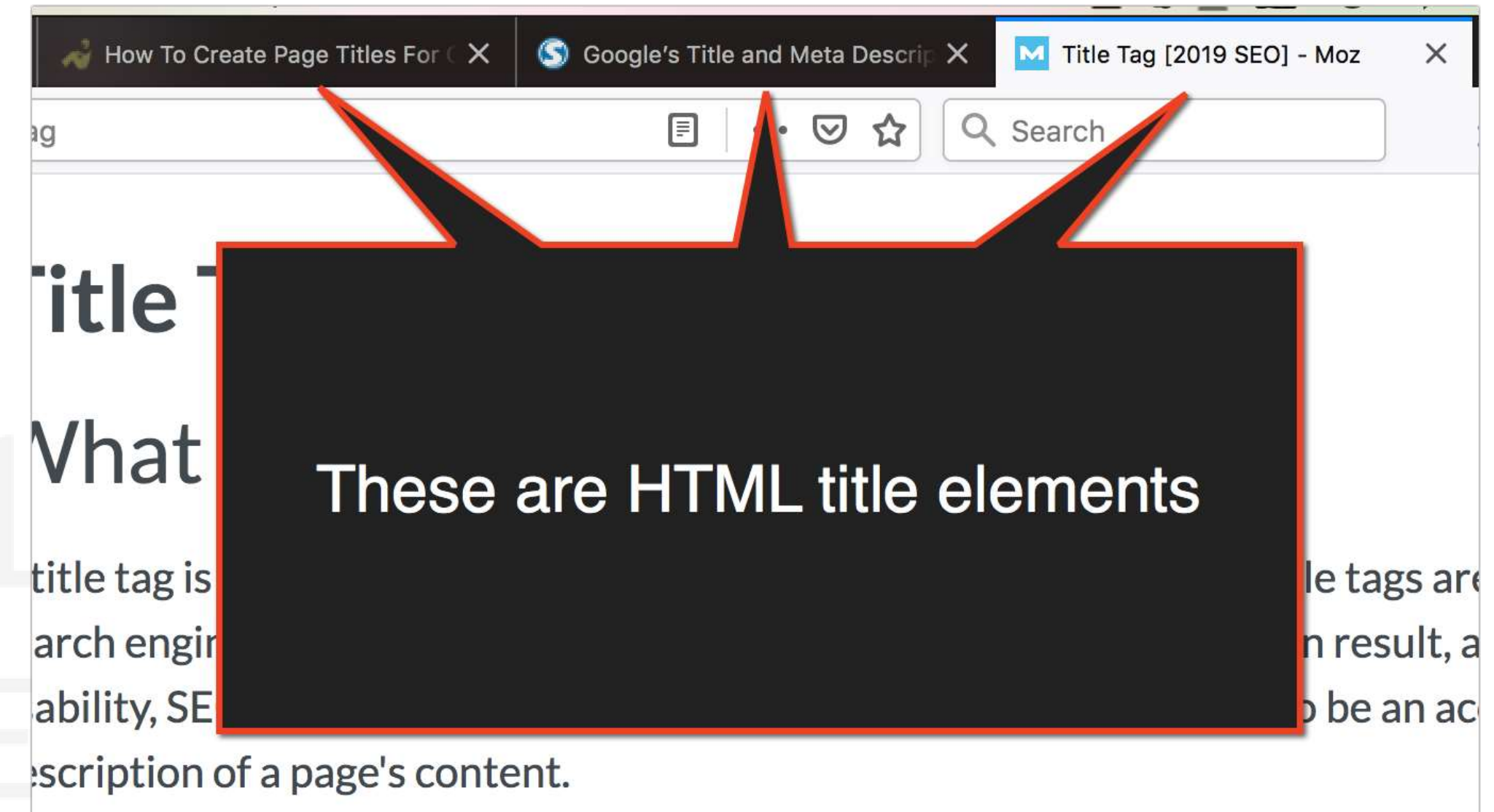
## title tag

<head>

`<title>Portfolio</title>`

</head>

- The <title> tag defines the title of the document. The title must be text-only, and it is shown in the **browser's title bar or in the page's tab**.
- The <title> tag is **required** in HTML documents!
- The contents of a page title is very important for **search engine optimization (SEO)**! The page title is used by search engine algorithms to decide the order when listing pages in search results.



# Common HTML Elements

## headings

- HTML headings are **titles or subtitles** that you want to display on a webpage.

**<h1>Heading 1</h1>**

**<h2>Heading 2</h2>**

**<h3>Heading 3</h3>**

**<h4>Heading 4</h4>**

**<h5>Heading 5</h5>**

**<h6>Heading 6</h6>**



# Common HTML Elements

## paragraphs

- A paragraph always starts on a new line, and is usually a block of text.

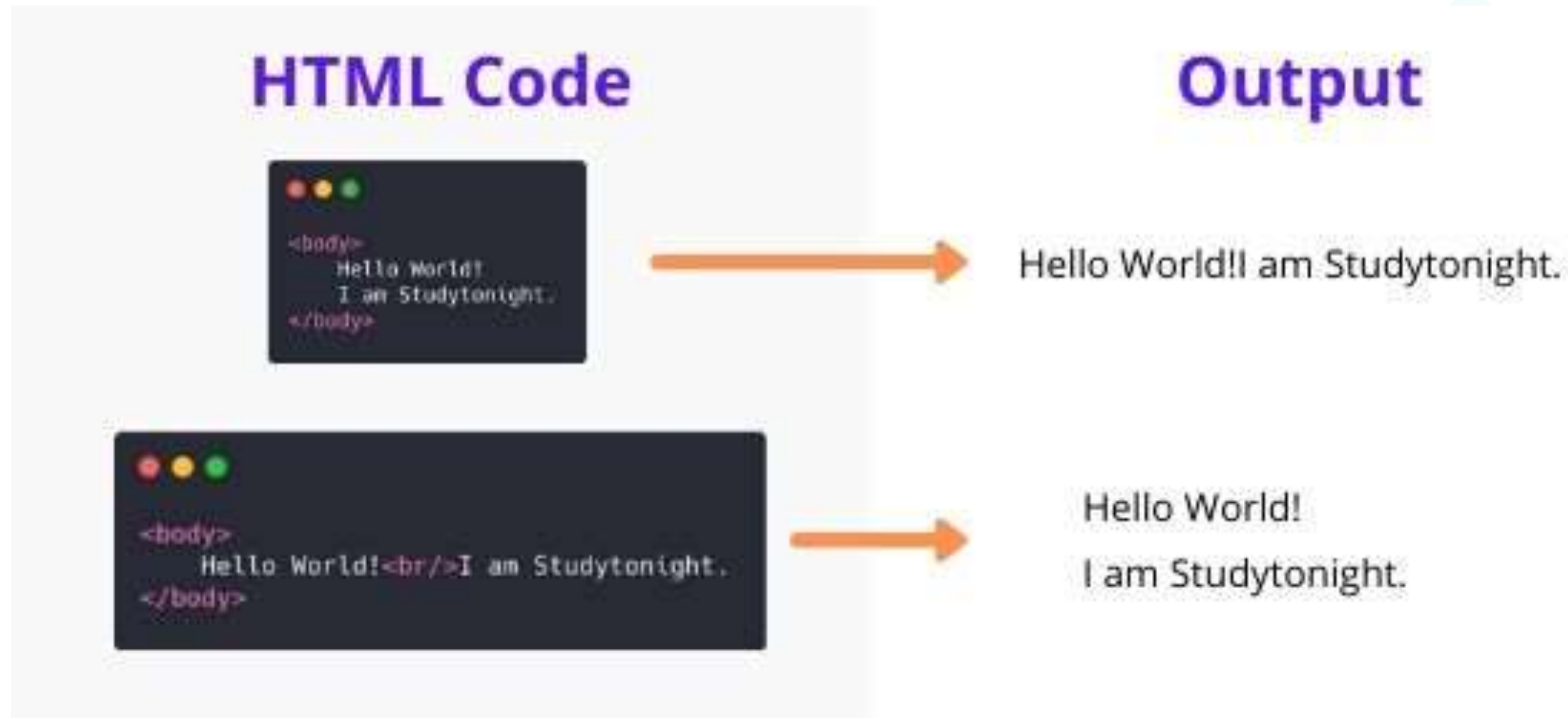


The diagram shows the HTML code for a paragraph: `<p> Paragraph here </p>`. A yellow arrow points down to the opening tag `<p>` with the label "Opening Tag". Another yellow arrow points up to the closing tag `</p>` with the label "Closing Tag".

# Common HTML Elements

## Line breaks

- To do the equivalent of pressing enter to get a line break between text, use the `<br>` element. This element does not have a matching closing tag.



# Common HTML Elements

## Horizontal rule

- The `<hr>` element is most often displayed as a horizontal rule that is used to **separate content (or define a change)** in an HTML page.





# Common HTML Elements

## Lists

- Lists can either be **ordered** lists <ol> or **unordered** lists <ul>. Ordered simply means that the list is numbered, i.e. 1, 2, 3, etc. and unordered is in the form of bullet points.

```
<h2>An unordered HTML list</h2>
```

```
<ul>  
  <li>Item 1</li>  
  <li>Item 2</li>  
  <li>Item 3</li>  
</ul>
```

```
<h2>An ordered HTML list</h2>
```

```
<ol>  
  <li>Item 1</li>  
  <li>Item 2</li>  
  <li>Item 3</li>  
</ol>
```

### An unordered HTML list

- Item 1
- Item 2
- Item 3

### An ordered HTML list

1. Item 1
2. Item 2
3. Item 3

# Common HTML Elements

## Tables

- HTML tables allow web developers to arrange data into rows and columns.
- **Table Cells**
  - Each table cell is defined by a `<td>` and a `</td>` tag, td stands for table data.
- **Table Rows**
  - Each table row starts with a `<tr>` and end with a `</tr>` tag.
- **Table Headers**
  - Sometimes you want your cells to be headers, in those cases use the `<th>` tag instead of the `<td>` tag:

# Common HTML Elements

## Tables

Company	Contact	Country
Alfreds Futterkiste	Maria Anders	Germany

```
<table style="width:100%">

  <tr>

    <th>Company</th>

    <th>Contact</th>

    <th>Country</th>

  </tr>

  <tr>

    <td>Alfreds Futterkiste</td>

    <td>Maria Anders</td>

    <td>Germany</td>

  </tr>

</table>
```



# Summary

- Intro to HTML
- Common HTML elements
- Basic Layout / Template of an HTML Page
- HTML Tags and Elements
- Attributes



# Resources

- W3 school

أكاديمية طويق  
TUWAIQ ACADEMY

