



Formação Power BI Analyst

Desafio de projeto da DIO

Sales Report

Selecione a data

01/09/2013



01/12/2014



118,73 Mi

Total de Vendas

1,13 Mi

Unidades Vendidas

9,21 Mi

Soma de Discounts

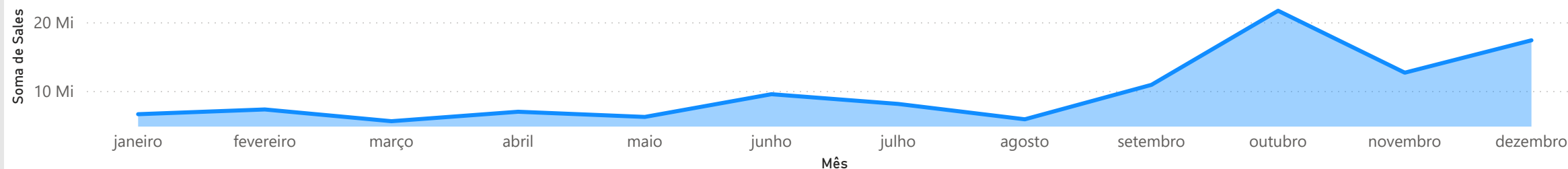
9,21 Mi

Soma de Discounts

101,83 Mi

Soma de COGS

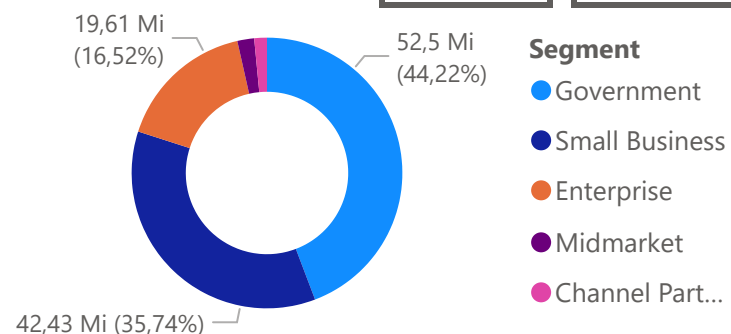
Soma de Sales por Mês



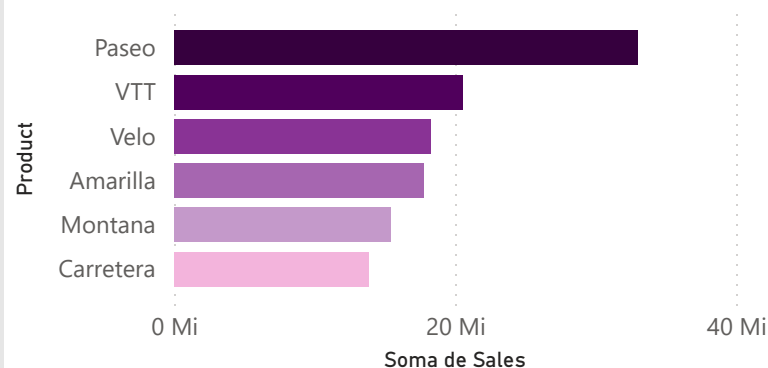
Sales x Segment - pie

Bar Chart

Pie Chart




Soma de Sales por Product



Soma de Sales por Country - treemap

Tree Chart

Map Chart





Formação Power BI Analyst

Desafio de projeto da DIO

Report de Lucro Detalhado

Ano

2013

2014

Ano

2014

Country

Soma de Profit
16.893.702,26

2013
3.878.464,51

2014
13.015.237,75

Canada
2.725.557,11

France
2.969.688,61

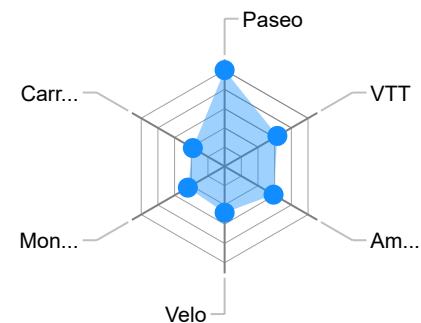
Germany
2.562.169,35

Mexico
2.314.852,85

United States of Ameri...
2.442.969,84

Soma de Profit por Product

Axis ● Soma de Profit



Soma de Profit por Segment

Government

Small Business

Channel...

M...

Soma de Profit por Trimestre

● Aumentar ● Diminuir ● Total

