

Patient Overview Dashboard

Patients

40.28K

Waiting Time

45.32

Patients

3.79

Date

1/1/2018

12/1/2018

City

☐ Carlsbad

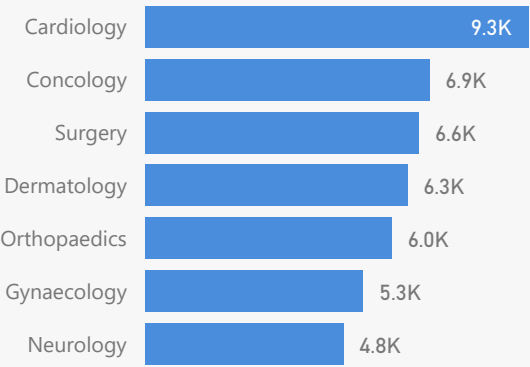
☐ Chula Vista

☐ El Cajon

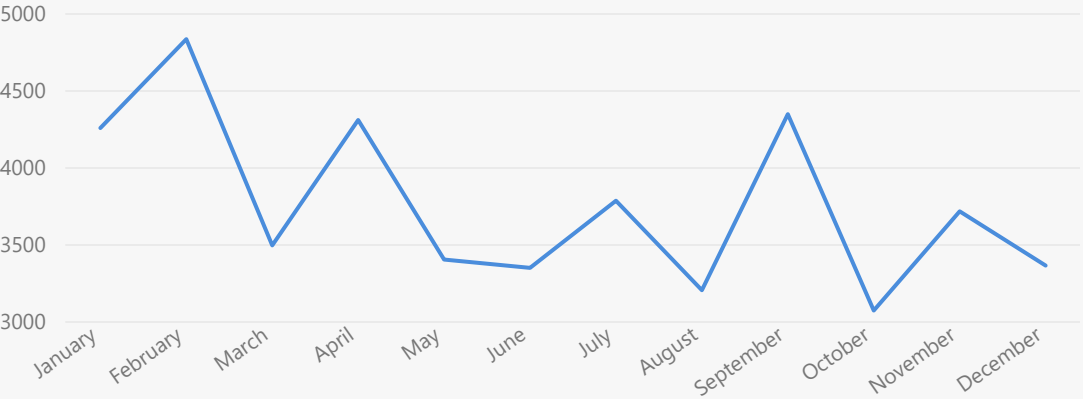
☐ Escondido

☐ Oceanside

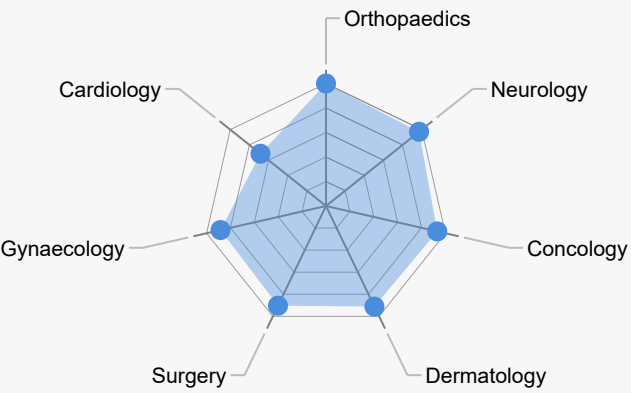
Patients by Area



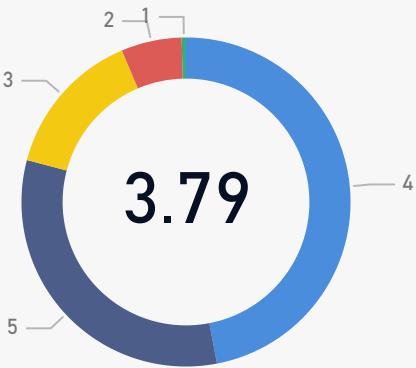
Patients by Month



WaitingTime by Area



Patient Satisfaction



Area	Patient Total	Average of Satisfaction	Average of WaitingTime
Cardiology	9261	4.09	35.17
Gynaecology	5257	3.78	45.41
Surgery	6616	3.76	46.44
Dermatology	6337	3.76	46.87
Concology	6866	3.76	47.90
Neurology	4792	3.75	49.97
Orthopaedics	5958	3.45	51.41
Total	45087	3.79	45.32

Total Patient by City

