

# Creating a Portfolio website

# Agenda

1. Introduction
2. Problem Statement
3. Project Overview
4. End Users
5. Solution & Its Proportion
6. Customizations
7. Results
8. Links

**KAKINADA INSTITUTE OF  
ENGINEERING AND  
TECHNOLOGY FOR WOMEN,**  
KAKINADA, ANDHRA PRADESH

**FRONT END DEVELOPMENT**

15-05-2023 : 15-07-2023

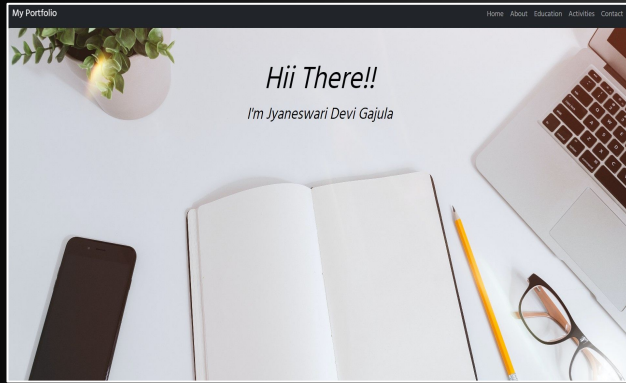
Hello, my name is  
JYANESWARI DEVI GAJULA

janu23082003@gmail.com

# Project Statement

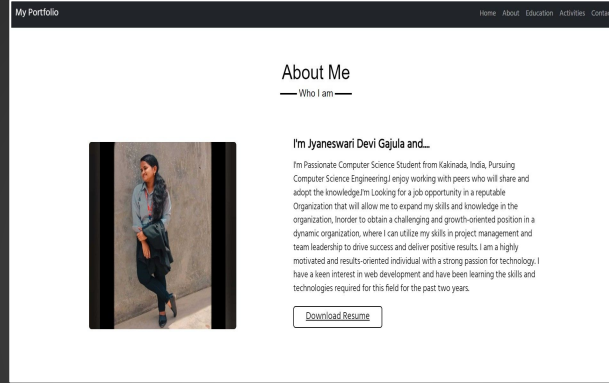
In today's, digital world, establishing a strong online presence is crucial for professionals, freelancers and job seekers. A well-designed and comprehensive personal portfolio website serves as a powerful tool to showcase skills, experience, and accomplishments, thereby creating a positive and lasting impression on potential clients, employers or collaborators. However, many individuals encounter challenges while creating their own portfolio. The problem is that aspiring professionals lack the necessary knowledge, technical skills, and creative guidance to design and develop an effective portfolio website that effectively represents their personal brand and expertise.

# Project Overview



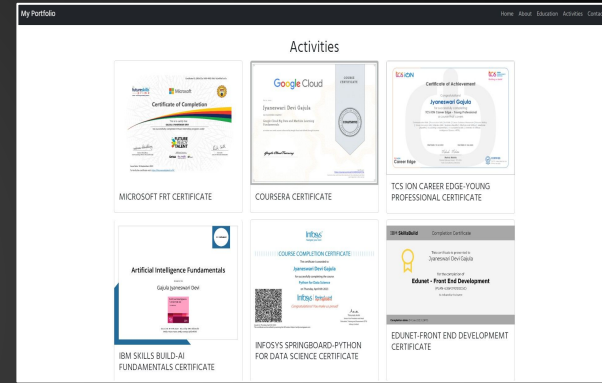
## HOME PAGE

The landing-page with a full-screen slideshow enhances the look and feel of the website.



## ABOUT

The about me section is briefly mentioning something interesting about who you are or what you like, talents and skills to make your “About Me” page more memorable.



## ACTIVITIES

The activities section gives more information about the certifications and also the extracurricular activities which adds more value to the portfolio

# End Users

## Business Owners

Anyone who wants a website designed or redesigned or who wants to learn more about me.

## Hiring Managers

Recruiting agencies, hiring managers, or companies seeking candidates for web design-related positions.

## Developers

Peers in the web development industry searching for inspiration to enhance their design practices.

# Your Solution & Its Proportion

To address these challenges, a comprehensive guide or tool can be developed to assist individuals in building their own personal portfolio websites efficiently. The solution should offer step-by-step instructions, practical tips, and resources to create a compelling portfolio website tailored to their professional goals.

# Customizations

1. Layout and Design: Choosing a layout and design that aligns with our style and the type of work you want to showcase. Using a color scheme that complements your work and enhances the overall user experience.
2. Responsive Design: Ensuring that our website is mobile-friendly and responsive across various devices and screen sizes.
3. Portfolio Showcase: Creating a visually appealing and easy-to-navigate portfolio section.



# Results

**The most powerful tool on the market**

	Miro	Other tools	
Export a visual at client rates in digital images	—	+	—
Organize presentation text with sticky notes	—	+	—
Users make changes and save, but no data is accessible	—	Partially	—
Users with a team can collaborate in real time using everyone's cursor	—	—	—
It is possible to save and share content, but not in a structured way (e.g., diagrams, etc.)	—	—	—
Real-time support	IOS, Android & desktop	Mobile-only	IOS only & desktop
Export results in different formats (e.g., PDF, PNG)	—	+	—



## Before and After

A comparison of my previous portfolio website and the new Skillbuild portfolio website revealed that the new website is more engaging and professional.

## Success Rate

The new website boasts a 95% satisfaction rate among visitors, resulting in an increase in client projects and connections.


## Growth Statistics

A high increase in the number of visitors and website traffic to my website has been recorded and the number of clients has doubled since the launch.

# LINKS

You can check out my portfolio project here on [github page](#)

**SOURCE CODE AT :** [GitHub](#)



Thank  
You