

Credit Card Transaction Report

Revenue

55M

Total Interest

8M

Amount

45M

Count

656K

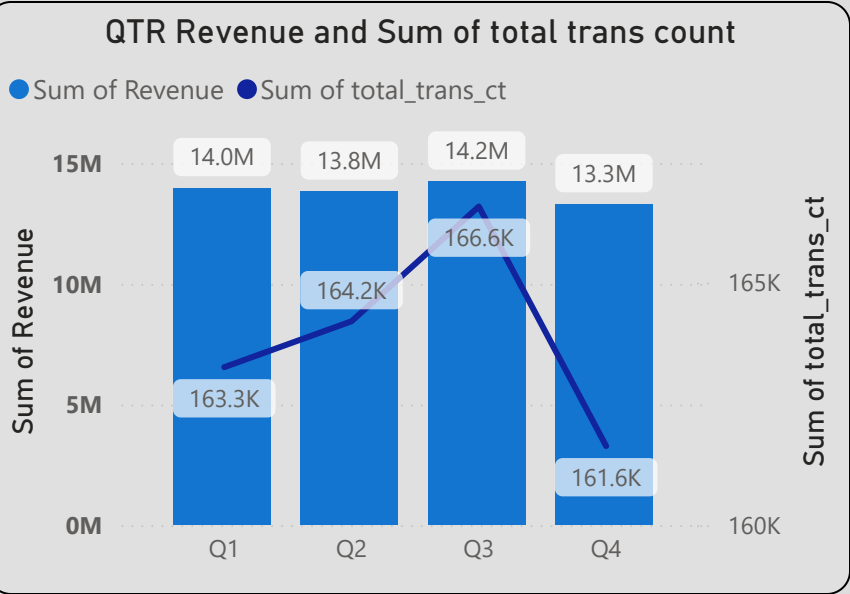
card_category	Sum of Revenue	Sum of total_trans_amt	Sum of interest_earned
Blue	46139398	36957875	6495888
Silver	5586332	4586746	812081
Gold	2454072	2024078	373784
Platinum	1135608	953314	161629
Total	55315410	44522013	7843382

Q4

Q3

Q2

Q1



week_start_date

▼

All

▼

F

M

Silver

Blue

Gold

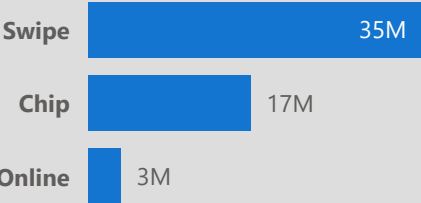
Platinum

Med

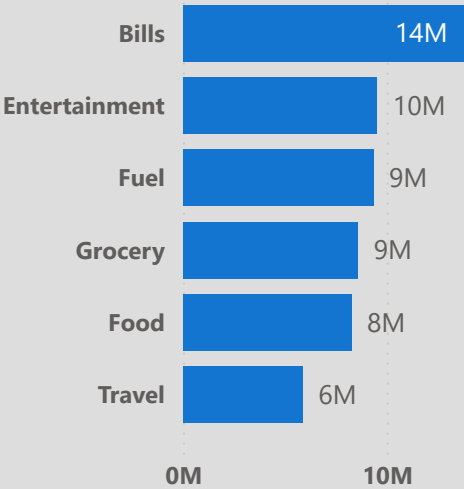
Low

high

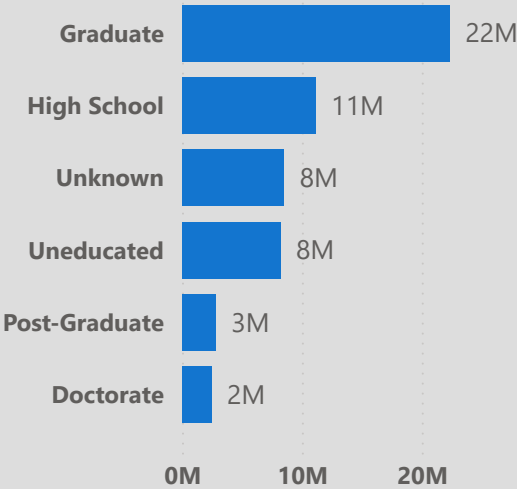
Revenue by Use Chip



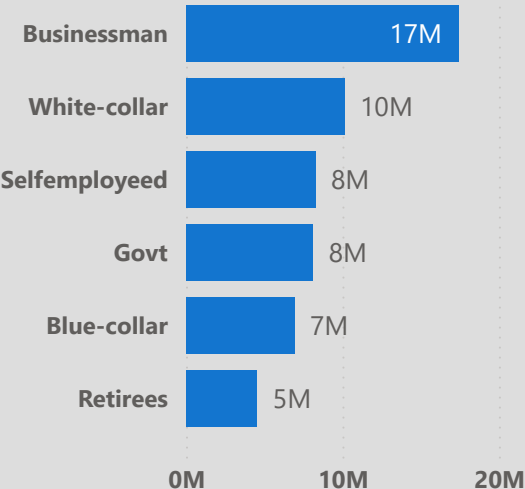
Revenue by exp_type



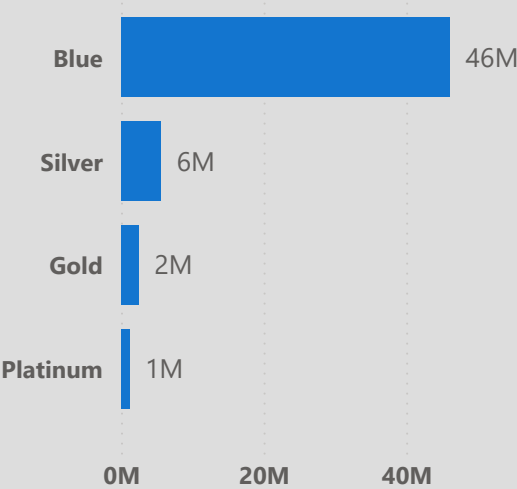
Revenue by Education



Revenue by Customer Job



Revenue by Acq Category



Credit Card Customer Report

Revenue

55M

Total Interest

8M

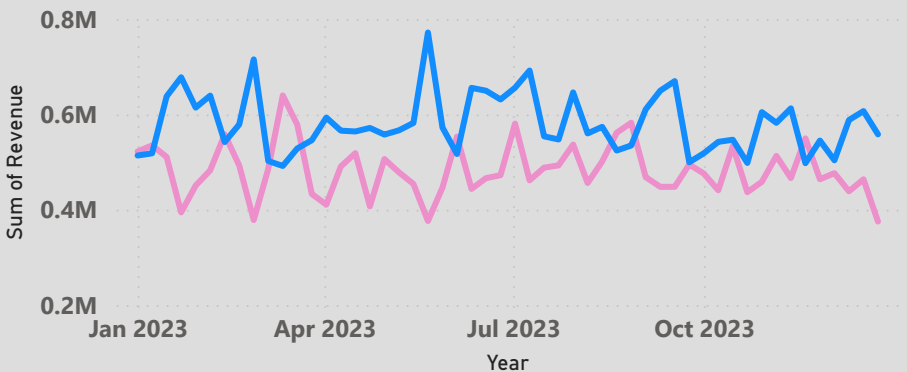
Income

576M

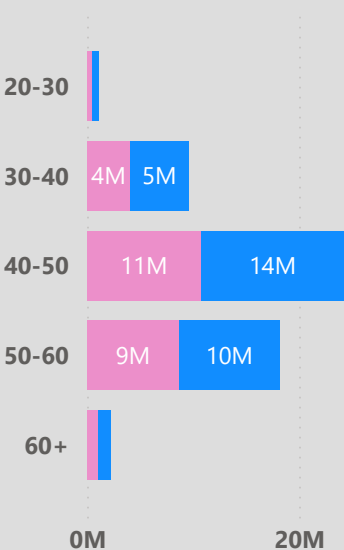
CSS

3.19

Revenue by week



Revenue by Age Group



week_start_date

All

M

30M

F

25M

Swipe

Online

Chip

Silver

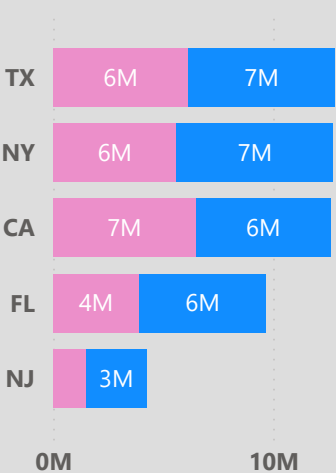
Blue

Gold

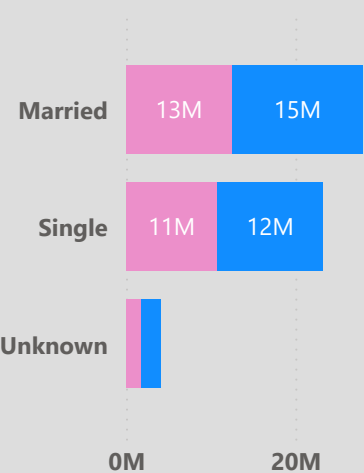
Platinum

customer_job	Sum of interest_earned	Sum of Revenue	Sum of income
Blue-collar	952801	6904279	72262158
Businessman	2539390	17387832	186959919
Govt	1160016	8111701	88773989
Retirees	630359	4535184	48675030
Selfemployeed	1119742	8261758	75313288
White-collar	1441074	10114656	103930055
Total	7843382	55315410	575914439

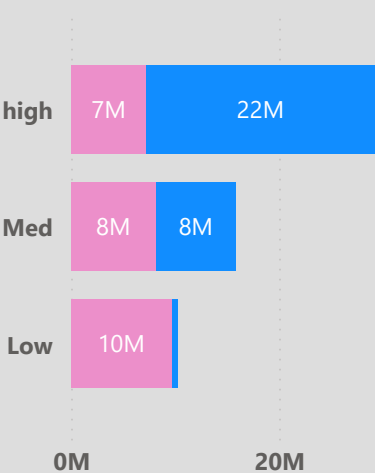
Top 5 State



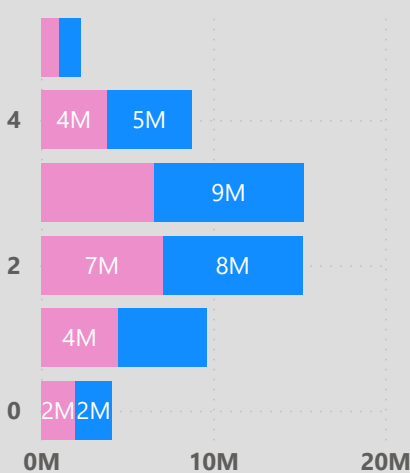
Revenue by Martial Status



Revenue by Income Group



Revenue by Dependent



Revenue by Education

