

BANK LOAN REPORT | SUMMARY



Summary

Overview

Details

STATE

All

GRADE

All

PURPOSE

All

Total Loan Applications

38.6K

MTD

4.3K

MOM

6.9%

Total Funded Amount

\$435.8M

MTD

\$54.0M

MOM

13.0%

Total Amount Received

\$473.1M

MTD

\$58.1M

MOM

15.8%

Avg Interest Rate

12.0%

MTD

12.4%

MOM

3.5%

Avg DTI

13.3%

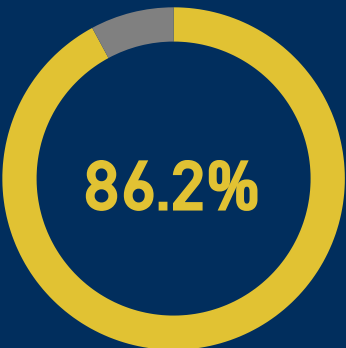
MTD

13.7%

MOM

2.7%

GOOD LOAN ISSUED



Good Loan Applications

\$33.2K

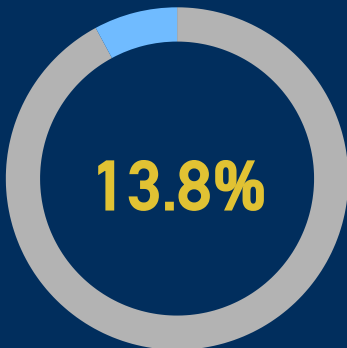
Good Loan Funded Amount

\$370.2M

Good Loan Received Amount

\$435.8M

BAD LOAN ISSUED



Bad Loan Applications

\$5.3K

Bad Loan Funded Amount

\$65.5M

Bad Loan Received Amount

\$37.3M

LOAN STATUS

loan_status	Total Loan Applications	Total Funded Amount	Total Amount Recieved	MTD Funded Amount	MTD Total Amount Recieved	Avg Interest Rate	Avg DTI
Charged Off	5333	\$6,55,32,225	\$3,72,84,763	\$87,32,775	\$53,24,211	13.88%	14.00%
Current	1098	\$1,88,66,500	\$2,41,99,914	\$39,46,625	\$49,34,318	15.10%	14.72%
Fully Paid	32145	\$35,13,58,350	\$41,15,86,256	\$4,13,02,025	\$4,78,15,851	11.64%	13.17%
Grand Total	38576	\$43,57,57,075	\$47,30,70,933	\$5,39,81,425	\$5,80,74,380	12.05%	13.33%



Summary

Overview

Details

SELECT MEASURE

Total Amount Recieved

STATE

All

GRADE

All

GOOD VS BAD

All

BANK LOAN REPORT | OVERVIEW

Total Loan Applications

38.6K

MTD

4.3K

MOM

6.9%

Total Funded Amount

\$435.8M

MTD

\$54.0M

MOM

13.0%

Total Amount Received

\$473.1M

MTD

\$58.1M

MOM

15.8%

Avg Interest Rate

12.0%

MTD

12.4%

MOM

3.5%

Avg DTI

13.3%

MTD

13.7%

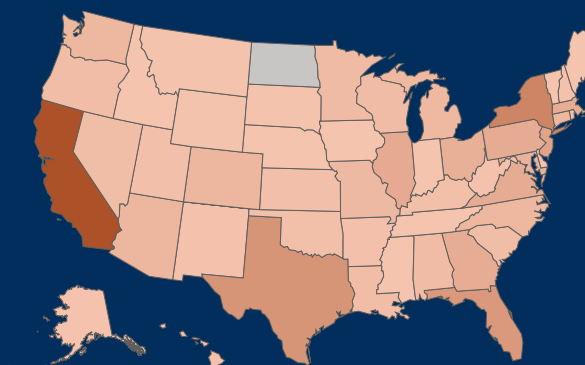
MOM

2.7%

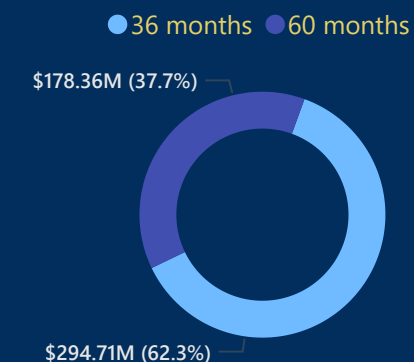
Total Amount Recieved by Month



Total Amount Recieved by State



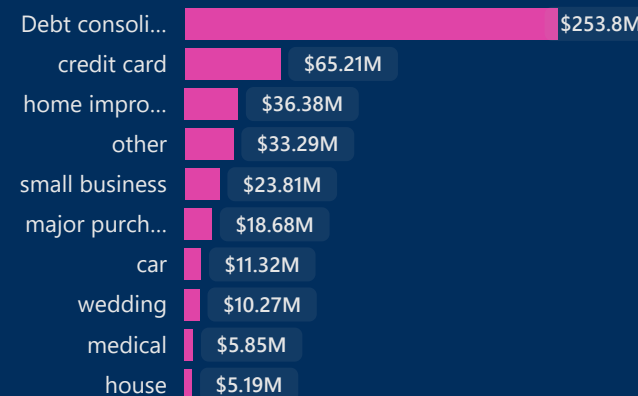
Total Amount Recieved by Term




Total Amount Recieved by Employee Length



Total Amount Recieved by Purpose



Total Amount Recieved by Home Ownership





BANK LOAN REPORT | DETAILS

Total Loan Applications

38.6K

MTD

MOM

4.3K

6.9%

Total Funded Amount

\$435.8M

MTD

MOM

\$54.0M

13.0%

Total Amount Received

\$473.1M

MTD

MOM

\$58.1M

15.8%

Avg Interest Rate

12.0%

MTD

MOM

12.4%

3.5%

Avg DTI

13.3%

MTD

MOM

13.7%

2.7%

Summary

Overview

Details

STATE

All



GRADE

All



GOOD VS BAD

All



ID	Purpose	Home Ownership	Grade	Sub Grade	Total Funded Amount	Interest Rate	Installment	Total Amount Recieved
61390	credit card	MORTGAGE	A	A5	\$4,000	0.08	125.13	\$4,452
67503	Debt consolidation	MORTGAGE	A	A4	\$10,000	0.09	316.11	\$11,280
68163	small business	MORTGAGE	A	A3	\$3,000	0.07	92.82	\$3,342
68381	Debt consolidation	RENT	A	A5	\$6,625	0.09	209.54	\$7,542
69001	credit card	MORTGAGE	A	A5	\$15,000	0.09	476.58	\$17,136
69251	other	MORTGAGE	A	A3	\$6,000	0.08	188.02	\$6,784
69828	other	OWN	A	A5	\$15,000	0.09	474.42	\$17,208
69990	credit card	RENT	A	A5	\$15,500	0.08	484.85	\$17,438
84918	other	MORTGAGE	A	A2	\$5,000	0.07	155.38	\$5,200
88854	house	RENT	A	A2	\$5,000	0.07	155.38	\$5,174
90376	other	MORTGAGE	A	A2	\$5,000	0.07	155.38	\$5,174
90395	Debt consolidation	MORTGAGE	A	A4	\$5,000	0.08	156.84	\$5,272
90966	home improvement	MORTGAGE	A	A2	\$5,000	0.07	155.38	\$5,174
92187	home improvement	MORTGAGE	A	A4	\$2,500	0.08	78.42	\$2,823
92440	vacation	MORTGAGE	A	A2	\$5,000	0.07	155.38	\$5,594
92507	credit card	OWN	A	A2	\$5,000	0.07	155.38	\$5,594
92676	home improvement	MORTGAGE	A	A4	\$5,000	0.08	156.84	\$5,646
93061	Debt consolidation	MORTGAGE	A	A2	\$5,000	0.07	155.38	\$5,594
96844	credit card	MORTGAGE	A	A5	\$5,300	0.08	167.02	\$6,013