



INSURANCE RISK & CLAIMS ANALYSIS

Select Measures

Total_Claim_Amount

Total_Policies

37542

Total_Claim_Amount


\$187.8M

Average of Claim Freq

0.5

Avg_Claim_Amount

\$5.0K



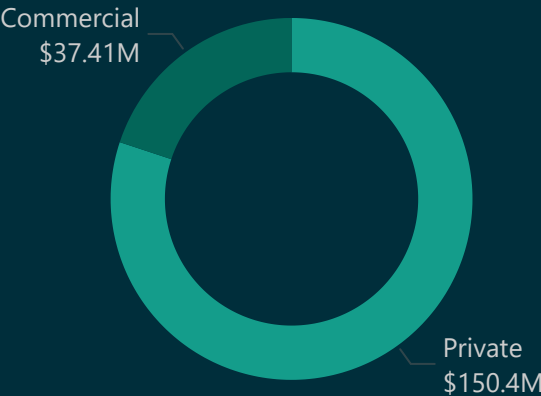
Male_Count

18.7K

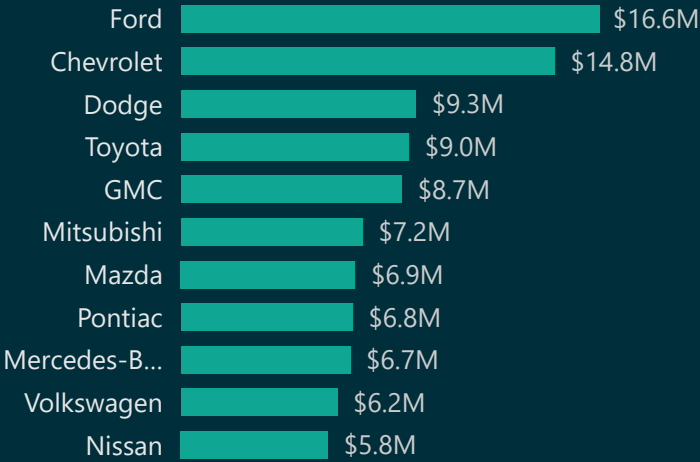
Female_Count

18.8K

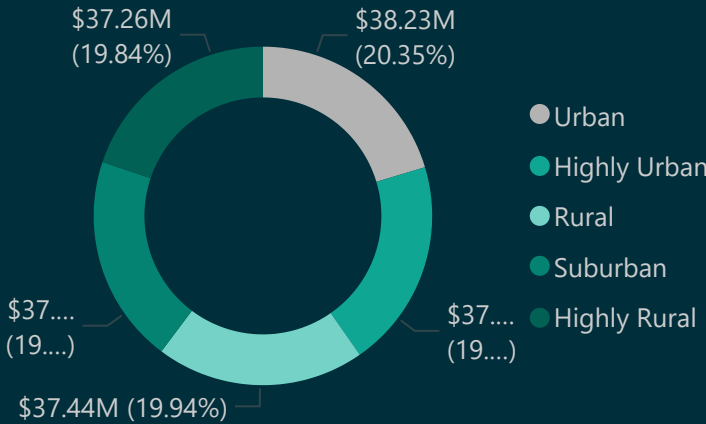
Total_Claim_Amount by Car Use



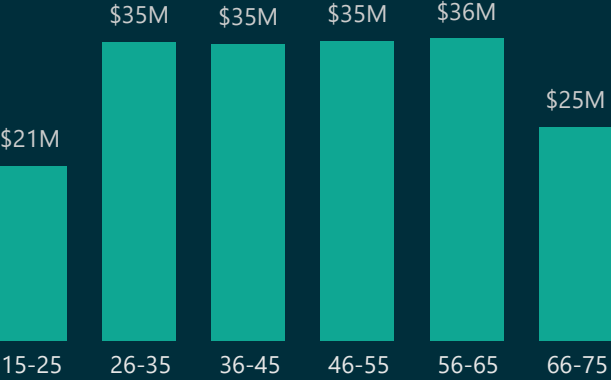
Total_Claim_Amount by Car Make



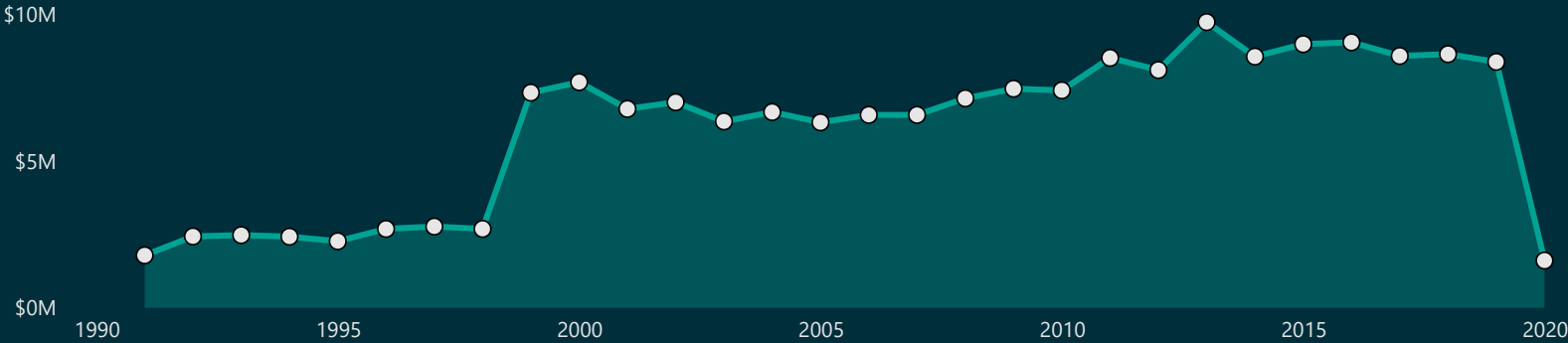
Total_Claim_Amount by Coverage Zone



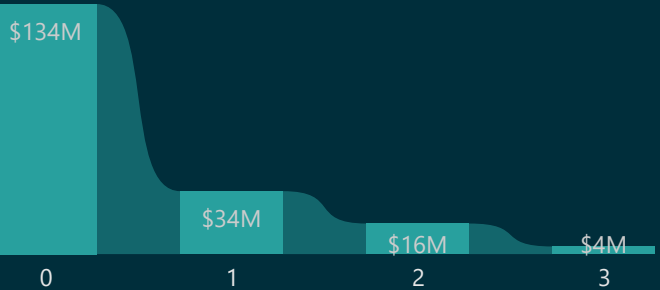
Total_Claim_Amount by Age_Group



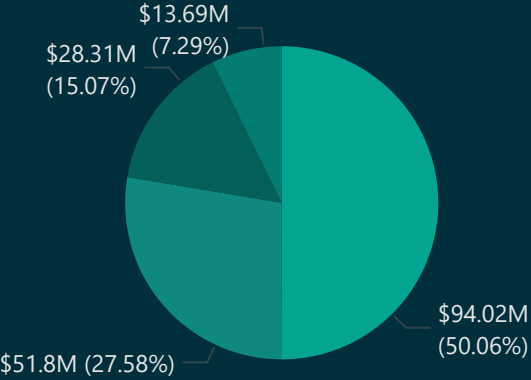
Total_Claim_Amount by Car Year



Total_Claim_Amount by Kids Driving



Total_Claim_Amount by Education



Claim Amount By Education & Marital Status

Education	Divorced	Married	Seperated	Single
Bachelors	\$16.5M	\$31.1M	\$7.7M	\$38.7M
High School	\$2.9M	\$5.2M	\$3.5M	\$40.2M
Masters	\$4.6M	\$9.5M	\$2.2M	\$11.9M
PhD	\$2.3M	\$4.8M	\$1.1M	\$5.5M
Total	\$26.4M	\$50.6M	\$14.5M	\$96.3M