



A Formal Specification of the Cardano Ledger

Deliverable SL-D5

Jared Corduan <jared.corduan@iohk.io>

Polina Vinogradova <polina.vinogradova@iohk.io>

Matthias GÜdemann <matthias.gudemann@iohk.io>

Project: Shelley Ledger

Type: Deliverable

Due Date: 15th October 2019

Responsible team: Formal Methods Team

Editor: Jared Corduan, IOHK

Team Leader: Philipp Kant, IOHK

Version 0.2
8th October 2019

Dissemination Level		
PU	Public	
CO	Confidential, only for company distribution	
DR	Draft, not for general circulation	✓

Contents

1	Introduction	2
2	Notation	3
3	Cryptographic primitives	5
4	Addresses	8
5	Protocol Parameters	10
5.1	Updatable Protocol Parameters	10
5.2	Global Constants	10
6	Transactions	13
7	Update Proposal Mechanism	16
7.1	Protocol Parameter Update Proposals	16
8	UTxO	19
8.1	UTxO Transitions	19
8.2	Deposits and Refunds	24
8.3	Witnesses	25
9	Delegation	28
9.1	Delegation Definitions	28
9.2	Delegation Transitions	31
9.3	Delegation Rules	33
9.4	Stake Pool Rules	37
9.5	Delegation and Pool Combined Rules	39
10	Ledger State Transition	42
11	Rewards and the Epoch Boundary	45
11.1	Overview of the Reward Calculation	45
11.2	Helper Functions and Accounting Fields	46
11.3	Stake Distribution Calculation	46
11.4	Snapshot Transition	48
11.5	Pool Reaping Transition	50
11.6	Protocol Parameters Update Transition	52
11.7	Complete Epoch Boundary Transition	55
11.8	Rewards Distribution Calculation	57
11.9	Reward Update Calculation	61
12	Blockchain layer	65
12.1	Verifiable Random Functions (VRF)	65
12.2	Block Definitions	66
12.3	MIR Transition	68
12.4	New Epoch Transition	68
12.5	Tick Nonce Transition	73
12.6	Update Nonce Transition	73
12.7	Reward Update Transition	74
12.8	Chain Tick Transition	75
12.9	Operational Certificate Transition	77

12.10	Verifiable Random Function	78
12.11	Overlay Schedule	80
12.12	Protocol Transition	84
12.13	Block Body Transition	86
12.14	Chain Transition	88
12.15	Byron to Shelley Transition	92
13	Software Updates	95
14	Transition Rule Dependencies	96
15	Properties	98
15.1	Header-Only Validation	98
15.2	Validity of a Ledger State	100
15.3	Ledger Properties	100
15.4	Ledger State Properties for Delegation Transitions	102
15.5	Ledger State Properties for Staking Pool Transitions	103
15.6	Properties of Numerical Calculations	104
16	Non-Integral Calculations	106
16.1	Types of Non-Integral Calculations	106
16.2	Implementation of Non-Integer Calculations	106
16.2.1	Function Simplification	106
16.2.2	Properties of Function Approximation	107
17	Leader Value Calculation	108
17.1	Computing the leader value	108
17.2	Node eligibility	108
	References	109
A	Cryptographic Details	110
A.1	Hashing	110
A.2	Addresses	110
A.3	KES	110
A.4	VRF	110
B	Binary Address Format	110
B.1	Header, first nibble	110
B.2	Header, second nibble	111
B.3	Header, examples	111
B.4	Payloads	111
C	Bootstrap Witnesses	111
C.1	Bootstrap Witnesses CBOR Specification	111
C.2	Bootstrap Address ID Recovery	112
D	CBOR Serialization Specification	112
E	Implementation of txSize	112
F	Proofs	112

List of Figures

1	Positioning of this Deliverable (outlined in red).	vi
2	Non-standard map operators	4
3	Cryptographic definitions	5
4	KES Cryptographic definitions	6
5	Multi-signature via Native Scripts	7
6	Definitions used in Addresses	9
7	Definitions Used in Protocol Parameters	11
8	Global Constants	12
9	Helper functions for the Protocol Parameters	12
10	Definitions used in the UTxO transition system	14
11	Helper Functions for Transaction Inputs	15
12	Protocol Parameter Update Transition System Types	17
13	Protocol Parameter Update Inference Rules	18
14	Functions used in UTxO rules	20
15	UTxO transition-system types	21
16	UTxO inference rules	23
17	Functions used in Deposits - Refunds	24
18	Functions used in witness rule	26
19	UTxO with witness transition-system types	27
20	UTxO with witnesses inference rules	27
21	Delegation Definitions	30
22	Delegation Transitions	32
23	Delegation Inference Rules	35
24	Move Instantaneous Rewards Inference Rule	36
25	Pool Inference Rule	38
26	Delegation and Pool Combined Transition Type	39
27	Delegation and Pool Combined Transition Rules	40
28	Delegation sequence transition type	40
29	Delegation sequence rules	41
30	Ledger transition-system types	42
31	Ledger inference rule	43
32	Ledger Sequence transition-system types	44
33	Ledger sequence rules	44
34	Helper Functions used in Rewards and Epoch Boundary	46
35	Accounting fields	46
36	Epoch definitions	47
37	Stake Distribution Function	47
38	Snapshot transition-system types	48
39	Snapshot Inference Rule	49
40	Pool Reap Transition	50
41	Pool Reap Inference Rule	51
42	New Proto Param transition-system types	52
43	New Proto Param Inference Rule	54
44	Epoch transition-system types	55
45	Epoch Inference Rule	56
46	Functions used in the Reward Calculation	57
47	Functions used in the Reward Splitting	58
48	The Reward Calculation	60
49	Preservation of Value	61
50	Rewards Update type	61

51	Reward Update Creation	63
52	Reward Update Application	64
53	VRF definitions	65
54	Block Definitions	67
55	MIR transition-system types	68
56	MIR rules	70
57	NewEpoch transition-system types	71
58	New Epoch rules	72
59	Tick Nonce rules	73
60	UpdNonce transition-system types	74
61	Update Nonce rules	74
62	Reward Update transition-system types	74
63	Reward Update rules	75
64	Tick transition-system types	76
65	Tick rules	76
66	OCert transition-system types	77
67	OCert rules	78
68	Overlay transition-system types	81
69	Overlay rules	82
70	Protocol transition-system types	84
71	Protocol rules	85
72	BBody transition-system types	86
73	BBody rules	87
74	Chain transition-system types	89
75	Helper Functions used in the CHAIN transition	90
76	Chain rules	91
77	Initial Shelley States	93
78	Byron to Shelley State Transtition	94
79	STS Rules, Sub-Rules and Dependencies	97
80	Chain-Head rules	98
81	Definitions and Functions for Valid Ledger State	100
82	Definitions and Functions for Stake Delegation in Ledger States	102

Change Log

Rev.	Date	Who	Team	What
1	2019/10/08	Jared Cord- uan, Polina Vinogradova and Matthias Güdemann	FM (IOHK)	Initial version (0.1).
2	2019/10/08	Kevin Hammond	FM (IOHK)	Added cover page.

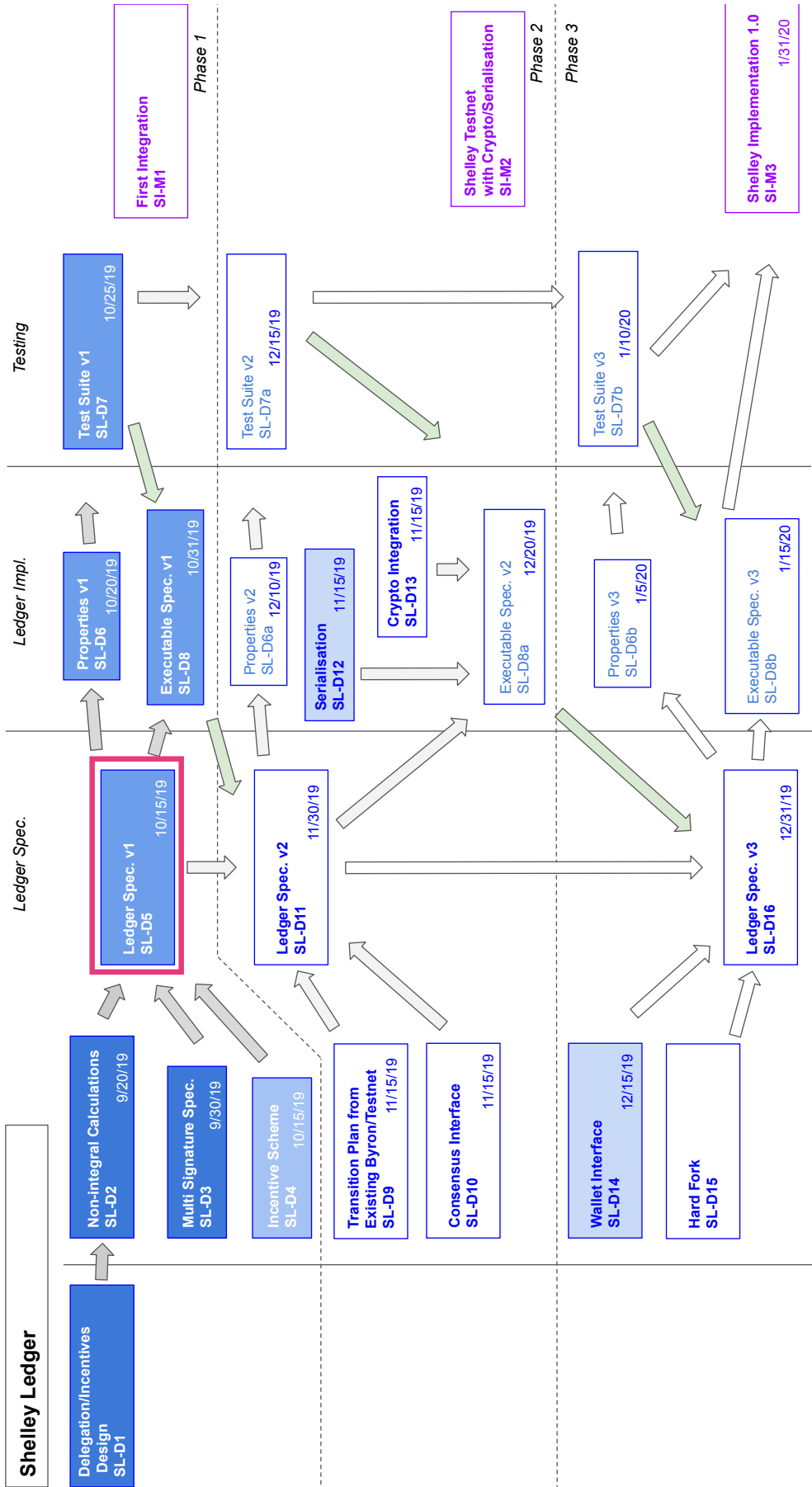


Figure 1: Positioning of this Deliverable (outlined in red).

A Formal Specification of the Cardano Ledger

Jared Corduan
jared.corduan@iohk.io

Polina Vinogradova
polina.vinogradova@iohk.io

Matthias GÜdemann
matthias.gudemann@iohk.io

September 17, 2020

Abstract

This document provides a formal specification of the Cardano ledger for use in the upcoming Shelley implementation. It is intended to underpin a Haskell executable specification that will be the basis of the initial Shelley release, and represents a core design and quality assurance document. It will be used to define properties and tests, and to provide the basis for strong formal assurance using mathematical proof techniques. The document defines the rules for extending the ledger with transactions that will affect both UTxO and stake delegation. Key properties that have been identified include the preservation of balances, absence of double spend, stakepool registration, and reward splitting.

List of Contributors

Nicolás Arqueros, Nicholas Clarke, Duncan Coutts, Ruslan Dudin, Sebastien Guillemot, Kevin Hammond, Vincent Hanquez, Ru Horlick, Michael Hueschen, Yun Lu, Philipp Kant, Jean-Christophe Mincke, Damian Nadales, Nicolas Di Prima.

1 Introduction

This document is a formal specification of the functionality of the ledger on the blockchain. This includes the blockchain layer determining what is a valid block, but does not include any concurrency issues such as chain selection. The details of the background and the larger context for the design decisions formalized in this document are presented in [SL-D1].

In this document, we present the most important properties that any implementation of the ledger must have. Specifically, we model the following aspects of the functionality of the ledger on the blockchain:

Preservation of value Every coin in the system must be accounted for, and the total amount is unchanged by every transaction and epoch change. In particular, every coin is accounted for by exactly one of the following categories:

- Circulation (UTxO)
- Deposit pot
- Fee pot
- Reserves (monetary expansion)
- Rewards (account addresses)
- Treasury

Witnesses Authentication of parts of the transaction data by means of cryptographic entities (such as signatures and private keys) contained in these transactions.

Delegation Validity of delegation certificates, which delegate block-signing rights.

Stake Staking rights associated to an address.

Rewards Reward calculation and distribution.

Updates The update mechanism for Shelley protocol parameters and software.

While the blockchain protocol is a reactive system that is driven by the arrival of blocks causing updates to the ledger, the formal description is a collection of rules that compose a static description of what a *valid ledger* is. A valid ledger state can only be reached by applying a sequence of inference rules and any valid ledger state is reachable by applying some sequence of these rules. The specifics of the semantics we use to define and apply the rules we present in this document are explained in detail in [FM-TR-2018-01] (this document will really help the reader's understanding of the contents of this specification).

The structure of the rules that we give here is such that their application is deterministic. That is, given a specific initial state and relevant environmental constants, there is no ambiguity about which rule should be applied at any given time (i.e. which state transition is allowed to take place). This property ensures that the specification is totally precise — no choice is left to the implementor and any two implementations must behave the same when it comes to deciding whether a block is valid.

2 Notation

The transition system is explained in [\[FM-TR-2018-01\]](#).

Powerset Given a set X , $\mathbb{P} X$ is the set of all the subsets of X .

Sequences Given a set X , X^* is the set of sequences having elements taken from X . The empty sequence is denoted by ϵ . Given a sequence Λ , $\Lambda;x$ is the sequence that results from appending $x \in X$ to Λ .

Functions $A \rightarrow B$ denotes a **total function** from A to B . Given a function f we write $f a$ for the application of f to argument a .

Inverse Image Given a function $f : A \rightarrow B$ and $b \in B$, we write $f^{-1} b$ for the **inverse image** of f at b , which is defined by $\{a \mid f a = b\}$.

Maps and partial functions $A \mapsto B$ denotes a **partial function** from A to B , which can be seen as a map (dictionary) with keys in A and values in B . Given a map $m \in A \mapsto B$, notation $a \mapsto b \in m$ is equivalent to $m a = b$. The \emptyset symbol is also used to represent the empty map as well.

Map Operations Figure 2 describes some non-standard map operations.

Relations A relation on $A \times B$ is a subset of $A \times B$. Both maps and functions can be thought of as relations. A function $f : A \rightarrow B$ is a relation consisting of pairs $(a, f(a))$ such that $a \in A$. A map $m : A \mapsto B$ is a relation consisting of pairs (a, b) such that $a \mapsto b \in m$. Given a relation R on $A \times B$, we define the inverse relation R^{-1} to be all pairs (b, a) such that $(a, b) \in R$. Similarly, given a function $f : A \rightarrow B$ we define the inverse relation f^{-1} to consist of all pairs $(f(a), a)$. Finally, given two relations $R \subseteq A \times B$ and $S \subseteq B \times C$, we define the composition $R \circ S$ to be all pairs (a, c) such that $(a, b) \in R$ and $(b, c) \in S$ for some $b \in B$.

Option type An option type in type A is denoted as $A^? = A + \diamond$. The A case corresponds to the case when there is a value of type A and the \diamond case corresponds to the case when there is no value.

:= We abuse the $:=$ symbol here to mean propositional equality. In the style of semantics we use in this formal spec, definitional equality is not needed. It is meant to make the spec easier to read in the sense that each time we use it, we use a fresh variable as shorthand notation for an expression, e.g. we write

$$s := slot + \text{StabilityWindow}$$

Then, in subsequent expressions, it is more convenient to write simply s . It is not meant to shadow variables, and if it does, there is likely a problem with the rules that must be addressed.

In Figure 2, we specify the notation that we use in the rest of the document.

$set \triangleleft map = \{k \mapsto v \mid k \mapsto v \in map, k \in set\}$	domain restriction
$set \not\triangleleft map = \{k \mapsto v \mid k \mapsto v \in map, k \notin set\}$	domain exclusion
$map \triangleright set = \{k \mapsto v \mid k \mapsto v \in map, v \in set\}$	range restriction
$map \not\triangleright set = \{k \mapsto v \mid k \mapsto v \in map, v \notin set\}$	range exclusion
$A \triangle B = (A \setminus B) \cup (B \setminus A)$	symmetric difference
$M \underline{\cup} N = (\text{dom } N \not\triangleleft M) \cup N$	union override right
$M \overline{\cup} N = M \cup (\text{dom } M \not\triangleleft N)$	union override left
$M \cup_+ N = (M \triangle N) \cup \{k \mapsto v_1 + v_2 \mid k \mapsto v_1 \in M \wedge k \mapsto v_2 \in N\}$	union override plus (for monoidal values)

Figure 2: Non-standard map operators

3 Cryptographic primitives

Figure 3 introduces the cryptographic abstractions used in this document. We begin by listing the abstract types, which are meant to represent the corresponding concepts in cryptography. Their exact implementation remains open to interpretation and we do not rely on any additional properties of public key cryptography that are not explicitly stated in this document. The types and rules we give here are needed in order to guarantee certain security properties of the delegation process, which we discuss later.

The cryptographic concepts required for the formal definition of witnessing include public-private key pairs, one-way functions, signatures and multi-signature scripts. The constraint we introduce states that a signature of some data signed with a (private) key is only correct whenever we can verify it using the corresponding public key.

Abstract data types in this paper are essentially placeholders with names indicating the data types they are meant to represent in an implementation. Derived types are made up of data structures (i.e. products, lists, finite maps, etc.) built from abstract types. The underlying structure of a data type is implementation-dependent and furthermore, the way the data is stored on physical storage can vary as well.

Serialization is a physical manifestation of data on a given storage device. In this document, the properties and rules we state involving serialization are assumed to hold true independently of the storage medium and style of data organization chosen for an implementation. The type Ser denotes the serialized representation of a term of any serializable type.

Abstract types

$sk \in \text{SKey}$	private signing key
$vk \in \text{VKey}$	public verifying key
$hk \in \text{KeyHash}$	hash of a key
$\sigma \in \text{Sig}$	signature
$d \in \text{Ser}$	data
$\text{script} \in \text{Script}$	multi-signature script
$hs \in \text{ScriptHash}$	hash of a script

Derived types

$(sk, vk) \in \text{KeyPair}$	signing-verifying key pairs
-------------------------------	-----------------------------

Abstract functions

$\text{hashKey} \in \text{VKey} \rightarrow \text{KeyHash}$	hash a verification key
$\text{verify} \in \mathbb{P} (\text{VKey} \times \text{Ser} \times \text{Sig})$	verification relation
$\text{sign} \in \text{SKey} \rightarrow \text{Ser} \rightarrow \text{Sig}$	signing function
$\text{hashScript} \in \text{Script} \rightarrow \text{ScriptHash}$	hash a serialized script

Constraints

$$\forall (sk, vk) \in \text{KeyPair}, d \in \text{Ser}, \sigma \in \text{Sig} \cdot \text{sign } sk \ d = \sigma \implies (vk, d, \sigma) \in \text{verify}$$

Notation for serialized and verified data

$\llbracket x \rrbracket \in \text{Ser}$	serialised representation of x
$\mathcal{V}_{vk} \llbracket d \rrbracket_{\sigma} = \text{verify } vk \ d \ \sigma$	shorthand notation for verify

Figure 3: Cryptographic definitions

When we get to the blockchain layer validation, we will use key evolving signatures (KES)

according to the MMM scheme [MMM01]. This is another asymmetric key cryptographic scheme, also relying on the use of public and private key pairs. These signature schemes provide forward cryptographic security, meaning that a compromised key does not make it easier for an adversary to forge a signature that allegedly had been signed in the past. Figure 4 introduces the additional cryptographic abstractions needed for KES.

In KES, the public verification key stays constant, but the corresponding private key evolves incrementally. For this reason, KES signing keys are indexed by integers representing the step in the key's evolution. This evolution step parameter is also an additional parameter needed for the signing (denoted by sign_{ev}) and verification (denoted by $\text{verify}_{\text{ev}}$) functions.

Since the private key evolves incrementally in a KES scheme, the ledger rules require the pool operators to evolve their keys every time a certain number of slots have passed, as determined by the global constant SlotsPerKESPeriod .

<i>Abstract types</i>	
$sk \in \mathbb{N} \rightarrow \text{SKey}_{\text{ev}}$	private signing keys
$vk \in \text{VKey}_{\text{ev}}$	public verifying key
<i>Notation for evolved signing key</i>	
$sk_n = sk\ n$	n -th evolution of sk
<i>Derived types</i>	
$(sk_n, vk) \in \text{KeyPair}_{\text{ev}}$	signing-verifying key pairs
<i>Abstract functions</i>	
$\text{verify}_{\text{ev}} \in \mathbb{P}(\text{VKey} \times \mathbb{N} \times \text{Ser} \times \text{Sig})$	verification relation
$\text{sign}_{\text{ev}} \in (\mathbb{N} \rightarrow \text{SKey}_{\text{ev}}) \rightarrow \mathbb{N} \rightarrow \text{Ser} \rightarrow \text{Sig}$	signing function
<i>Constraints</i>	
$\forall n \in \mathbb{N}, (sk_n, vk) \in \text{KeyPair}_{\text{ev}}, d \in \text{Ser}, \sigma \in \text{Sig}.$ $\text{sign}_{\text{ev}}\ sk\ n\ d = \sigma \implies \text{verify}_{\text{ev}}\ vk\ n\ d\ \sigma$	
<i>Notation for verified KES data</i>	
$\mathcal{V}_{vk}^{\text{KES}} \llbracket d \rrbracket_{\sigma}^n = \text{verify}_{\text{ev}}\ vk\ n\ d\ \sigma$	shorthand notation for $\text{verify}_{\text{ev}}$

Figure 4: KES Cryptographic definitions

Figure 5 shows the types for multi-signature schemes. Multi-signatures effectively specify one or more combinations of cryptographic signatures which are considered valid. This is realized in a native way via a script-like DSL which allows for defining terms that can be evaluated. Multi-signature scripts is the only type of script (for any purpose, including output-locking) that exist in Shelley.

The terms form a tree like structure and are evaluated via the $\text{evalMultiSigScript}$ function. The parameters are a script and a set of key hashes. The function returns True when the supplied key hashes are a valid combination for the script, otherwise it returns False. The following are the four constructors that make up the multisignature script scheme:

RequireSig : the signature of a key with a specific hash is required;

RequireAllOf : signatures of all of the keys that hash to the values specified in the given list are required;

RequireAnyOf : a single signature is required, by a key hashing to one of the given values in the list (this constructor is redundant and can be expressed using **RequireMOF**);

RequireMOF : m of the keys with the hashes specified in the list are required to sign

MultiSig Type

$$\text{MSig} \subseteq \text{Script}$$

$$\begin{aligned} \text{msig} \in \text{MSig} = & \text{RequireSig KeyHash} \\ & \uplus \text{RequireAllOf [Script]} \\ & \uplus \text{RequireAnyOf [Script]} \\ & \uplus \text{RequireMOF } \mathbb{N} \text{ [Script]} \end{aligned}$$

Functions

$$\begin{aligned} \text{evalMultiSigScript} & \in \text{MSig} \rightarrow \mathbb{P} \text{ KeyHash} \rightarrow \text{Bool} \\ \text{evalMultiSigScript (RequireSig } hk) \text{ } vhs &= hk \in vhs \\ \text{evalMultiSigScript (RequireAllOf } ts) \text{ } vhs &= \forall t \in ts : \text{evalMultiSigScript } t \text{ } vhs \\ \text{evalMultiSigScript (RequireAnyOf } ts) \text{ } vhs &= \exists t \in ts : \text{evalMultiSigScript } t \text{ } vhs \\ \text{evalMultiSigScript (RequireMOF } m \text{ } ts) \text{ } vhs &= \\ & m \leq \Sigma ([\text{if (evalMultiSigScript } t \text{ } vhs) \text{ then 1 else 0} \mid t \leftarrow ts]) \end{aligned}$$

Figure 5: Multi-signature via Native Scripts

4 Addresses

Addresses are described in section 4.2 of the delegation design document [SL-D1]. The types needed for the addresses are defined in Figure 6. They all involve a credential, which is either a key or a multi-signature script. There are four types of UTxO addresses:

- Base addresses, $\text{Addr}_{\text{base}}$, containing the hash of a payment credential and the hash of a staking credential. Note that the payment credential hash is the hash of the key (or script) which has control of the funds at this address, i.e. is able to witness spending them. The staking credential controls the delegation decision for the Ada at this address (i.e. it is used for rewards, staking, etc.). The staking credential must be a (registered) delegation credential (see Section 9 for a discussion of the delegation mechanism).
- Pointer addresses, Addr_{ptr} , containing the hash of a payment credential and a pointer to a stake credential registration certificate.
- Enterprise addresses, $\text{Addr}_{\text{enterprise}}$, containing only the hash of a payment credential (and which have no staking rights).
- Bootstrap addresses, $\text{Addr}_{\text{bootstrap}}$, corresponding to the addresses in Byron, behaving exactly like enterprise addresses with a key hash payment credential.

Where a credential is either a key or a multi-signature script. Together, these four address types make up the Addr type, which will be used in transaction outputs in Section 8. The notations $\text{Credential}_{\text{pay}}$ and $\text{Credential}_{\text{stake}}$ do not represent distinct types. The subscripts are annotations indicating how the credential is being used.

Section 5.5.2 of [SL-D1] provides the motivation behind enterprise addresses and explains why one might forgo staking rights. Bootstrap addresses are needed for the Byron-Shelley transition in order to accommodate having UTxO entries from the Byron era during the Shelley era.

There are also subtypes of the address types which correspond to the credential being either a key hash (the *vkey* subtype) or a script hash (the *script* subtype). So for example $\text{Addr}_{\text{base}}^{\text{script}}$ is the type of base addresses which have a script hash as pay credential. This approach is used to facilitate expressing the restriction of the domain of certain functions to a specific credential type.

Note that for security, privacy and usability reasons, the staking (delegating) credential associated with an address should be different from its payment credential. Before the stake credential is registered and delegated to an existing stake pool, the payment credential can be used for transactions, though it will not receive rewards from staking. Once a stake credential is registered, the shorter pointer addresses can be generated.

Finally, there is an account style address Addr_{rwd} which contains the hash of a staking credential. These account addresses will only be used for receiving rewards from the proof of stake leader election. Appendix A of [SL-D1] explains this design choice. The mechanism for transferring rewards from these accounts will be explained in Section 8 and follows the approach outlined in the document [Zah18].

Note that, even though in the Cardano system, most of the accounting is UTxO-style, the reward addresses are a special case. Their use is restricted to only special cases (e.g. collecting rewards from them), outlined in the rules in Sections 8 and Section 11. For each staking credential, we use the function addr_{rwd} to create the reward address corresponding to the credential, or to access an existing one if it already exists. Note that addr_{rwd} uses the global constant NetworkId to attach a network ID to the given stake credential.

Base, pointer and enterprise addresses contain a payment credential which is either a key hash or a script hash. Base addresses contain a staking credential which is also either a key hash or a script hash.

5 Protocol Parameters

5.1 Updatable Protocol Parameters

The Shelley protocol parameters are listed in Figure 7. Some of the Shelley protocol parameters are common to the Byron era, specifically, the common ones are a , b , $maxTxSize$, and $maxHeaderSize$ (see the document [BL-D1]).

The type Ppm represents the names of the protocol parameters, and T_{ppm} is the type of the protocol parameter ppm . The type $PParams$ is a finite map containing all the Shelley parameters, indexed by their names. We will explain the significance of each parameter as it comes up in the calculations used in transition rules. The type $PParamsUpdate$ is similar to $PParams$, but is a partial mapping of the protocol parameters. It is used in the update system explained in Section 7.

The type $Coin$ is defined as an alias for the integers. Negative values will not be allowed in UTxO outputs or reward accounts, and \mathbb{Z} is only chosen over \mathbb{N} for its additive inverses.

Some helper functions are defined in Figure 9. The $minfee$ function calculates the minimum fee that must be paid by a transaction. This value depends on the protocol parameters and the size of the transaction.

Two time related types are introduced, $Epoch$ and $Duration$. A $Duration$ is the difference between two slots, as given by $-_s$.

Lastly, there are two functions, $epoch$ and $firstSlot$ for converting between epochs and slots and one function $kesPeriod$ for getting the cycle of a slot. Note that $Slot$ is an abstract type, while the constants are integers. We use multiplication and division symbols on these distinct types without being explicit about the types and conversion.

5.2 Global Constants

In addition to the updatable protocol parameters defined in Section 5.1, there are ten parameters which cannot be changed by the update system in Section 7. We call these the global constants, as changing these values can only be done by updating the software, i.e. a soft or a hard fork. For the software update mechanism, see Section 13.

The constants $SlotsPerEpoch$ and $SlotsPerKESPeriod$ represent the number of slots in an epoch/KES period (for a brief explanation of a KES period, see Section 3). The constants $StabilityWindow$ and $RandomnessStabilisationWindow$ concern the chain stability. The maximum number of time a KES key can be evolved before a pool operator must create a new operational certificate is given by $MaxKESEvo$. **Note that if $MaxKESEvo$ is changed, the KES signature format may have to change as well.**

The constant $Quorum$ determines the quorum amount needed for votes on the protocol parameter updates and the application version updates.

The constant $MaxMajorPV$ provides a mechanism for halting outdated nodes. Once the major component of the protocol version in the protocol parameters exceeds this value, every subsequent block is invalid. See Figures 75 and 76.

The constant $MaxLovelaceSupply$ gives the total number of lovelace in the system, which is used in the reward calculation. It is always equal to the sum of the values in the UTxO, plus the sum of the values in the reward accounts, plus the deposit pot, plus the fee pot, plus the treasury and the reserves.

The constant $ActiveSlotCoeff$ is the value f from the Praos paper [DGKR17].

Lastly, $NetworkId$ determines what network, either mainnet or testnet, is expected. This value will also appear inside every address, and transactions containing addresses with an unexpected network ID are rejected.

<i>Abstract types</i>		
$p \in \text{Ppm}$		protocol parameter
$\text{dur} \in \text{Duration}$		difference between slots
$\text{epoch} \in \text{Epoch}$		epoch
$\text{kesPeriod} \in \text{KESPeriod}$		KES period
<i>Derived types</i>		
$pp \in \text{PParams}$	$=$	$\text{Ppm} \rightarrow \text{T}_{\text{ppm}}$ protocol parameters
$ppup \in \text{PParamsUpdate}$	$=$	$\text{Ppm} \mapsto \text{T}_{\text{ppm}}$ protocol parameter update
$\text{coin} \in \text{Coin}$	$=$	\mathbb{Z} unit of value
$pv \in \text{ProtVer}$	$=$	$\mathbb{N} \times \mathbb{N}$ protocol version
<i>Protocol Parameters</i>		
$a \mapsto \mathbb{Z} \in \text{PParams}$		min fee factor
$b \mapsto \mathbb{Z} \in \text{PParams}$		min fee constant
$\text{maxBlockSize} \mapsto \mathbb{N} \in \text{PParams}$		max block body size
$\text{maxTxSize} \mapsto \mathbb{N} \in \text{PParams}$		max transaction size
$\text{maxHeaderSize} \mapsto \mathbb{N} \in \text{PParams}$		max block header size
$\text{keyDecayRate} \mapsto [0, \infty) \in \text{PParams}$		stake credential decay rate
$\text{poolDeposit} \mapsto \text{Coin} \in \text{PParams}$		stake pool deposit
$E_{\text{max}} \mapsto \text{Epoch} \in \text{PParams}$		epoch bound on pool retirement
$n_{\text{opt}} \mapsto \mathbb{N}^{>0} \in \text{PParams}$		desired number of pools
$a_0 \mapsto (0, \infty) \in \text{PParams}$		pool influence
$\tau \mapsto [0, 1] \in \text{PParams}$		treasury expansion
$\rho \mapsto [0, 1] \in \text{PParams}$		monetary expansion
$d \mapsto \{0, 1/100, 2/100, \dots, 1\} \in \text{PParams}$		decentralization parameter
$\text{extraEntropy} \mapsto \text{Seed} \in \text{PParams}$		extra entropy
$pv \mapsto \text{ProtVer} \in \text{PParams}$		protocol version
$\text{minUTxOValue} \mapsto \text{Coin} \in \text{PParams}$		minimum allowed value of a new TxOut
$\text{minPoolCost} \mapsto \text{Coin} \in \text{PParams}$		minimum allowed stake pool cost
<i>Accessor Functions</i>		
$a, b, \text{maxBlockSize}, \text{maxTxSize}, \text{maxHeaderSize}, \text{keyDeposit}, \text{poolDeposit}, \text{emax}, \text{nopt}, \text{influence}, \tau, \rho, d, \text{extraEntropy}, pv, \text{minUTxOValue}, \text{minPoolCost}$		
<i>Abstract Functions</i>		
$(-_s) \in \text{Slot} \rightarrow \text{Slot} \rightarrow \text{Duration}$		duration between slots

Figure 7: Definitions Used in Protocol Parameters

Global Constants

$\text{SlotsPerEpoch} \in \mathbb{N}$	- slots per epoch
$\text{SlotsPerKESPeriod} \in \mathbb{N}$	- slots per KES period
$\text{StabilityWindow} \in \text{Duration}$	- window size for chain growth guarantees, see in [DGKR17]
$\text{RandomnessStabilisationWindow} \in \text{Duration}$	- duration needed for epoch nonce stabilization
$\text{MaxKESEvo} \in \mathbb{N}$	- maximum KES key evolutions
$\text{Quorum} \in \mathbb{N}$	- quorum for update system votes
$\text{MaxMajorPV} \in \mathbb{N}$	- all blocks are invalid after this value
$\text{MaxLovelaceSupply} \in \text{Coin}$	- total lovelace in the system
$\text{ActiveSlotCoeff} \in (0, 1]$	- f in [DGKR17]
$\text{NetworkId} \in \text{Network}$	- the network, mainnet or testnet

Figure 8: Global Constants*Helper Functions*

$\text{minfee} \in \text{PParams} \rightarrow \text{Tx} \rightarrow \text{Coin}$	minimum fee
$\text{minfee } pp \ tx = (a \ pp) \cdot \text{txSize } tx + (b \ pp)$	
$\text{epoch} \in \text{Slot} \rightarrow \text{Epoch}$	epoch of a slot
$\text{epoch } slot = slot / \text{SlotsPerEpoch}$	
$\text{firstSlot} \in \text{Epoch} \rightarrow \text{Slot}$	first slot of an epoch
$\text{firstSlot } e = e \cdot \text{SlotsPerEpoch}$	
$\text{kesPeriod} \in \text{Slot} \rightarrow \text{KESPeriod}$	KES period of a slot
$\text{kesPeriod } slot = slot / \text{SlotsPerKESPeriod}$	

Figure 9: Helper functions for the Protocol Parameters

6 Transactions

Transactions are defined in Figure 10. A transaction body, `TxBody`, is made up of eight pieces:

- A set of transaction inputs. This derived type identifies an output from a previous transaction. It consists of a transaction id and an index to uniquely identify the output.
- An indexed collection of transaction outputs. The `TxOut` type is an address paired with a coin value.
- A list of certificates, which will be explained in detail in Section 9.
- A transaction fee. This value will be added to the fee pot and eventually handed out as stake rewards.
- A time to live. A transaction will be deemed invalid if processed after this slot.
- A mapping of reward account withdrawals. The type `Wdrl` is a finite map that maps a reward address to the coin value to be withdrawn. The coin value must be equal to the full value contained in the account. Explicitly stating these values ensures that error messages can be precise about why a transaction is invalid. For reward calculation rules, see Section 11.1, and for the rule for collecting rewards, see Section 8.1.
- An optional update proposals for the protocol parameters. The update system will be explained in Section 7.
- An optional metadata hash.

A transaction, `Tx`, consists of:

- The transaction body.
- A triple of:
 - A finite map from payment verification keys to signatures.
 - A finite map containing scripts as values, with their hashes as their indexes.
 - Optional metadata.

Additionally, the `UTxO` type will be used by the ledger state to store all the unspent transaction outputs. It is a finite map from transaction inputs to transaction outputs that are available to be spent.

Finally, `txid` computes the transaction id of a given transaction. This function must produce a unique id for each unique transaction body.

Figure 11 shows the helper functions `txinsVKey` and `txinsScript` which partition the set of transaction inputs of the transaction into those that are locked with a private key and those that are locked via a script. It also defines `validateScript`, which validates the multisignature scripts.

Abstract types

$gkey \in VKey_G$	genesis public keys
$gkh \in KeyHash_G$	genesis key hash
$txid \in TxId$	transaction id
$m \in MetaDatum$	metadatum
$mdh \in MetaDataHash$	hash of transaction metadata

Derived types

$(txid, ix) \in TxIn$	=	$TxId \times Ix$	transaction input
$(addr, c) \in TxOut$	=	$Addr \times Coin$	transaction output
$utxo \in UTxO$	=	$TxIn \mapsto TxOut$	unspent tx outputs
$wdrl \in Wdrl$	=	$Addr_{rwd} \mapsto Coin$	reward withdrawal
$md \in MetaData$	=	$\mathbb{N} \mapsto MetaDatum$	metadata

Derived types (update system)

$pup \in ProposedPPUpdates$	=	$KeyHash_G \mapsto PParamsUpdate$	proposed updates
$up \in Update$	=	$ProposedPPUpdates \times Epoch$	update proposal

Transaction Types

$txbody \in TxBdy$	=	$\mathbb{P} TxIn \times (Ix \mapsto TxOut) \times DCert^* \times Coin \times Slot \times Wdrl$ $\times Update^? \times MetaDataHash^?$
$wit \in TxWitness$	=	$(VKey \mapsto Sig) \times (ScriptHash \mapsto Script)$
$tx \in Tx$	=	$TxBdy \times TxWitness \times MetaData^?$

Accessor Functions

$txins \in Tx \rightarrow \mathbb{P} TxIn$	transaction inputs
$txouts \in Tx \rightarrow (Ix \mapsto TxOut)$	transaction outputs
$txcerts \in Tx \rightarrow DCert^*$	delegation certificates
$txfee \in Tx \rightarrow Coin$	transaction fee
$txttl \in Tx \rightarrow Slot$	time to live
$txwdrls \in Tx \rightarrow Wdrl$	withdrawals
$txbody \in Tx \rightarrow TxBdy$	transaction body
$txwitsVKey \in Tx \rightarrow (VKey \mapsto Sig)$	VKey witnesses
$txwitsScript \in Tx \rightarrow (ScriptHash \mapsto Script)$	script witnesses
$txup \in Tx \rightarrow Update^?$	protocol parameter update
$txMD \in Tx \rightarrow MetaData^?$	metadata
$txMDhash \in Tx \rightarrow MetaDataHash^?$	metadata hash

Abstract Functions

$txid \in TxBdy \rightarrow TxId$	compute transaction id
$validateScript \in Script \rightarrow Tx \rightarrow Bool$	script interpreter
$hashMD \in MetaData \rightarrow MetaDataHash$	hash the metadata
$bootstrapAttrSize \in Addr_{bootstrap} \rightarrow \mathbb{N}$	bootstrap attribute size

Figure 10: Definitions used in the UTxO transition system

$\text{txinsVKey} \in \mathbb{P} \text{ TxIn} \rightarrow \text{UTxO} \rightarrow \mathbb{P} \text{ TxIn}$ VKey Tx inputs
 $\text{txinsVKey } txins \ utxo = txins \cap \text{dom}(utxo \triangleright (\text{Addr}^{\text{vkey}} \times \text{Coin}))$

 $\text{txinsScript} \in \mathbb{P} \text{ TxIn} \rightarrow \text{UTxO} \rightarrow \mathbb{P} \text{ TxIn}$ Script Tx inputs
 $\text{txinsScript } txins \ utxo = txins \cap \text{dom}(utxo \triangleright (\text{Addr}^{\text{script}} \times \text{Coin}))$

 $\text{validateScript} \in \text{Script} \rightarrow \text{Tx} \rightarrow \text{Bool}$ validate script

$$\text{validateScript } msig \ tx = \begin{cases} \text{evalMultiSigScript } msig \ vhs & \text{if } msig \in \text{MSig} \\ \text{False} & \text{otherwise} \end{cases}$$

where $vhs := \{\text{hashKey } vk \mid vk \in \text{dom}(\text{txwitsVKey } tx)\}$

Figure 11: Helper Functions for Transaction Inputs

7 Update Proposal Mechanism

The UPDATE transition is responsible for the federated governance model in Shelley. The governance process includes a mechanism for core nodes to propose and vote on protocol parameter updates. In this chapter we outline rules for genesis keys *proposing* protocol parameter updates. For rules regarding the *adoption* of protocol parameter updates, see Section 11.6.

This chapter does not discuss authentication of update proposals. The signature for the keys in the proposal will be checked in the UTXOW transition, which checks all the necessary witnesses for a transaction, see Section 8.3.

Genesis Key Delegations. The environment for the protocol parameter update transition contains the value *genDelegs*, which is a finite map indexed by genesis key hashes, and which maps to a pair consisting of a delegate key hash (corresponding to the cold key used for producing blocks) and a VRF key hash.

During the Byron era, the genesis nodes are all already delegated to some KeyHash, and these delegations are inherited through the Byron-Shelley transition (see Section 12.15). The VRF key hashes in this mapping will be new to the Shelley era.

The delegations mapping can be updated as described in Section 9, but there is no mechanism for them to un-delegate or for the keys to which they delegate to retire (unlike regular stake pools).

The types ProposedPPUpdates and Update were defined in Figure 10. The update proposal type Update is a pair of ProposedPPUpdates and Epoch. The epoch in the update specifies the epoch in which the proposal is valid. ProposedPPUpdates is a finite maps which is indexed by the hashes of the keys of entities proposing the given updates, KeyHash_G . We use the abstract type KeyHash_G to represent hashes of genesis (public verification) keys, which have type VKey_G . Genesis keys are the keys belonging to the federated nodes running the Cardano system currently (also referred to as core nodes). The regular user verification keys are of a type VKey , distinct from the genesis key type, VKey_G . Similarly, the type hashes of these are distinct, KeyHash and KeyHash_G respectively.

Currently, updates can only be proposed and voted on by the owners of the genesis keys. The process of decentralization will result in the core nodes gradually giving up some of their privileges and responsibilities to the network, eventually give them *all* up. The update proposal mechanism will not be decentralized in the Shelley era, however. For more on the decentralization process, see Section 12.4.

7.1 Protocol Parameter Update Proposals

The transition type PPUP is for proposing updates to protocol parameters, see Figure 12 (for the corresponding rules, see Figure 13). The signal for this transition is an optional update.

Protocol updates for the current epoch are only allowed up until $(2 \cdot \text{StabilityWindow})$ -many slots before the end of the epoch. The reason for this involves how we safely predict hard forks. Changing the protocol version can result in a hard fork, and we would like an entire stability period between when we know that a hard fork will necessarily happen and when the current epoch ends. Protocol updates can still be submitted during the last $(2 \cdot \text{StabilityWindow})$ -many slots of the epoch, but they must be marked for the following epoch.

The transition PPUP has three rules:

- PP-Update-Empty : No new updates were proposed, do nothing.
- PP-Update-Current : Some new updates *up* were proposed for the current epoch, and the current slot is not too far into the epoch. Add these to the existing proposals using a right override. That is, if a genesis key has previously submitted an update proposal, replace it with its new proposal in *pup*.

- **PP-Update-Future** : Some new updates up were proposed for the next epoch, and the current slot is near the end of the epoch. Add these to the existing future proposals using a right override. That is, if a genesis key has previously submitted a future update proposal, replace it with its new proposal in pup .

The future update proposals will become update proposals on the next epoch, provided they contain no proposals for a protocol version which cannot follow from the current protocol version. See the NEWPP transition in Figure 43, and the function `updatePup` from Figure 42.

This rule has the following predicate failures:

1. In the case that the epoch number in the signal is not appropriate for the slot in the current epoch, there is a *PPUpdateWrongEpoch* failure.
2. In the case of pup being non-empty, if the check $\text{dom } pup \subseteq \text{dom } genDelegs$ fails, there is a *NonGenesisUpdate* failure as only genesis keys can be used in the protocol parameter update.
3. If a protocol parameter update in pup contains a proposal for a protocol version which cannot follow from the current protocol version, there is a *PVCannotFollow* failure. Note that `pvCanFollow` is defined in Figure 12.

Derived types

$$\text{GenesisDelegation} = \text{KeyHash}_G \mapsto (\text{KeyHash} \times \text{KeyHash}_{\text{vrf}}) \text{ genesis delegations}$$

Protocol Parameter Update environment

$$\begin{aligned} \text{PPUpdateState} &= \left(\begin{array}{ll} pup \in \text{ProposedPPUpdates} & \text{current proposals} \\ fpup \in \text{ProposedPPUpdates} & \text{future proposals} \end{array} \right) \\ \text{PPUpdateEnv} &= \left(\begin{array}{ll} slot \in \text{Slot} & \text{current slot} \\ pp \in \text{PParams} & \text{protocol parameters} \\ genDelegs \in \text{GenesisDelegation} & \text{genesis key delegations} \end{array} \right) \end{aligned}$$

Protocol Parameter Update transitions

$$_ \vdash _ \xrightarrow[\text{PPUP}]{_} _ \subseteq \mathbb{P} (\text{PPUpdateEnv} \times \text{PPUpdateState} \times \text{Update}^? \times \text{PPUpdateState})$$

Helper Functions

$$\begin{aligned} \text{pvCanFollow} &\in \text{ProtVer} \rightarrow \text{ProtVer} \rightarrow \text{Bool} \\ \text{pvCanFollow} (m, n) (m', n') &= \\ &(m + 1, 0) = (m', n') \vee (m, n + 1) = (m', n') \end{aligned}$$

Figure 12: Protocol Parameter Update Transition System Types

$$\begin{array}{c}
\text{PP-Update-Empty} \frac{up = \diamond}{\text{slot} \quad pp \quad genDelegs \vdash \left(\begin{array}{c} pup_s \\ fpup_s \end{array} \right) \xrightarrow[\text{PPUP}]{up} \left(\begin{array}{c} pup_s \\ fpup_s \end{array} \right)} \quad (1) \\
\\
\text{PP-Update-Current} \frac{\begin{array}{l} (pup, e) := up \quad \text{dom } pup \subseteq \text{dom } genDelegs \\ \forall ps \in \text{range } pup, pv \mapsto v \in ps \implies pv\text{CanFollow}(pv \ pp) \ v \\ \text{slot} < \text{firstSlot}((\text{epoch } slot) + 1) - 2 \cdot \text{StabilityWindow} \\ \text{epoch } slot = e \end{array}}{\text{slot} \quad pp \quad genDelegs \vdash \left(\begin{array}{c} pup_s \\ fpup_s \end{array} \right) \xrightarrow[\text{PPUP}]{up} \left(\begin{array}{c} \textcolor{blue}{pup_s} \cup \textcolor{blue}{pup} \\ fpup_s \end{array} \right)} \quad (2) \\
\\
\text{PP-Update-Future} \frac{\begin{array}{l} (pup, e) := up \quad \text{dom } pup \subseteq \text{dom } genDelegs \\ \forall ps \in \text{range } pup, pv \mapsto v \in ps \implies pv\text{CanFollow}(pv \ pp) \ v \\ \text{slot} \geq \text{firstSlot}((\text{epoch } slot) + 1) - 2 \cdot \text{StabilityWindow} \\ (\text{epoch } slot) + 1 = e \end{array}}{\text{slot} \quad pp \quad genDelegs \vdash \left(\begin{array}{c} pup_s \\ fpup_s \end{array} \right) \xrightarrow[\text{PPUP}]{up} \left(\begin{array}{c} pup_s \\ \textcolor{blue}{fpup_s} \cup \textcolor{blue}{pup} \end{array} \right)} \quad (3)
\end{array}$$

Figure 13: Protocol Parameter Update Inference Rules

8 UTxO

A key constraint that must always be satisfied as a result and precondition of a valid ledger state transition is called the *general accounting property*, or the *preservation of value* condition. Every piece of software that is a part of the implementation of the Cardano cryptocurrency must function in such a way as to not result in a violation of this rule. If this condition is not satisfied, it is an indicator of incorrect accounting, potentially due to malicious disruption or a bug.

The preservation of value is expressed as an equality that uses values in the ledger state and the environment, as well as the values in the body of the signal transaction. We have defined the rules of the delegation protocol in a way that should consistently satisfy the preservation of value. In the future, we hope to give a formally-verified proof that every *valid* ledger state satisfies this property.

In this section, we discuss the relevant accounting that needs to be done as a result of processing a transaction, i.e. the deposits for all certificates, transaction fees, transaction withdrawals and refunds for individual deregistration, so that we may keep track of whether the preservation of value is satisfied. Stake pool retirement refunds are not triggered by a transaction (but rather, happen at the epoch boundary) and are therefore not considered in our state change rules invoked due to a signal transaction.

Note that when a transaction is issued by a wallet to be applied to the ledger state (i.e. processed), the rules in this section are defined in such a way that it is impossible to apply only some parts of a transaction (e.g. only certain certificates). Every part of the transaction must be valid and it must be live, otherwise it is ignored entirely. It is the wallet's responsibility to inform the user that a transaction failed to be processed.

8.1 UTxO Transitions

Figure 14 defines functions needed for the UTxO transition system. See Figure 10 for most of the definitions used in the transition system.

- The function `outs` creates unspent outputs generated by a transaction, so that they can be added to the ledger state. For each output in the transaction, `outs` maps the transaction id and output index to the output.
- The `ubalance` function calculates sum total of all the coin in a given UTxO.
- The `wbalance` function calculates the total sum of all the reward withdrawals in a transaction.
- The calculation `consumed` gives the value consumed by the transaction `tx` in the context of the protocol parameters, the current UTxO on the ledger and the registered stake credentials. This calculation is a sum of all coin in the inputs of `tx`, reward withdrawals and stake credential deposit refunds. Some of the definitions used in this function will be defined in Section 8.2. In particular, `keyRefunds` is defined in Figure 17.
- The calculation `produced` gives the value produced by the transaction `tx` in the context of the protocol parameters and the registered stake pools. This calculation is a sum of all coin in the outputs of `tx`, the transaction fee and all needed deposits. Some of the definitions used in this function will be defined in Section 8.2. In particular, `totalDeposits` is defined in Figure 17.

For a transaction and a given ledger state, the preservation of value property holds exactly when the results of `consumed` equal the results of `produced`. Moreover, when the property holds, value is only moved between transaction outputs, the reward accounts, the fee pot and the deposit pot.

Note that the produced function takes the registered stake pools (*poolParams*) as a parameter only in order to determine which pool registration certificates are new (and thus require a deposit) and which ones are updates. Registration will be discussed more in Section 9.

$\text{outs} \in \text{TxBody} \rightarrow \text{UTxO}$ $\text{outs } tx = \{(txid \ tx, ix) \mapsto txout \mid ix \mapsto txout \in txouts \ tx\}$	tx outputs as UTxO
$\text{ubalance} \in \text{UTxO} \rightarrow \text{Coin}$ $\text{ubalance } utxo = \sum_{(_ \mapsto (_, c)) \in utxo} c$	UTxO balance
$\text{wbalance} \in \text{Wdrl} \rightarrow \text{Coin}$ $\text{wbalance } ws = \sum_{(_ \mapsto c) \in ws} c$	withdrawal balance
$\text{consumed} \in \text{PParams} \rightarrow \text{UTxO} \rightarrow \text{TxBody} \rightarrow \text{Coin}$ $\text{consumed } pp \ utxotx =$ $\quad \text{ubalance } (txins \ tx \triangleleft utxo) + \text{wbalance } (txwdrls \ tx)$ $\quad + \text{keyRefunds } pp \ tx$	value consumed
$\text{produced} \in \text{PParams} \rightarrow (\text{KeyHash}_{pool} \mapsto \text{PoolParam}) \rightarrow \text{TxBody} \rightarrow \text{Coin}$ $\text{produced } pp \ poolParams \ tx =$ $\quad \text{ubalance } (\text{outs } tx) + \text{txfee } tx + \text{totalDeposits } pp \ poolParams \ (txcerts \ tx)$	value produced

Figure 14: Functions used in UTxO rules

The types for the UTxO transition are given in Figure 15. The environment, UTxOEnv, consists of:

- The current slot.
- The protocol parameters.
- The registered stake pools (also explained in Section 9, Figure 21).
- The genesis key delegation mapping.

The current slot and registrations are needed for the refund calculations described in Section 8.2. The state needed for the UTxO transition UTxOState, consists of:

- The current UTxO.
- The deposit pot.
- The fee pot.
- Proposed updates (see Section 7).

The signal for the UTxO transition is a transaction.

UTxO environment

$$\text{UTxOEnv} = \left(\begin{array}{ll} \text{slot} \in \text{Slot} & \text{current slot} \\ pp \in \text{PParams} & \text{protocol parameters} \\ \text{poolParams} \in \text{KeyHash}_{\text{pool}} \mapsto \text{PoolParam} & \text{stake pools} \\ \text{genDelegs} \in \text{GenesisDelegation} & \text{genesis key delegations} \end{array} \right)$$

UTxO States

$$\text{UTxOState} = \left(\begin{array}{ll} \text{utxo} \in \text{UTxO} & \text{UTxO} \\ \text{deposits} \in \text{Coin} & \text{deposits pot} \\ \text{fees} \in \text{Coin} & \text{fee pot} \\ \text{pup} \in \text{PPUpdateState} & \text{proposed updates} \end{array} \right)$$

UTxO transitions

$$_ \vdash _ \xrightarrow[\text{UTxO}]{} _ \subseteq \mathbb{P} (\text{UTxOEnv} \times \text{UTxOState} \times \text{Tx} \times \text{UTxOState})$$

Figure 15: UTxO transition-system types

The UTxO transition system is given in Figure 16. Rule 4 specifies the conditions under which a transaction can be applied to a particular UTxOState in environment UTxOEnv:

The transition contains the following predicates:

- The transaction is live (the current slot is less than its time to live).
- The transaction has at least one input. The global uniqueness of transaction inputs prevents replay attacks. By requiring that all transactions spend at least one input, the entire transaction is safe from such attacks. A delegation certificate by itself, for example, does not have this property.

- The fee paid by the transaction has to be greater than or equal to the minimum fee, which is based on the size of the transaction. A user or wallet might choose to create a fee larger than necessary in exchange for a faster processing time.
- Each input spent in the transaction must be in the set of unspent outputs.
- The *preservation of value* property must hold. In other words, the amount of value produced by the transaction must be the same as the amount consumed.
- The PPUP transition is successful.
- The coin value of each new output must be at least as large as the minimum value specified by the protocol parameter *minUTxOValue*.
- The transaction size must be below the allowed maximum. Note that there is an implicit max transaction size given by the max block size, and that if we wished to allow a transaction to be as large as will fit in a block, this check would not be needed. Being able to limit the size below that of the block, however, gives us some control over how transactions will be packed into the blocks.

If all the predicates are satisfied, the state is updated as follows:

- Update the UTxO:
 - Remove from the UTxO all the $(txin, txout)$ pairs associated with the *txins*'s in the *inputs* list of the transaction body *txb*.
 - Add all the *outputs* of *tx* to the UTxO, associated with the txid of the transaction body *txb*
- Add all new deposits to the deposit pot and subtract all deposit refunds.
- Add the transaction fee to the fee pot.
- Update the current update proposals.

The accounting for the reward withdrawals is not done in this transition system. The rewards are tracked with the delegation state and will be removed in the final delegation transition, see [17](#).

Note here that output entries for both the deposit refunds and the rewards withdrawals must be included in the body of the transaction carrying the deregistration certificates (requesting these refunds) and the reward requests. It is the job of the wallet to calculate the value of these refunds and withdrawals and generate the correct outputs to include in the outputs list of *tx* such that applying this transaction results in a valid ledger update adding correct amounts of coin to the right addresses.

The approach of including refunds and rewards directly in the *outputs* gives great flexibility to the management of the coin value obtained from these accounts, i.e. it can be directed to any address. However, it means there is no direct link between the *wdrls* requests (similarly for the key deregistration certificate addresses and refund amounts) and the *outputs*. We verify that the included outputs are correct and authorized through the preservation of value condition and witnessing the transaction. The combination of the preservation of value and witnessing, described in [Section 8.3](#), assures that the ledger state is updated correctly.

The main difference, however, in how rewards and refunds work is that refunds come from a *deposits* pool, which is a single coin value indicating the total decayed amount of all the deposits ever made, while rewards come from individual accounts where a reward is accumulated to a specific address.

The UTxO rule has ten predicate failures:

$$\begin{array}{c}
\begin{array}{l}
txb := txbody\ tx \qquad \text{txttl } txb \geq slot \\
txins\ txb \neq \emptyset \qquad \text{minfee } pp\ tx \leq txfee\ txb \qquad txins\ txb \subseteq \text{dom } utxo \\
\text{consumed } pp\ utxo\ txb = \text{produced } pp\ poolParams\ txb
\end{array} \\
\\
\begin{array}{c}
slot \\
pp \vdash pup \xrightarrow[\text{PPUP}]{\text{txup } tx} pup' \\
\text{genDelegs}
\end{array} \\
\\
\begin{array}{l}
\forall(_ \mapsto (_, c)) \in txouts\ txb, c \geq (\text{minUTxOValue } pp) \\
\forall(_ \mapsto (a, _)) \in txouts\ txb, a \in \text{Addr}_{\text{bootstrap}} \rightarrow \text{bootstrapAttrsSize } a \leq 64 \\
\forall(_ \mapsto (a, _)) \in txouts\ txb, \text{netId } a = \text{NetworkId} \\
\forall(a \mapsto _) \in txwdrls\ txb, \text{netId } a = \text{NetworkId} \\
\text{txsize } tx \leq \text{maxTxSize } pp
\end{array} \\
\\
\begin{array}{c}
\text{refunded} := \text{keyRefunds } pp\ txb \\
\text{depositChange} := \text{totalDeposits } pp\ poolParams\ (\text{txcerts } txb) - \text{refunded}
\end{array}
\end{array}$$

$$\text{UTxO-inductive} \frac{}{
\begin{array}{c}
slot \\
pp \vdash \left(\begin{array}{c} utxo \\ deposits \\ fees \\ pup \end{array} \right) \xrightarrow[\text{UTXO}]{tx} \left(\begin{array}{c} (\text{txins } txb \not\vdash utxo) \cup \text{outs } txb \\ deposits + \text{depositChange} \\ fees + \text{txfee } txb \\ pup' \end{array} \right)
\end{array}
} \quad (4)$$

Figure 16: UTxO inference rules

- In the case of any input not being valid, there is a *BadInput* failure.
- In the case of the current slot being greater than the time-to-live of the current transaction, there is an *Expired* failure.
- In the case that the transaction is too large, there is a *MaxTxSize* failure.
- In the case of an empty input set, there is a *InputSetEmpty* failure, in order to prevent replay attacks.
- If the fees are smaller than the minimal transaction fees, there is a *FeeTooSmall* failure.
- If the transaction does not correctly conserve the balance, there is a *ValueNotConserved* failure.
- If the transaction creates any outputs with the wrong network ID, there is a *WrongNetwork* failure.
- If the transaction contains any withdrawals with the wrong network ID, there is a *WrongNetworkWithdrawal* failure.
- If the transaction creates an output below the allowed minimum value, there is a *OutputTooSmall* failure.
- If the transaction creates any bootstrap outputs whose attributes have size bigger than 64, there is a *OutputBootAddrAttrsTooBig* failure.

8.2 Deposits and Refunds

Deposits are described in appendix B.2 of the delegation design document [SL-D1]. These deposit functions were used above in the UTxO transition, 8.1. Deposits are used for stake credential registration and pool registration certificates, which will be explained in Section 9. In particular, the function `cwitness`, which gets the certificate witness from a certificate, will be defined later. Figure 17 defines the deposit and refund functions.

- The function `totalDeposits` returns the total deposits that have to be made by a transaction. This calculation uses two protocol parameters, namely the key deposit value and the pool deposit value. Note that those certificates which are updates of stake pool parameters of already registered pool keys should not (and are, in fact, not allowed to) make a deposit.
- The function `keyRefunds`, calculates the total amount of returned deposits from stake key deregistration certificates.

Note that `keyRefunds` uses the *current* protocol parameters. This means that any deposits made prior to a change in the deposit values will be refunded with the current value, not the one originally paid.

The protocol parameters are not expected to change often and using the current ones for the calculation is a deliberate simplification choice, which does not introduce any inconsistencies into the system rules or properties. In particular, the general accounting property is not violated.

$\begin{aligned} &\text{totalDeposits} \in \text{PParams} \rightarrow (\text{KeyHash}_{\text{pool}} \mapsto \text{PoolParam}) \\ &\quad \rightarrow \text{DCert}^* \rightarrow \text{Coin} \\ &\text{totalDeposits } pp \text{ poolParams } certs = \\ &\quad (\text{keyDeposit } pp) \cdot certs \cap \text{DCert}_{\text{regkey}} \\ &\quad + (\text{poolDeposit } pp) \cdot newPools \\ &\textbf{where} \\ &\quad newPools = \{certs \cap \text{DCert}_{\text{regpool}} \mid \text{cwitness } c \notin \text{poolParams}\} \end{aligned}$	total deposits for transaction
$\begin{aligned} &\text{keyRefunds} \in \text{PParams} \rightarrow \text{TxBody} \rightarrow \text{Coin} \\ &\text{keyRefunds } pp \text{ tx} = (\text{keyDeposit } pp) \cdot \text{txcerts } tx \cap \text{DCert}_{\text{deregkey}} \end{aligned}$	key refunds for a transaction

Figure 17: Functions used in Deposits - Refunds

8.3 Witnesses

The purpose of witnessing is make sure that the intended action is authorized by the holder of the signing key, providing replay protection as a consequence. Replay prevention is an inherent property of UTxO type accounting since transaction IDs are unique and we require all transaction to consume at least one input.

A transaction is witnessed by a signature and a verification key corresponding to this signature. The witnesses, together with the transaction body, form a full transaction. Every witness in a transaction signs the transaction body. Moreover, the witnesses are represented as finite maps from verification keys to signatures, so that any key that is required to sign a transaction only provides a single witness. This means that, for example, a transaction which includes a delegation certificate and a reward withdrawal corresponding to the same stake credential still only includes one signature.

Figure 18 defines the function which gathers all the (hashes of) verification keys needed to witness a given transaction. This consists of:

- payment keys for outputs being spent
- stake credentials for reward withdrawals
- stake credentials for delegation certificates (except $\text{DCert}_{\text{mir}}$ and $\text{DCert}_{\text{regkey}}$)
- delegates of the genesis keys for any protocol parameter updates
- stake credentials for the pool owners in a pool registration certificate

The UTxOW transition system adds witnessing to the previous UTxO transition system. Figure 19 defines the type for this transition.

Figure 20 defines UTxOW transition. It has six predicates:

- Every signature in the transaction is a valid signature of the transaction body.
- The set of (hashes of) verification keys given by the transaction is a subset of the set of needed (hashes of) verification keys.
- Every multisignature script is valid.
- The set of scripts given by the transaction is equal to the set of required scripts.
- Any instantaneous reward certificates have quorum agreement from the genesis nodes delegates.
- Either the transaction metadata hash and the transaction metadata are both absent, or the hash present in the body is actually equal to the hash of the metadata.

If the predicates are satisfied, the state is transitioned by the UTxO transition rule.

The UTXOW rule has eight predicate failures:

- In the case of an incorrect witness, there is a *InvalidWitnesses* failure.
- In the case of a missing witness, there is a *MissingVKeyWitnesses* failure.
- In the case of missing scripts, there is a *MissingScriptWitnesses* failure.
- In the case of an invalid script, there is a *ScriptWitnessNotValidating* failure.
- In the case of a lack of quorum on an instantaneous reward certificate, there is a *MIRInsufficientGenesisSigs* failure.

$\text{propWits} \in \text{Update} \rightarrow \text{GenesisDelegation} \rightarrow \mathbb{P} \text{KeyHash}$ $\text{propWits} (\text{pup}, _) \text{ genDelegs} =$ $\{kh \mid gkh \mapsto (kh, _) \in (\text{dom pup} \triangleleft \text{genDelegs})\}$	hashkeys for proposals
$\text{certWitsNeededTx} \rightarrow \mathbb{P} \text{Credential}$ $\text{certWitsNeeded tx} =$ $\bigcup \{\text{cwitness } c \mid c \in \text{txcerts tx} \setminus (\text{DCert}_{\text{regkey}} \cup \text{DCert}_{\text{mir}})\}$	certificates with witnesses
$\text{witsVKeyNeeded} \in \text{UTxO} \rightarrow \text{Tx} \rightarrow (\text{KeyHash}_G \mapsto \text{VKey}) \rightarrow \mathbb{P} \text{KeyHash}$ $\text{witsVKeyNeeded utxo tx genDelegs} =$ $\{\text{paymentHK } a \mid i \mapsto (a, _) \in \text{utxo}, i \in \text{txinsVKey tx}\}$ $\cup \{\text{stakeCred}_r a \mid a \mapsto _ \in \text{Addr}_{\text{rwd}}^{\text{vkey}} \triangleleft \text{txwdrls tx}\}$ $\cup \text{certWitsNeeded tx}$ $\cup \text{propWits} (\text{txup tx}) \text{ genDelegs}$ $\cup \bigcup_{\substack{c \in \text{txcerts tx} \\ c \in \text{DCert}_{\text{regpool}}}} \text{poolOwners } c$	required key hashes
$\text{scriptsNeeded} \in \text{UTxO} \rightarrow \text{Tx} \rightarrow \mathbb{P} \text{ScriptHash}$ $\text{scriptsNeeded utxo tx} =$ $\{\text{validatorHash } a \mid i \mapsto (a, _) \in \text{utxo},$ $i \in \text{txinsScript} (\text{txins tx}) \text{ utxo}\}$ $\cup \{\text{stakeCred}_r a \mid a \in \text{dom}(\text{Addr}_{\text{rwd}}^{\text{script}} \triangleleft \text{txwdrls tx})\}$ $\cup (\text{Addr}^{\text{script}} \cap \text{certWitsNeeded tx})$	required script hashes

Figure 18: Functions used in witness rule

- In the case the transaction contains metadata, but the transaction body does not contain a metadata hash, there is a *MissingTxBodyMetadataHash* failure.
- In the case that the transaction body contains a metadata hash, but there is no metadata outside the body, there is a *MissingTxMetadata* failure.
- In the case that the metadata hash in the transaction body is not equal to the hash of the metadata outside the body, there is a *ConflictingMetadataHash* failure.

UTxO with witness transitions

$$_ \vdash _ \xrightarrow[\text{UTXOW}]{_} _ \subseteq \mathbb{P} (\text{UTxOEnv} \times \text{UTxOState} \times \text{Tx} \times \text{UTxOState})$$

Figure 19: UTxO with witness transition-system types

$$\begin{aligned}
 & (utxo, _, _, _) := utxoSt \\
 & witsKeyHashes := \{ \text{hashKey } vk \mid vk \in \text{dom}(\text{txwitsVKey } tx) \} \\
 & \forall hs \mapsto \text{validator} \in \text{txwitsScript } tx, \\
 & \text{hashScript } \text{validator} = hs \wedge \text{validateScript } \text{validator } tx \\
 & \text{scriptsNeeded } utxo \ tx = \text{dom}(\text{txwitsScript } tx) \\
 & \text{txbodyHash} := \text{hash } (\text{txbody } tx) \\
 & \forall vk \mapsto \sigma \in \text{txwitsVKey } tx, \mathcal{V}_{vk} \llbracket \text{txbodyHash} \rrbracket_{\sigma} \\
 & \text{witsVKeyNeeded } utxo \ tx \ \text{genDelegs} \subseteq \text{witsKeyHashes} \\
 & \text{genSig} := \{ \text{genDelegate} \mid (\text{genDelegate}, _) \in \text{range } \text{genDelegs} \} \cap \text{witsKeyHashes} \\
 & \{ c \in \text{txcerts } tx \cap \text{DCert}_{\text{mir}} \} \neq \emptyset \implies |\text{genSig}| \geq \text{Quorum} \\
 & mdh := \text{txMDhash } tx \qquad \qquad \qquad md := \text{txMD } tx \\
 & (mdh = \diamond \wedge md = \diamond) \vee (mdh = \text{hashMD } md) \\
 & \text{slot} \\
 & \text{poolParams} \vdash \text{utxoSt} \xrightarrow[\text{UTXO}]{tx} \text{utxoSt}' \\
 & \text{genDelegs} \\
 & \text{UTxO-wit} \text{-----} \\
 & \text{slot} \\
 & \text{poolParams} \vdash \text{utxoSt} \xrightarrow[\text{UTXOW}]{tx} \text{utxoSt}' \\
 & \text{genDelegs}
 \end{aligned} \tag{5}$$

Figure 20: UTxO with witnesses inference rules

9 Delegation

We briefly describe the motivation and context for delegation. The full context is contained in [SL-D1].

Stake is said to be *active* in the blockchain protocol when it is eligible for participation in the leader election. In order for stake to become active, the associated verification stake credential must be registered and its staking rights must be delegated to an active stake pool. Individuals who wish to participate in the protocol can register themselves as a stake pool.

Stake credentials are registered (or deregistered) through the use of registration (or deregistration) certificates. Registered stake credentials are delegated through the use of delegation certificates. Finally, stake pools are registered (or retired) through the use of registration (or retirement) certificates.

Stake pool retirement is handled a bit differently than stake deregistration. Stake credentials are considered inactive as soon as a deregistration certificate is applied to the ledger state. Stake pool retirement certificates, however, specify the epoch in which it will retire.

Delegation requires the following to be tracked by the ledger state: the registered stake credentials, the delegation map from registered stake credentials to stake pools, pointers associated with stake credentials, the registered stake pools and upcoming stake pool retirements. Additionally, the blockchain protocol rewards eligible stake and so we must also include a mapping from active stake credentials to rewards.

Finally, there are two types of delegation certificates available only to the genesis keys. The genesis keys will still be used for update proposals at the beginning of the Shelley era, and so there must be a way to maintain the delegation of these keys to their cold keys. This mapping is also maintained by the delegation state. There is also a mechanism to transfer rewards directly from either the reserves pot or the treasury pot to a reward address. While technically everybody can post such a certificate, the transaction that contains it must be signed by Quorum-many genesis key delegates.

9.1 Delegation Definitions

In [Figure 21](#) we give the delegation primitives. Here we introduce the following primitive datatypes used in delegation:

- $\text{DCert}_{\text{regkey}}$: a stake credential registration certificate.
- $\text{DCert}_{\text{deregkey}}$: a stake credential de-registration certificate.
- $\text{DCert}_{\text{delegate}}$: a stake credential delegation certificate.
- $\text{DCert}_{\text{regpool}}$: a stake pool registration certificate.
- $\text{DCert}_{\text{retirepool}}$: a stake pool retirement certificate.
- $\text{DCert}_{\text{genesis}}$: a genesis key delegation certificate.
- $\text{DCert}_{\text{mir}}$: a move instantaneous rewards certificate.
- DCert : any one of the seven certificate types above.

The following derived types are introduced:

- PoolParam represents the parameters found in a stake pool registration certificate that must be tracked:
 - the pool owners.

- the pool cost.
- the pool margin.
- the pool pledge.
- the pool reward account.
- the hash of the VRF verification key.
- the pool relays.
- optional pool metadata (a url and a hash).

The idea of pool owners is explained in Section 4.4.4 of [SL-D1]. The pool cost and margin indicate how much more of the rewards pool leaders get than the members. The pool pledge is explained in Section 5.1 of [SL-D1]. The pool reward account is where all pool rewards go. The pool relays and metadata url are explained in Sections 3.4.4 and 4.2 of [SL-D1].

Accessor functions for certificates and pool parameters are also defined, but only the `cwitness` accessor function needs explanation. It does the following:

- For a `DCertregkey` certificate, `cwitness` is not defined as stake key registrations do not require a witness.
- For a `DCertderegkey` certificate, `cwitness` returns the hashkey of the key being de-registered.
- For a `DCertdelegate` certificate, `cwitness` returns the hashkey of the key that is delegating (and not the key to which the stake is being delegated to).
- For a `DCertregpool` certificate, `cwitness` returns the hashkey of the key of the pool operator.
- For a `DCertretirepool` certificate, `cwitness` returns the hashkey of the key of the pool operator.
- For a `DCertgenesis` certificate, `cwitness` returns the hashkey of the genesis key.
- For a `DCertmir` certificate, `cwitness` is not defined as there is no single core node or genesis key that posts the certificate.

Abstract types

$url \in \text{Url}$ a url
 $mp \in \text{MIRPot}$ either ReservesMIR or TreasuryMIR

Delegation Certificate types

$\text{DCert} = \text{DCert}_{\text{regkey}} \uplus \text{DCert}_{\text{deregkey}} \uplus \text{DCert}_{\text{delegate}}$
 $\uplus \text{DCert}_{\text{regpool}} \uplus \text{DCert}_{\text{retirepool}} \uplus \text{DCert}_{\text{genesis}}$
 $\uplus \text{DCert}_{\text{mir}}$

Derived types

$\text{PoolMD} = \text{Url} \times \text{PoolMDHash}$ stake pool metadata
 $\text{PoolParam} = \mathbb{P} \text{KeyHash} \times \text{Coin} \times [0, 1] \times \text{Coin}$ stake pool parameters
 $\times \text{Addr}_{\text{rwd}} \times \text{KeyHash}_{\text{vrf}}$
 $\text{Url}^* \times \text{PoolMD}^?$

Certificate Accessor functions

$\text{cwitness} \in \text{DCert} \setminus (\text{DCert}_{\text{regkey}} \cup \text{DCert}_{\text{mir}}) \rightarrow \text{Credential}$ certificate witness
 $\text{regCred} \in \text{DCert}_{\text{regkey}} \rightarrow \text{Credential}$ registered credential
 $\text{dpool} \in \text{DCert}_{\text{delegate}} \rightarrow \text{KeyHash}$ pool being delegated to
 $\text{poolParam} \in \text{DCert}_{\text{regpool}} \rightarrow \text{PoolParam}$ stake pool
 $\text{retire} \in \text{DCert}_{\text{retirepool}} \rightarrow \text{Epoch}$ epoch of pool retirement
 $\text{genesisDeleg} \in \text{DCert}_{\text{genesis}} \rightarrow (\text{KeyHash}_G, \text{KeyHash}, \text{KeyHash}_{\text{vrf}})$ genesis delegation
 $\text{moveRewards} \in \text{DCert}_{\text{mir}} \rightarrow (\text{Credential}_{\text{stake}} \mapsto \text{Coin})$ moved inst. rewards
 $\text{mirPot} \in \text{DCert}_{\text{mir}} \rightarrow \text{MIRPot}$ pot for inst. rewards

Pool Parameter Accessor functions

$\text{poolOwners} \in \text{PoolParam} \rightarrow \mathbb{P} \text{KeyHash}$ stake pool owners
 $\text{poolCost} \in \text{PoolParam} \rightarrow \text{Coin}$ stake pool cost
 $\text{poolMargin} \in \text{PoolParam} \rightarrow [0, 1]$ stake pool margin
 $\text{poolPledge} \in \text{PoolParam} \rightarrow \text{Coin}$ stake pool pledge
 $\text{poolRAcnt} \in \text{PoolParam} \rightarrow \text{Addr}_{\text{rwd}}$ stake pool reward account
 $\text{poolVRF} \in \text{PoolParam} \rightarrow \text{KeyHash}_{\text{vrf}}$ stake pool VRF key hash

Figure 21: Delegation Definitions

9.2 Delegation Transitions

In [Figure 22](#) we give the delegation and stake pool state transition types. We define two separate parts of the ledger state.

- DState keeps track of the delegation state, consisting of:
 - *rewards* stores the rewards accumulated by stake credentials. These are represented by a finite map from reward addresses to the accumulated rewards.
 - *delegations* stores the delegation relation, mapping stake credentials to the pool to which is delegates.
 - *ptrs* maps stake credentials to the position of the registration certificate in the blockchain. This is needed to lookup the stake hashkey of a pointer address.
 - *fGenDelegs* are the future genesis keys delegations. This variable is needed because genesis keys can only update their delegation with a delay of `StabilityWindow` slots after submitting the certificate (this is necessary for header validation, see [Section 12](#))
 - *genDelegs* maps genesis key hashes to hashes of the cold key delegates.
 - *i_{reward}* stores two maps of stake credentials to Coin, which is used for moving instantaneous rewards at the epoch boundary. One map corresponds to rewards taken from the reserves, and the other corresponds to rewards taken from the treasury.
- PState keeps track of the stake pool information:
 - *poolParams* tracks the parameters associated with each stake pool, such as their costs and margin.
 - When changes are made to the pool parameters late in an epoch, they are staged in *fPoolParams*. These parameters will be updated by another transition (namely EPOCH) when the next epoch starts.
 - *retiring* tracks stake pool retirements, using a map from hashkeys to the epoch in which it will retire.

The operational certificates counters *cs* in the stake pool state are a tool to ensure that blocks containing outdated certificates are rejected. These certificates are part of the block header. For a discussion of why this additional mechanism is needed, see the document [\[SL-D1\]](#), and for the relevant rules, see [Section 12.9](#).

The environment for the state transition for DState contains the current slot number, the index for the current certificate pointer, and the account state. The environment for the state transition for PState contains the current slot number and the protocol parameters.

Delegation Types

$$\begin{aligned}
\text{stakeCred} &\in \text{Credential}_{\text{stake}} &= (\text{KeyHash}_{\text{stake}} \uplus \text{ScriptHash}) \\
\text{fGenDelegs} &\in \text{FutGenesisDelegation} &= (\text{Slot} \times \text{KeyHash}_{\text{G}}) \mapsto (\text{KeyHash} \times \text{KeyHash}_{\text{vrf}}) \\
\text{ir} &\in \text{InstantaneousRewards} &= (\text{Credential}_{\text{stake}} \mapsto \text{Coin}) \\
&&&\times (\text{Credential}_{\text{stake}} \mapsto \text{Coin})
\end{aligned}$$

Delegation States

$$\begin{aligned}
\text{DState} &= \left(\begin{array}{ll} \text{rewards} \in \text{Credential}_{\text{stake}} \mapsto \text{Coin} & \text{rewards} \\ \text{delegations} \in \text{Credential}_{\text{stake}} \mapsto \text{KeyHash}_{\text{pool}} & \text{delegations} \\ \text{ptrs} \in \text{Ptr} \mapsto \text{Credential}_{\text{stake}} & \text{pointer to stake credential} \\ \text{fGenDelegs} \in \text{FutGenesisDelegation} & \text{future genesis key delegations} \\ \text{genDelegs} \in \text{GenesisDelegation} & \text{genesis key delegations} \\ \text{i_rwd} \in \text{InstantaneousRewards} & \text{instantaneous rewards} \end{array} \right) \\
\text{PState} &= \left(\begin{array}{ll} \text{poolParams} \in \text{KeyHash}_{\text{pool}} \mapsto \text{PoolParam} & \text{registered pools to pool parameters} \\ \text{fPoolParams} \in \text{KeyHash}_{\text{pool}} \mapsto \text{PoolParam} & \text{future pool parameters} \\ \text{retiring} \in \text{KeyHash}_{\text{pool}} \mapsto \text{Epoch} & \text{retiring stake pools} \end{array} \right)
\end{aligned}$$

Delegation Environment

$$\text{DEnv} = \left(\begin{array}{ll} \text{slot} \in \text{Slot} & \text{slot} \\ \text{ptr} \in \text{Ptr} & \text{certificate pointer} \\ \text{acnt} \in \text{Acnt} & \text{accounting state} \end{array} \right)$$

Pool Environment

$$\text{PEnv} = \left(\begin{array}{ll} \text{slot} \in \text{Slot} & \text{slot} \\ \text{pp} \in \text{PParams} & \text{protocol parameters} \end{array} \right)$$

Delegation Transitions

$$\begin{aligned}
- &\vdash - \xrightarrow[\text{DELEG}]{} - \in \mathbb{P} (\text{DEnv} \times \text{DState} \times \text{DCert} \times \text{DState}) \\
- &\vdash - \xrightarrow[\text{POOL}]{} - \in \mathbb{P} (\text{PEnv} \times \text{PState} \times \text{DCert} \times \text{PState})
\end{aligned}$$

Figure 22: Delegation Transitions

9.3 Delegation Rules

The rules for registering and delegating stake credentials are given in [Figure 23](#). Note that section 5.2 of [SL-D1] describes how a wallet would help a user choose a stake pool, though these concerns are independent of the ledger rules.

- Stake credential registration is handled by [Equation \(6\)](#), since it contains the precondition that the certificate has type $\text{DCert}_{\text{regkey}}$. All the equations in DELEG and POOL follow this same pattern of matching on certificate type.

There are also preconditions on registration that the hashkey associated with the certificate witness of the certificate is not already found in the current list of stake credentials or the current reward accounts. We expect that the stake credentials and the reward accounts contain the same key hashes, making one of the checks redundant.

Registration causes the following state transformation:

- The key is added to the set of registered stake credentials.
- A reward account is created for this key, with a starting balance of zero. Note that [Equation \(6\)](#) uses a union override left to add a zero balance reward account.
- The certificate pointer is mapped to the new stake credential.
- Stake credential deregistration is handled by [Equation \(7\)](#). There is a precondition that the credential has been registered and that the reward balance is zero. Deregistration causes the following state transformation:
 - The key is removed from the collection of registered keys.
 - The reward account is removed.
 - The key is removed from the delegation relation.
 - The certificate pointer is removed.
- Stake credential delegation is handled by [Equation \(8\)](#). There is a precondition that the key has been registered. Delegation causes the following state transformation:
 - The delegation relation is updated so that the stake credential is delegated to the given stake pool. The use of union override here allows us to use the same rule to perform both an initial delegation and an update to an existing delegation.
- Genesis key delegation is handled by [Equation \(9\)](#). There is a precondition that the genesis key is already in the mapping genDelegs . Genesis delegation causes the following state transformation:
 - The future genesis delegation relation is updated with the new delegate to be adopted in StabilityWindow -many slots.

- Moving instantaneous rewards is handled by [Equation \(10\)](#) and [Equation \(11\)](#). There is a precondition that the current slot is early enough in the current epoch and that the available reserves or treasury are sufficient to pay for the instantaneous rewards.

The DELEG rule has ten possible predicate failures:

- In the case of a key registration certificate, if the staking credential is already registered, there is a *StakeKeyAlreadyRegistered* failure.
- In the case of a key deregistration certificate, if the key is not registered, there is a *StakeKeyNotRegistered* failure.

- In the case of a key deregistration certificate, if the associated reward account is non-zero, there is a *StakeKeyNonZeroAccountBalance* failure.
- In the case of a non-existing stake pool key in a delegation certificate, there is a *StakeDelegationImpossible* failure.
- In the case of a pool delegation certificate, there is a *WrongCertificateType* failure.
- In the case of a genesis key delegation certificate, if the genesis key is not in the domain of the genesis delegation mapping, there is a *GenesisKeyNotInMapping* failure.
- In the case of a genesis key delegation certificate, if the delegate key is in the range of the genesis delegation mapping, there is a *DuplicateGenesisDelegate* failure.
- In the case of insufficient reserves to pay the instantaneous rewards, there is a *Insufficient-ForInstantaneousRewards* failure.
- In the case that a MIR certificate is issued during the last StabilityWindow-many slots of the epoch, there is a *MIRCertificateTooLateinEpoch* failure.
- In the case of a genesis key delegation certificate, if the VRF key is in the range of the genesis delegation mapping, there is a *DuplicateGenesisVRF* failure.

$$\begin{array}{c}
\text{Deleg-Reg} \frac{c \in \text{DCert}_{\text{regkey}} \quad hk := \text{regCred } c \quad hk \notin \text{dom rewards}}{\text{slot} \quad \text{ptr} \vdash \left(\begin{array}{c} \text{rewards} \\ \text{delegations} \\ \text{ptrs} \\ f\text{GenDelegs} \\ \text{genDelegs} \\ i_{\text{rwd}} \end{array} \right) \xrightarrow[\text{DELEG}]{c} \left(\begin{array}{c} \text{rewards} \cup \{hk \mapsto 0\} \\ \text{delegations} \\ \text{ptrs} \cup \{ptr \mapsto hk\} \\ f\text{GenDelegs} \\ \text{genDelegs} \\ i_{\text{rwd}} \end{array} \right)} \quad (6)
\\
\\
\text{Deleg-Dereg} \frac{c \in \text{DCert}_{\text{deregkey}} \quad hk := \text{cwitness } c \quad hk \mapsto 0 \in \text{rewards}}{\text{slot} \quad \text{ptr} \vdash \left(\begin{array}{c} \text{rewards} \\ \text{delegations} \\ \text{ptrs} \\ f\text{GenDelegs} \\ \text{genDelegs} \\ i_{\text{rwd}} \end{array} \right) \xrightarrow[\text{DELEG}]{c} \left(\begin{array}{c} \{hk\} \not\Leftarrow \text{rewards} \\ \{hk\} \not\Leftarrow \text{delegations} \\ \text{ptrs} \not\Leftarrow \{hk\} \\ f\text{GenDelegs} \\ \text{genDelegs} \\ i_{\text{rwd}} \end{array} \right)} \quad (7)
\\
\\
\text{Deleg-Deleg} \frac{c \in \text{DCert}_{\text{delegate}} \quad hk := \text{cwitness } c \quad hk \in \text{dom rewards}}{\text{slot} \quad \text{ptr} \vdash \left(\begin{array}{c} \text{rewards} \\ \text{delegations} \\ \text{ptrs} \\ f\text{GenDelegs} \\ \text{genDelegs} \\ i_{\text{rwd}} \end{array} \right) \xrightarrow[\text{DELEG}]{c} \left(\begin{array}{c} \text{rewards} \\ \text{delegations} \sqcup \{hk \mapsto \text{dpool } c\} \\ \text{ptrs} \\ f\text{GenDelegs} \\ \text{genDelegs} \\ i_{\text{rwd}} \end{array} \right)} \quad (8)
\\
\\
\begin{array}{l}
c \in \text{DCert}_{\text{genesis}} \quad (gkh, vkh, vrf) := \text{genesisDeleg } c \\
s' := \text{slot} + \text{StabilityWindow} \quad gkh \in \text{dom genDelegs} \\
\text{cod} := \{(k, v) \mid (g \mapsto (k, v)) \in \text{genDelegs}, g \neq gkh\} \\
\text{fod} := \{(k, v) \mid ((_, g) \mapsto (k, v)) \in f\text{GenDelegs}, g \neq gkh\} \\
\text{currentOtherColdKeyHashes} := \{k \mid _ \mapsto (k, _) \in \text{cod}\} \\
\text{currentOtherVrfKeyHashes} := \{v \mid _ \mapsto (_, v) \in \text{cod}\} \\
\text{futureOtherColdKeyHashes} := \{k \mid _ \mapsto (k, _) \in \text{fod}\} \\
\text{futureOtherVrfKeyHashes} := \{v \mid _ \mapsto (_, v) \in \text{fod}\} \\
vkh \notin \text{currentOtherColdKeyHashes} \cup \text{futureOtherColdKeyHashes} \\
vrf \notin \text{currentOtherVrfKeyHashes} \cup \text{futureOtherVrfKeyHashes} \\
fdeleg := \{(s', gkh) \mapsto (vkh, vrf)\}
\end{array}
\\
\text{Deleg-Gen} \frac{}{\text{slot} \quad \text{ptr} \vdash \left(\begin{array}{c} \text{rewards} \\ \text{delegations} \\ \text{ptrs} \\ f\text{GenDelegs} \\ \text{genDelegs} \\ i_{\text{rwd}} \end{array} \right) \xrightarrow[\text{DELEG}]{c} \left(\begin{array}{c} \text{rewards} \\ \text{delegations} \\ \text{ptrs} \\ f\text{GenDelegs} \sqcup fdeleg \\ \text{genDelegs} \\ i_{\text{rwd}} \end{array} \right)} \quad (9)
\end{array}$$

Figure 23: Delegation Inference Rules

$$\begin{array}{c}
\begin{array}{l}
c \in \text{DCert}_{\text{mir}} \quad \text{mirPot } c = \text{ReservesMIR} \\
\text{slot} < \text{firstSlot} ((\text{epoch } \text{slot}) + 1) - \text{StabilityWindow} \\
(\text{irReserves}, \text{irTreasury}) := i_{\text{rwd}} \quad \text{combinedR} := \text{irReserves} \sqcup (\text{moveRewards } c) \\
\sum_{_ \mapsto \text{val} \in \text{combinedR}} \text{val} \leq \text{reserves}
\end{array} \\
\hline
\text{Deleg-Mir} \quad \begin{array}{l}
\text{slot} \\
\text{ptr} \vdash \\
\text{acct}
\end{array} \left(\begin{array}{c}
\text{rewards} \\
\text{delegations} \\
\text{ptrs} \\
\text{fGenDelegs} \\
\text{genDelegs} \\
i_{\text{rwd}}
\end{array} \right) \xrightarrow[\text{DELEG}]{c} \left(\begin{array}{c}
\text{rewards} \\
\text{delegations} \\
\text{ptrs} \\
\text{fGenDelegs} \\
\text{genDelegs} \\
(\text{combinedR}, \text{irTreasury})
\end{array} \right)
\end{array} \tag{10}$$

$$\begin{array}{c}
\begin{array}{l}
c \in \text{DCert}_{\text{mir}} \quad \text{mirPot } c = \text{TreasuryMIR} \\
\text{slot} < \text{firstSlot} ((\text{epoch } \text{slot}) + 1) - \text{StabilityWindow} \\
(\text{irReserves}, \text{irTreasury}) := i_{\text{rwd}} \quad \text{combinedT} := \text{irTreasury} \sqcup (\text{moveRewards } c) \\
\sum_{_ \mapsto \text{val} \in \text{combinedT}} \text{val} \leq \text{treasury}
\end{array} \\
\hline
\text{Deleg-Mir} \quad \begin{array}{l}
\text{slot} \\
\text{ptr} \vdash \\
\text{acct}
\end{array} \left(\begin{array}{c}
\text{rewards} \\
\text{delegations} \\
\text{ptrs} \\
\text{fGenDelegs} \\
\text{genDelegs} \\
i_{\text{rwd}}
\end{array} \right) \xrightarrow[\text{DELEG}]{c} \left(\begin{array}{c}
\text{rewards} \\
\text{delegations} \\
\text{ptrs} \\
\text{fGenDelegs} \\
\text{genDelegs} \\
(\text{irReserves}, \text{combinedT})
\end{array} \right)
\end{array} \tag{11}$$

Figure 24: Move Instantaneous Rewards Inference Rule

9.4 Stake Pool Rules

The rules for updating the part of the ledger state defining the current stake pools are given in [Figure 25](#). The calculation of stake distribution is described in [Section 11.3](#).

In the pool rules, the stake pool is identified with the hashkey of the pool operator. For each rule, again, we first check that a given certificate c is of the correct type.

- Stake pool registration is handled by [Equation \(12\)](#). It is required that the pool not be currently registered. Registration causes the following state transformation:
 - The key is added to the set of registered stake pools.
 - The pool's parameters are stored.
- Stake pool parameter updates are handled by [Equation \(13\)](#). This rule, which also matches on the certificate type `DCertRegPool`, is distinguished from [Equation \(12\)](#) by the requirement that the pool be registered.

Unlike the initial stake pool registrations, the pool parameters will not change until the next epoch, after stake distribution snapshots are taken. This gives delegators an entire epoch to respond to changes in stake pool parameters. The staging is achieved by adding updates to the mapping $fPoolParams$, which will override $poolParam$ with new values in the EPOCH transition (see [Figure 45](#)).

This rule also ends stake pool retirements. Note that $poolParams$ is **not** updated. The registration creation slot does not change.

- Stake pool retirements are handled by [Equation \(14\)](#). Given a slot number $slot$, the application of this rule requires that the planned retirement epoch e stated in the certificate is in the future, i.e. after $epoch$ (the epoch of the current slot number in this context) and that it is no more than E_{max} epochs after the current one. It is also required that the pool be registered. Note that imposing the E_{max} constraint on the system is not strictly necessary. However, forcing stake pools to announce their retirement a shorter time in advance will curb the growth of the *retiring* list in the ledger state.

The pools scheduled for retirement must be removed from the *retiring* state variable at the end of the epoch they are scheduled to retire in. This non-signaled transition (triggered, instead, directly by a change of current slot number in the environment), along with all other transitions that take place at the epoch boundary, are described in [Section 11](#).

Reregistration causes the following state transformation:

- The pool is marked to retire on the given epoch. If it was previously retiring, the retirement epoch is now updated.

The POOL rule has four predicate failures:

- In the case of a pool registration or re-registration certificate, if specified pool cost parameter is smaller than the value of the protocol parameter `minPoolCost`, there is a *StakePoolCostTooLow* failure.
- In the case of a pool retirement certificate, if the pool key is not in the domain of the stake pools mapping, there is a *StakePoolNotRegisteredOnKey* failure.
- In the case of a pool retirement certificate, if the retirement epoch is not between the current epoch and the relative maximal epoch from the current epoch, there is a *StakePoolRetirementWrongEpoch* failure.
- If the delegation certificate is not of one of the pool types, there is a *WrongCertificateType* failure.

$$\begin{array}{c}
\text{Pool-Reg} \frac{c \in \text{DCert}_{\text{regpool}} \quad hk := \text{cwitness } c \quad pool := \text{poolParam } c}{hk \notin \text{dom } poolParams \quad \text{poolCost } pool \geq \text{minPoolCost } pp} \\
\text{slot } pp \vdash \left(\begin{array}{c} poolParams \\ fPoolParams \\ retiring \end{array} \right) \xrightarrow[\text{POOL}]{c} \left(\begin{array}{c} \text{poolParams} \cup \{hk \mapsto pool\} \\ fPoolParams \\ retiring \end{array} \right) \quad (12)
\end{array}$$

$$\begin{array}{c}
\text{Pool-reReg} \frac{c \in \text{DCert}_{\text{regpool}} \quad hk := \text{cwitness } c \quad pool := \text{poolParam } c}{hk \in \text{dom } poolParams \quad \text{poolCost } pool \geq \text{minPoolCost } pp} \\
\text{slot } pp \vdash \left(\begin{array}{c} poolParams \\ fPoolParams \\ retiring \end{array} \right) \xrightarrow[\text{POOL}]{c} \left(\begin{array}{c} poolParams \\ fPoolParams \cup \{hk \mapsto pool\} \\ \{hk\} \not\vdash retiring \end{array} \right) \quad (13)
\end{array}$$

$$\begin{array}{c}
\text{Pool-Retire} \frac{c \in \text{DCert}_{\text{retirepool}} \quad hk := \text{cwitness } c \quad hk \in \text{dom } poolParams}{e := \text{retire } c \quad cepoch := \text{epoch } slot \quad cepoch < e \leq cepoch + (\text{emax } pp)} \\
\text{slot } pp \vdash \left(\begin{array}{c} poolParams \\ fPoolParams \\ retiring \end{array} \right) \xrightarrow[\text{POOL}]{c} \left(\begin{array}{c} poolParams \\ fPoolParams \\ retiring \cup \{hk \mapsto e\} \end{array} \right) \quad (14)
\end{array}$$

Figure 25: Pool Inference Rule

9.5 Delegation and Pool Combined Rules

We now combine the delegation and pool transition systems. Figure 26 gives the state, environment and transition type for the combined transition.

Delegation and Pool Combined Environment

$$\text{DPEnv} = \left(\begin{array}{ll} \text{slot} \in \text{Slot} & \text{slot} \\ \text{ptr} \in \text{Ptr} & \text{certificate pointer} \\ \text{pp} \in \text{PParams} & \text{protocol parameters} \\ \text{acnt} \in \text{Acnt} & \text{accounting state} \end{array} \right)$$

Delegation and Pool Combined State

$$\text{DPState} = \left(\begin{array}{ll} \text{dstate} \in \text{DState} & \text{delegation state} \\ \text{pstate} \in \text{PState} & \text{pool state} \end{array} \right)$$

Delegation and Pool Combined Transition

$$_ \vdash _ \xrightarrow[\text{DELPL}]{_} _ \in \mathbb{P} (\text{DPEnv} \times \text{DPState} \times \text{DCert} \times \text{DPState})$$

Figure 26: Delegation and Pool Combined Transition Type

Figure 27, gives the rules for the combined transition. Note that for any given certificate, at most one of the two rules (Equation (15) and Equation (16)) will be successful, since the pool certificates are disjoint from the delegation certificates.

Delegation and Pool Combined Rules

$$\text{Delpl-Deleg} \frac{\begin{array}{c} \text{slot} \\ \text{ptr} \vdash \text{dstate} \xrightarrow[\text{DELEG}]{c} \text{dstate}' \\ \text{acnt} \end{array}}{\begin{array}{c} \text{slot} \\ \text{ptr} \vdash \left(\begin{array}{c} \text{dstate} \\ \text{pstate} \end{array} \right) \xrightarrow[\text{DELPL}]{c} \left(\begin{array}{c} \text{dstate}' \\ \text{pstate} \end{array} \right) \\ \text{pp} \\ \text{acnt} \end{array}} \quad (15)$$

$$\text{Delpl-Pool} \frac{\begin{array}{c} \text{slot} \\ \text{pp} \vdash \text{pstate} \xrightarrow[\text{POOL}]{c} \text{pstate}' \end{array}}{\begin{array}{c} \text{slot} \\ \text{ptr} \vdash \left(\begin{array}{c} \text{dstate} \\ \text{pstate} \end{array} \right) \xrightarrow[\text{DELPL}]{c} \left(\begin{array}{c} \text{dstate} \\ \text{pstate}' \end{array} \right) \\ \text{pp} \\ \text{acnt} \end{array}} \quad (16)$$

Figure 27: Delegation and Pool Combined Transition Rules

We now describe a transition system that processes the list of certificates inside a transaction. It is defined recursively from the transition system in Figure 27 above.

Figure 28 defines the types for the delegation certificate sequence transition.

Certificate Sequence Environment

$$\text{DPSEnv} = \left(\begin{array}{ll} \text{slot} \in \text{Slot} & \text{slot} \\ \text{txIx} \in \text{Ix} & \text{transaction index} \\ \text{pp} \in \text{PParams} & \text{protocol parameters} \\ \text{tx} \in \text{Tx} & \text{transaction} \\ \text{acnt} \in \text{Acnt} & \text{accounting state} \end{array} \right)$$

$$_ \vdash _ \xrightarrow[\text{DELEGS}]{_} _ \in \mathbb{P} (\text{DPSEnv} \times \text{DPState} \times \text{DCert}^* \times \text{DPState})$$

Figure 28: Delegation sequence transition type

Figure 29 defines the transition system recursively. This definition guarantees that a certificate list (and therefore, the transaction carrying it) cannot be processed unless every certificate in it is valid. For example, if a transaction is carrying a certificate that schedules a pool retirement in a past epoch, the whole transaction will be invalid.

- The base case, when the list is empty, is captured by Equation (17). In the base case we address one final accounting detail not yet covered by the UTxO transition, namely setting the reward account balance to zero for any account that made a withdrawal. There is therefore a precondition that all withdrawals are correct, where correct means that there is a reward account for each stake credential and that the balance matches that of the reward being withdrawn. The base case triggers the following state transformation:
 - Reward accounts are set to zero for each corresponding withdrawal.

- The inductive case, when the list is non-empty, is captured by [Equation \(18\)](#). It constructs a certificate pointer given the current slot and transaction index, calls DELPL on the next certificate in the list and inductively calls DELEGS on the rest of the list. The inductive case triggers the following state transformation:
 - The delegation and pool states are (inductively) updated by the results of DELEGS, which is then updated according to DELPL.

$$\begin{array}{c}
 \text{Seq-delg-base} \text{---} \\
 \begin{array}{c}
 wdrls := \text{txwdrls } (\text{txbody } tx) \quad wdrls \subseteq \text{rewards} \\
 \text{rewards}' := \text{rewards} \sqcup \{(w, 0) \mid w \in \text{dom } wdrls\}
 \end{array} \\
 \hline
 \begin{array}{c}
 \text{slot} \\
 \text{txIx} \\
 pp \\
 tx \\
 acnt
 \end{array} \vdash \left(\begin{array}{c} \left(\begin{array}{c} \text{rewards} \\ \text{delegations} \\ ptrs \\ fGenDelegs \\ genDelegs \\ i_{rwd} \end{array} \right) \\ \left(\begin{array}{c} \text{poolParams} \\ fPoolParams \\ retiring \end{array} \right) \end{array} \right) \xrightarrow[\text{DELEGS}]{\epsilon} \left(\begin{array}{c} \left(\begin{array}{c} \text{rewards}' \\ \text{delegations} \\ ptrs \\ fGenDelegs \\ genDelegs \\ i_{rwd} \end{array} \right) \\ \left(\begin{array}{c} \text{poolParams} \\ fPoolParams \\ retiring \end{array} \right) \end{array} \right)
 \end{array} \tag{17}$$

$$\begin{array}{c}
 \text{slot} \\
 \text{txIx} \\
 pp \\
 tx \\
 acnt
 \end{array} \vdash dpstate \xrightarrow[\text{DELEGS}]{\Gamma} dpstate'$$

$$\begin{array}{c}
 c \in \text{DCert}_{\text{delegate}} \Rightarrow \text{dpool } c \in \text{dom } \text{poolParams} \\
 ptr := (\text{slot}, \text{txIx}, \text{len } \Gamma)
 \end{array}$$

$$\begin{array}{c}
 \text{slot} \\
 ptr \\
 pp \\
 acnt
 \end{array} \vdash dpstate' \xrightarrow[\text{DELPL}]{c} dpstate''$$

$$\text{Seq-delg-ind} \text{---} \begin{array}{c} \text{slot} \\ \text{txIx} \\ pp \\ tx \\ acnt \end{array} \vdash dpstate \xrightarrow[\text{DELEGS}]{\Gamma; c} dpstate'' \tag{18}$$

Figure 29: Delegation sequence rules

The DELEGS rule has two predicate failures:

- In the case of a key delegation certificate, if the pool key is not registered, there is a *DelegateeNotRegistered* failure.
- If the withdrawals mapping of the transaction is not a subset of the rewards mapping of the delegation state, there is a *WithdrawalsNotInRewards* failure.

10 Ledger State Transition

The entire state transformation of the ledger state caused by a valid transaction can now be given as the combination of the UTxO transition and the delegation transitions.

Figure 30 defines the types for this transition. The environment for this rule consists of:

- The current slot.
- The transaction index within the current block.
- The protocol parameters.
- The accounting state.

The ledger state consists of:

- The UTxO state.
- The delegation and pool states.

Ledger environment

$$\text{LEnv} = \left(\begin{array}{ll} \text{slot} \in \text{Slot} & \text{current slot} \\ \text{txIx} \in \text{Ix} & \text{transaction index} \\ \text{pp} \in \text{PParams} & \text{protocol parameters} \\ \text{acnt} \in \text{Acnt} & \text{accounting state} \end{array} \right)$$

Ledger state

$$\text{LState} = \left(\begin{array}{ll} \text{utxoSt} \in \text{UTxOState} & \text{UTxO state} \\ \text{dpstate} \in \text{DPState} & \text{delegation and pool state} \end{array} \right)$$

Ledger transitions

$$- \vdash - \xrightarrow[\text{LEDGER}]{} - \subseteq \mathbb{P} (\text{LEnv} \times \text{LState} \times \text{Tx} \times \text{LState})$$

Figure 30: Ledger transition-system types

Figure 30 defines the ledger state transition. It has a single rule, which first calls the UTXOW transition, then calls the DELEGS transition.

$$\begin{array}{c}
\text{slot} \\
\text{txIx} \\
pp \vdash dpstate \xrightarrow[\text{DELEGS}]{\text{txcerts (txbody tx)}} dpstate' \\
tx \\
acnt \\
\\
(dstate, pstate) := dpstate \\
(-, -, -, genDelegs, -) := dstate \\
(poolParams, -, -) := pstate \\
\\
\text{slot} \\
pp \\
poolParams \vdash utxoSt \xrightarrow[\text{UTXOW}]{tx} utxoSt' \\
genDelegs \\
\hline
\text{ledger} \vdash \begin{array}{c} \text{slot} \\ \text{txIx} \\ pp \\ acnt \end{array} \vdash \left(\begin{array}{c} utxoSt \\ dpstate \end{array} \right) \xrightarrow[\text{LEDGER}]{tx} \left(\begin{array}{c} \textcolor{blue}{utxoSt'} \\ \textcolor{blue}{dpstate'} \end{array} \right)
\end{array} \tag{19}$$

Figure 31: Ledger inference rule

The transition system LEDGER in Figure 31 is iterated in LEDGERS in order to process a list of transactions.

Ledger Sequence transitions

$$- \vdash - \xrightarrow[\text{LEDGERS}]{} - \subseteq \mathbb{P} ((\text{Slot} \times \text{PParams} \times \text{Coin}) \times \text{LState} \times \text{Tx}^* \times \text{LState})$$

Figure 32: Ledger Sequence transition-system types

$$\begin{array}{c}
 \text{Seq-ledger-base} \xrightarrow{\quad} \quad \quad \quad (20) \\
 \begin{array}{c}
 \text{slot} \\
 pp \vdash ls \xrightarrow[\text{LEDGERS}]{\epsilon} ls \\
 \text{acnt}
 \end{array}
 \end{array}$$

$$\begin{array}{c}
 \begin{array}{c}
 \text{slot} \\
 pp \vdash ls \xrightarrow[\text{LEDGERS}]{\Gamma} ls' \\
 \text{acnt}
 \end{array}
 \quad
 \begin{array}{c}
 \text{slot} \\
 \text{len } \Gamma - 1 \vdash ls' \xrightarrow[\text{LEDGER}]{tx} ls'' \\
 pp \\
 \text{acnt}
 \end{array} \\
 \text{Seq-ledger-ind} \xrightarrow{\quad} \quad \quad \quad (21) \\
 \begin{array}{c}
 \text{slot} \\
 pp \vdash ls \xrightarrow[\text{LEDGERS}]{\Gamma; tx} ls'' \\
 \text{acnt}
 \end{array}
 \end{array}$$

Figure 33: Ledger sequence rules

11 Rewards and the Epoch Boundary

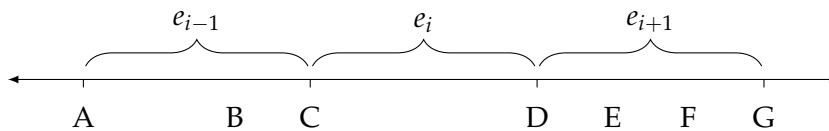
This chapter introduces the epoch boundary transition system and the related reward calculation.

The transition system is defined in Section 11.7, and involves taking stake distribution snapshots (Sections 11.3 and 11.4), retiring stake pools (Section 11.5), and performing protocol updates (Section 11.6). The reward calculation, defined in Sections 11.8 and 11.9, distributes the leader election rewards.

11.1 Overview of the Reward Calculation

The rewards for a given epoch e_i involve the two epochs surrounding it. In particular, the stake distribution will come from the previous epoch and the rewards will be calculated in the following epoch. More concretely:

- (A) A stake distribution snapshot is taken at the beginning of epoch e_{i-1} .
- (B) The randomness for leader election is fixed during epoch e_{i-1} .
- (C) Epoch e_i begins.
- (D) Epoch e_i ends. A snapshot is taken of the stake pool performance during epoch e_i . A snapshot is also taken of the fee pot and the decayed deposit values.
- (E) The snapshots from (D) are stable and the reward calculation can begin.
- (F) The reward calculation is finished and an update to the ledger state is ready to be applied.
- (G) Rewards are given out.



We must therefore store the last three stake distributions. The mnemonic “mark, set, go” will be used to keep track of the snapshots, where the label “mark” refers to the most recent snapshot, and “go” refers to the snapshot that is ready to be used in the reward calculation. In the above diagram, the snapshot taken at (A) is labeled “mark” during epoch e_{i-1} , “set” during epoch e_i and “go” during epoch e_{i+1} . At (G) the snapshot taken at (A) is no longer needed and will be discarded.

The two main transition systems in this section are:

- The transition system named EPOCH, which is defined in Section 11.7, covers what happens at the epoch boundary, such as at (A), (C), (D) and (G).
- The transition named RUPD, which is defined in Section 12.7, covers the reward calculation that happens between (E) and (F).



NOTE

Between time D and E we are concerned with chain growth and stability. Therefore this duration can be stated as 2k blocks (to state it in slots requires details about the particular version of the Ouroboros protocol). The duration between F and G is also 2k blocks. Between E and F a single honest block is enough to ensure a random nonce.

11.2 Helper Functions and Accounting Fields

Figure 34 defines four helper functions needed throughout the rest of the section.

- The function *obligation* calculates the the minimal amount of coin needed to pay out all deposit refunds.
- The function *poolStake* filters the stake distribution to one stake pool.

Total possible refunds

$$\begin{aligned} \text{obligation} &\in \text{PParams} \rightarrow (\text{Credential}_{\text{stake}} \mapsto \text{Coin}) \rightarrow (\text{KeyHash}_{\text{pool}} \mapsto \text{PoolParam}) \rightarrow \text{Coin} \\ \text{obligation } pp \text{ rewards } poolParams &= \\ &(\text{keyDeposit } pp) \cdot |\text{rewards}| + (\text{poolDeposit } pp) \cdot |poolParams| \end{aligned}$$

Filter Stake to one Pool

$$\begin{aligned} \text{poolStake} &\in \text{KeyHash}_{\text{pool}} \rightarrow (\text{KeyHash}_{\text{stake}} \mapsto \text{KeyHash}_{\text{pool}}) \rightarrow \text{Stake} \rightarrow \text{Stake} \\ \text{poolStake } hk \text{ delegs } stake &= \text{dom } (delegs \triangleright \{hk\}) \triangleleft stake \end{aligned}$$

Figure 34: Helper Functions used in Rewards and Epoch Boundary

The Figure 35 lists the accounting fields, denoted by *Acnt*, which will be used throughout this section. It consists of:

- The value *treasury* tracks the amount of coin currently stored in the treasury. Initially there will be no way to remove these funds.
- The value *reserves* tracks the amount of coin currently stored in the reserves. This pot is used to pay rewards.

More will be said about the general accounting system in Section 11.9.

Accounting Fields

$$\text{Acnt} = \left(\begin{array}{ll} \text{treasury} \in \text{Coin} & \text{treasury pot} \\ \text{reserves} \in \text{Coin} & \text{reserve pot} \end{array} \right)$$

Figure 35: Accounting fields

11.3 Stake Distribution Calculation

This section defines the stake distribution calculations. Figure 36 introduces three new derived types:

- *BlocksMade* represents the number of blocks each stake pool produced during an epoch.
- *Stake* represents the amount of stake (in *Coin*) controlled by each stake pool.

The stake distribution calculation is given in Figure 37.

- *aggregate₊* takes a relation on $A \times B$, where B is any monoid $(B, +, e)$ and returns a map from each $a \in A$ to the “sum” (using the monoidal $+$ operation) of all $b \in B$ such that $(a, b) \in A \times B$.

Derived types

$$\begin{array}{lll}
\text{blocks} \in \text{BlocksMade} & = & \text{KeyHash}_{\text{pool}} \mapsto \mathbb{N} \quad \text{blocks made by stake pools} \\
\text{stake} \in \text{Stake} & = & \text{Credential} \mapsto \text{Coin} \quad \text{stake}
\end{array}$$

Figure 36: Epoch definitions

- `stakeDistr` uses the `aggregate+` function and several relations to compute the stake distribution, mapping each hashkey to the total coin under its control. Keys that are not both registered and delegated are filtered out. The relation passed to `aggregate+` is made up of:
 - `stakeCredb-1`, relating credentials to (base) addresses
 - `(addrPtr ∘ ptr)-1`, relating credentials to (pointer) addresses
 - `range utxo`, relating addresses to coins
 - `stakeCredr-1 ∘ rewards`, relating (reward) addresses to coins

The notation for relations is explained in Section 2.

Aggregation (for a monoid B)

$$\begin{aligned}
&\text{aggregate}_+ \in \mathbb{P} (A \times B) \rightarrow (A \mapsto B) \\
&\text{aggregate}_+ R = \left\{ a \mapsto \sum_{(a,b) \in R} b \mid a \in \text{dom } R \right\}
\end{aligned}$$

Stake Distribution (using functions and maps as relations)

`stakeDistr` \in `UTxO` \rightarrow `DState` \rightarrow `PState` \rightarrow `Snapshot`

`stakeDistr utxo dstate pstate =`

`((dom activeDelegs) \triangleleft (aggregate+ stakeRelation), delegations, poolParams)`

where

`(rewards, delegations, ptrs, $_$ $_$ $_$) = dstate`

`(poolParams, $_$ $_$) = pstate`

`stakeRelation = ((stakeCredb-1 \cup (addrPtr \circ ptr)-1) \circ (range utxo)) \cup (stakeCredr-1 \circ rewards)`

`activeDelegs = (dom rewards) \triangleleft delegations \triangleright (dom poolParams)`

Figure 37: Stake Distribution Function

11.4 Snapshot Transition

The state transition types for stake distribution snapshots are given in Figure 38. Each snapshot consists of:

- *stake*, a stake distribution, which is defined in Figure 36 as a mapping of credentials to coin.
- *delegations*, a delegation map, mapping credentials to stake pools.
- *poolParameters*, storing the pool parameters of each stake pool.

The type Snapshots contains the information needing to be saved on the epoch boundary:

- *pstake_{mark}*, *pstake_{set}* and *pstake_{go}* are the three snapshots as explained in Section 11.1.
- *feeSS* stores the fees which are added to the reward pot during the next reward update calculation, which is then subtracted from the fee pot on the epoch boundary.

Snapshots

$$\text{Snapshot} = \left(\begin{array}{ll} \text{stake} \in \text{Stake} & \text{stake distribution} \\ \text{delegations} \in \text{Credential} \mapsto \text{KeyHash}_{\text{pool}} & \text{stake delegations} \\ \text{poolParameters} \in \text{KeyHash}_{\text{pool}} \mapsto \text{PoolParam} & \text{pool parameters} \end{array} \right)$$

$$\text{Snapshots} = \left(\begin{array}{ll} \text{pstake}_{\text{mark}} \in \text{Snapshot} & \text{newest stake} \\ \text{pstake}_{\text{set}} \in \text{Snapshot} & \text{middle stake} \\ \text{pstake}_{\text{go}} \in \text{Snapshot} & \text{oldest stake} \\ \text{feeSS} \in \text{Coin} & \text{fee snapshot} \end{array} \right)$$

Snapshot transitions

$$- \vdash - \xrightarrow{\text{SNAP}} - \subseteq \mathbb{P} (\text{LState} \times \text{Snapshots} \times \text{Snapshots})$$

Figure 38: Snapshot transition-system types

The snapshot transition rule is given in Figure 39. This transition has no preconditions and results in the following state change:

- The oldest snapshot is replaced with the penultimate one.
- The penultimate snapshot is replaced with the newest one.
- The newest snapshot is replaced with one just calculated.
- The current fees pot is stored in *feeSS*. Note that this value will not change during the epoch, unlike the *fees* value in the UTxO state.

$$\begin{array}{c}
 ((utxo, _fees, _), (dstate, pstate)) := lstate \\
 stake := stakeDistr\ utxo\ dstate\ pstate \\
 \hline
 \text{Snapshot} \quad lstate \vdash \begin{pmatrix} pstake_{mark} \\ pstake_{set} \\ pstake_{go} \\ feeSS \end{pmatrix} \xrightarrow{\text{SNAP}} \begin{pmatrix} stake \\ pstake_{mark} \\ pstake_{set} \\ fees \end{pmatrix}
 \end{array} \quad (22)$$

Figure 39: Snapshot Inference Rule

11.5 Pool Reaping Transition

Figure 40 defines the types for the pool reap transition, which is responsible for removing pools slated for retirement in the given epoch.

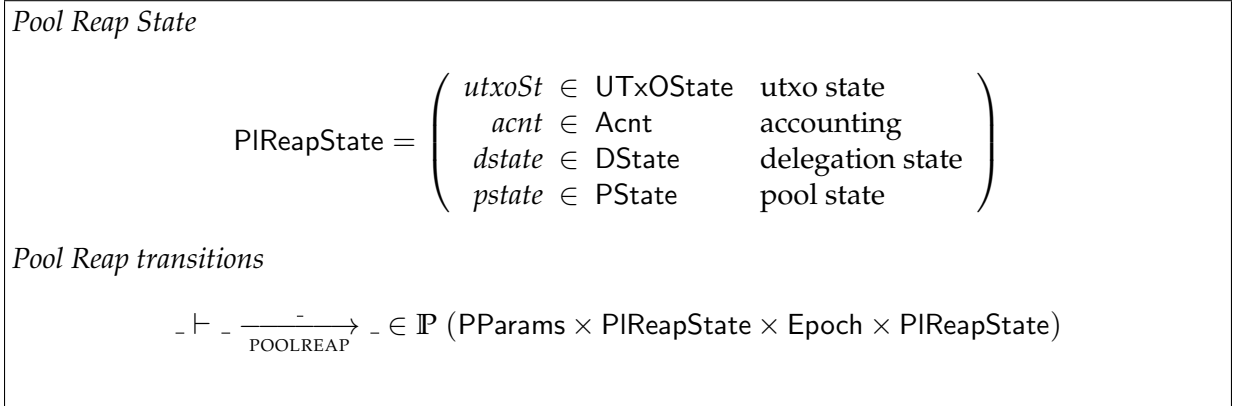


Figure 40: Pool Reap Transition

The pool-reap transition rule is given in Figure 41. This transition has no preconditions and results in the following state change:

- For each retiring pool, the refund for the pool registration deposit is added to the pool's registered reward account, provided the reward account is still registered.
- The sum of all the refunds attached to unregistered reward accounts are added to the treasury.
- The deposit pool is reduced by the amount of claimed and unclaimed refunds.
- Any delegation to a retiring pool is removed.
- Each retiring pool is removed from all four maps in the pool state.

$$\begin{aligned}
& \text{retired} := \text{dom}(\text{retiring}^{-1} e) \\
& pr := \{hk \mapsto (\text{poolDeposit } pp) \mid hk \in \text{retired}\} \\
& \text{rewardAcnts} := \{hk \mapsto \text{poolRAcnt } pool \mid hk \mapsto pool \in \text{retired} \triangleleft \text{poolParams}\} \\
& \text{rewardAcnts}' := \left\{ a \mapsto c \mid \begin{array}{l} hk \mapsto c \in pr, \\ hk \mapsto a \in \text{rewardAcnts} \end{array} \right\} \\
& \text{refunds} := \text{dom } \text{rewards} \triangleleft \text{rewardAcnts}' \\
& m\text{Refunds} := \text{dom } \text{rewards} \not\triangleleft \text{rewardAcnts}' \\
& \text{refunded} := \sum_{_ \mapsto c \in \text{refunds}} c \\
& \text{unclaimed} := \sum_{_ \mapsto c \in m\text{Refunds}} c
\end{aligned}$$

Pool-Reap

$$pp \vdash \left(\begin{array}{c} \text{utxo} \\ \text{deposits} \\ \text{fees} \\ \text{ups} \\ \\ \text{treasury} \\ \text{reserves} \\ \\ \text{rewards} \\ \text{delegations} \\ \text{ptrs} \\ \text{genDelegs} \\ \text{fGenDelegs} \\ i_{\text{rwd}} \\ \\ \text{poolParams} \\ \text{fPoolParams} \\ \text{retiring} \end{array} \right) \xrightarrow[\text{POOLREAP}]{e} \left(\begin{array}{c} \text{utxo} \\ \text{deposits} - (\text{unclaimed} + \text{refunded}) \\ \text{fees} \\ \text{ups} \\ \\ \text{treasury} + \text{unclaimed} \\ \text{reserves} \\ \\ \text{rewards} \cup_+ \text{refunds} \\ \text{delegations} \not\triangleright \text{retired} \\ \text{ptrs} \\ \text{genDelegs} \\ \text{fGenDelegs} \\ i_{\text{rwd}} \\ \\ \text{retired} \not\triangleleft \text{poolParams} \\ \text{retired} \not\triangleleft \text{fPoolParams} \\ \text{retired} \not\triangleleft \text{retiring} \end{array} \right) \quad (23)$$

Figure 41: Pool Reap Inference Rule

11.6 Protocol Parameters Update Transition

Finally, reaching the epoch boundary may trigger a change in the protocol parameters. The protocol parameters environment consists of the delegation and pool states, and the signal is an optional new collection of protocol parameters. The state change is a change of the UTxOState, the Acnt states and the current PParams. The type of this state transition is given in Figure 42.

New Proto Param environment

$$\text{NewPParamEnv} = \left(\begin{array}{ll} dstate \in \text{DState} & \text{delegation state} \\ pstate \in \text{PState} & \text{pool state} \end{array} \right)$$

New Proto Param States

$$\text{NewPParamState} = \left(\begin{array}{ll} utxoSt \in \text{UTxOState} & \text{utxo state} \\ acnt \in \text{Acnt} & \text{accounting} \\ pp \in \text{PParams} & \text{current protocol parameters} \end{array} \right)$$

New Proto Param transitions

$$_ \vdash _ \xrightarrow{\text{NEWPP}} _ \subseteq \mathbb{P} (\text{NewPParamEnv} \times \text{NewPParamState} \times \text{PParams}^? \times \text{NewPParamState})$$

Helper Functions

$$\text{updatePpup} \in \text{UTxOState} \rightarrow \text{PParams} \rightarrow \text{UTxOState}$$

$$\text{updatePpup } utxoSt \ pp = \begin{cases} (utxo, \text{deposits}, \text{fees}, (fpup, \emptyset)) & \text{canFollow} \\ (utxo, \text{deposits}, \text{fees}, (\emptyset, \emptyset)) & \text{otherwise} \end{cases}$$

where

$$\begin{aligned} \text{canFollow} &= \forall ps \in \text{range } pup, \ pv \mapsto v \in ps \implies \text{pvCanFollow } (pv \ pp) \ v \\ (utxo, \text{deposits}, \text{fees}, (pup, fpup)) &= utxoSt \end{aligned}$$

Figure 42: New Proto Param transition-system types

Figure 43 defines the new protocol parameter transition. The transition has two rules, depending on whether or not the new protocol parameters meet some requirements. In particular, we require that the new parameters would not incur a debt of the system that can not be covered by the reserves, and that the max block size is greater than the sum of the max transaction size and the max header size. If the requirements are met, the new protocol parameters are accepted, the proposal is reset, and the reserves are adjusted to account for changes in the deposits. Otherwise, the only change is that the proposal is reset.

The NEWPP rule also cleans up the protocol parameter update proposals, by calling `updatePpup` on the UTxO state. The `updatePpup` sets the protocol parameter updates to the future protocol parameter updates provided the protocol versions all can follow from the version given in the protocol parameters, or the emptyset otherwise. In any case, the future protocol parameters update proposals are set to the empty set. If new protocol parameters are being adopted, then these is the value given to `updatePpup`, otherwise the old parameters are given.

Regarding adjusting the reserves for changes in the deposits, one of three things happens:

- If the new protocol parameters mean that **fewer** funds are required in the deposit pot to cover all possible refunds, then the excess is moved to the reserves.
- If the new protocol parameters mean that **more** funds are required in the deposit pot to

cover all possible refunds and the difference is **less** than the reserve pot, then funds are moved from the reserve pot to cover the difference.

- If the new protocol parameters mean that **more** funds are required in the deposit pot to cover all possible refunds and the difference is **more** than the reserve pot, then Rule [25](#) meets the precondition and the only change of state is that the update proposals are reset.

Note that here, unlike most of the inference rules in this document, the $utxoSt'$ and the $acnt'$ do not come from valid UTxO or accounts transitions in the antecedent. We simply define the consequent transition using these directly (instead of listing all the fields in both states in the consequent transition). It is done this way here for ease of reading.

$$\begin{array}{c}
pp_{new} \neq \diamond \\
\begin{array}{lcl}
(utxo, deposits, fees, pup) & := & utxoSt \\
(rewards, _, _, _, _, i_{rwd}) & := & dstate \\
(poolParams, _, _) & := & pstate \\
oblig_{cur} & := & obligation\ pp\ rewards\ poolParams \\
oblig_{new} & := & obligation\ pp_{new}\ rewards\ poolParams \\
diff & := & oblig_{cur} - oblig_{new}
\end{array} \\
\\
\begin{array}{lcl}
oblig_{cur} = deposits \\
reserves + diff \geq \sum_{\vdash \rightarrow val \in i_{rwd}} val \\
maxTxSize\ pp_{new} + maxHeaderSize\ pp_{new} < maxBlockSize\ pp_{new}
\end{array} \\
\\
\begin{array}{lcl}
utxoSt' & := & (utxo, \textcolor{blue}{oblig_{new}}, fees, pup) \\
utxoSt'' & := & updatePpup\ utxoSt'\ pp_{new}
\end{array} \\
\\
\begin{array}{lcl}
(treasury, reserves) & := & acnt \\
acnt' & := & (treasury, \textcolor{blue}{reserves + diff})
\end{array} \\
\hline
\text{New-Proto-Param-Accept} \quad \frac{dstate \quad pstate \vdash \left(\begin{array}{c} utxoSt \\ acnt \\ pp \end{array} \right) \xrightarrow[\text{NEWPP}]{pp_{new}} \left(\begin{array}{c} \textcolor{blue}{utxoSt''} \\ \textcolor{blue}{acnt'} \\ \textcolor{blue}{pp_{new}} \end{array} \right)}{(24)}
\end{array}$$

$$\begin{array}{c}
\left(\begin{array}{c}
pp_{new} = \diamond \\
\vee \\
reserves + diff < \sum_{\vdash \rightarrow val \in i_{rwd}} val \\
\vee \\
maxTxSize\ pp_{new} + maxHeaderSize\ pp_{new} \geq maxBlockSize\ pp_{new}
\end{array} \right) \\
\\
\begin{array}{lcl}
(utxo, deposits, fees, pup) & := & utxoSt \\
(rewards, _, _, _, _, i_{rwd}) & := & dstate \\
(poolParams, _, _) & := & pstate \\
oblig_{cur} & := & obligation\ pp\ rewards\ poolParams \\
oblig_{new} & := & obligation\ pp_{new}\ rewards\ poolParams \\
diff & := & oblig_{cur} - oblig_{new}
\end{array} \\
\\
\begin{array}{lcl}
utxoSt' & := & updatePpup\ utxoSt\ pp
\end{array} \\
\hline
\text{New-Proto-Param-Denied} \quad \frac{dstate \quad pstate \vdash \left(\begin{array}{c} utxoSt \\ acnt \\ pp \end{array} \right) \xrightarrow[\text{NEWPP}]{pp_{new}} \left(\begin{array}{c} \textcolor{blue}{utxoSt'} \\ acnt \\ pp \end{array} \right)}{(25)}
\end{array}$$

Figure 43: New Proto Param Inference Rule

11.7 Complete Epoch Boundary Transition

Finally, it is possible to define the complete epoch boundary transition type, which is defined in Figure 44. The transition has no environment. The state is made up of the the accounting state, the snapshots, the ledger state and the protocol parameters. The transition uses a helper function `votedValue` which returns the consensus value of update proposals in the event that consensus is met. **Note that `votedValue` is only well-defined if *quorum* is greater than half the number of core nodes, i.e. $Quorum > |genDelegs|/2$.**

Epoch States

$$\text{EpochState} = \left(\begin{array}{ll} acnt \in \text{Acnt} & \text{accounting} \\ ss \in \text{Snapshots} & \text{snapshots} \\ ls \in \text{LState} & \text{ledger state} \\ prevPp \in \text{PParams} & \text{previous protocol parameters} \\ pp \in \text{PParams} & \text{protocol parameters} \end{array} \right)$$

Epoch transitions

$$\vdash - \xrightarrow[\text{EPOCH}]{-} - \subseteq \mathbb{P} (\text{EpochState} \times \text{Epoch} \times \text{EpochState})$$

Accessor Functions

$$\text{getIR} \in \text{EpochState} \rightarrow (\text{Credential}_{\text{stake}} \mapsto \text{Coin}) \quad \text{get instantaneous rewards}$$

Helper Functions

$$\text{votedValue} \in (\text{KeyHash}_G \mapsto \text{PParamsUpdate}) \rightarrow \text{PParams} \rightarrow \mathbb{N} \rightarrow \text{PParamsUpdate}^?$$

$$\text{votedValue } pup \ pp \ quorum = \begin{cases} pp \sqcup p & \exists ! p \in \text{range } pup \ (|pup \triangleright p| \geq quorum) \\ \diamond & \text{otherwise} \end{cases}$$

Figure 44: Epoch transition-system types

The epoch transition rule calls SNAP, POOLREAP and NEWPP in sequence. It also stores the previous protocol parameters in `prevPp`. The previous protocol parameters will be used for the reward calculation in the upcoming epoch, note that they correspond to the epoch for which the rewards are being calculated. Additionally, this transition also adopts the pool parameters `fPoolParams` corresponding to the pool re-registration certificates which we submitted late in the ending epoch. The ordering of these rules is important. The stake pools which will be updated by `fPoolParams` or reaped during the POOLREAP transition must still be a part of the new snapshot, and so SNAP must occur before these two actions. Moreover, SNAP sets the deposit pot equal to current obligation, which is a property that is preserved by POOLREAP and which is necessary for the preservation of Ada property in the NEWPP transition.

$$\begin{array}{c}
lstate \vdash ss \xrightarrow[\text{SNAP}]{} ss' \\
\\
(utxoSt, (dstate, pstate)) := ls \\
(poolParams, fPoolParams, retiring) := pstate \\
pstate' := (poolParams \sqcup fPoolParams, \emptyset, retiring) \\
\\
pp \vdash \begin{pmatrix} utxoSt \\ acnt \\ dstate \\ pstate' \end{pmatrix} \xrightarrow[\text{POOLREAP}]^e \begin{pmatrix} utxoSt' \\ acnt' \\ dstate' \\ pstate'' \end{pmatrix} \\
\\
(_ _ _ (pup, _)) := utxoSt' \\
pp_{new} := \text{votedValue } pup \text{ } pp \text{ } \text{Quorum} \\
dstate' \vdash \begin{pmatrix} utxoSt' \\ acnt' \\ pp \end{pmatrix} \xrightarrow[\text{NEWPP}]^{pp_{new}} \begin{pmatrix} utxoSt'' \\ acnt'' \\ pp' \end{pmatrix} \\
\\
\text{Epoch} \frac{ls' := (utxoSt'', (dstate', pstate''))}{\vdash \begin{pmatrix} acnt \\ ss \\ ls \\ prevPp \\ pp \end{pmatrix} \xrightarrow[\text{EPOCH}]^e \begin{pmatrix} acnt'' \\ ss' \\ ls' \\ pp \\ pp' \end{pmatrix}} \quad (26)
\end{array}$$

Figure 45: Epoch Inference Rule

11.8 Rewards Distribution Calculation

This section defines the reward calculation for the proof of stake leader election. Figure 46 defines the pool reward as described in section 5.5.2 of [SL-D1].

- The function `maxPool` gives the maximum reward a stake pool can receive in an epoch. This is a fraction of the total available rewards for the epoch. The result depends on the pool's relative stake, the pool's pledge and the following protocol parameters:
 - a_0 , the leader-stake influence
 - n_{opt} , the optimal number of saturated stake pools
- The function `poolReward` gives the total rewards available to be distributed to the members of the given pool. It depends on the protocol parameter d , the relative stake σ , the number n of blocks the pool added to the chain and the total number \bar{N} of blocks added to the chain in the last epoch.

Maximal Reward Function, called $f(s, \sigma)$ in section 5.5.2 of [SL-D1]

$$\begin{aligned} \text{maxPool} &\in \text{PParams} \rightarrow \text{Coin} \rightarrow [0, 1] \rightarrow [0, 1] \rightarrow \text{Coin} \\ \text{maxPool } pp \ R \ \sigma \ p_r &= \left\lfloor \frac{R}{1 + a_0} \cdot \left(\sigma' + p' \cdot a_0 \cdot \frac{\sigma' - p' \frac{z_0 - \sigma'}{z_0}}{z_0} \right) \right\rfloor \end{aligned}$$

where

$$\begin{aligned} a_0 &= \text{influence } pp \\ n_{opt} &= \text{nopt } pp \\ z_0 &= 1/n_{opt} \\ \sigma' &= \min(\sigma, z_0) \\ p' &= \min(p_r, z_0) \end{aligned}$$

Actual Reward Function, called \hat{f} in section 5.5.2 of [SL-D1]

$$\begin{aligned} \text{poolReward} &\in [0, 1] \rightarrow [0, 1] \rightarrow \mathbb{N} \rightarrow \mathbb{N} \rightarrow \text{Coin} \rightarrow \text{Coin} \\ \text{poolReward } d \ \sigma \ n \ \bar{N} \ f &= \lfloor \bar{p} \cdot f \rfloor \end{aligned}$$

where

$$\begin{aligned} \bar{p} &= \begin{cases} \frac{\beta}{\sigma} & \text{if } d < 0.8 \\ 1 & \text{otherwise} \end{cases} \\ \beta &= \frac{n}{\max(1, \bar{N})} \end{aligned}$$

Figure 46: Functions used in the Reward Calculation

Figure 47 gives the calculation for splitting the pool rewards with its members, as described in 6.5.2 of [SL-D1]. The portion of rewards allocated to the pool operator and owners is different than that of the members.

- The r_{operator} function calculates the leader reward, based on the pool cost, margin and the proportion of the pool's total stake. Note that this reward will go to the reward account specified in the pool registration certificate.
- The r_{member} function calculates the member reward, proportionally to their stake after the cost and margin are removed.

Pool leader reward, from section 5.5.3 of [SL-D1]

$$r_{\text{operator}} \in \text{Coin} \rightarrow \text{PoolParam} \rightarrow [0, 1] \rightarrow (0, 1] \rightarrow \text{Coin}$$

$$r_{\text{operator}} \hat{f} \text{ pool } s \sigma = \begin{cases} \hat{f} & \hat{f} \leq c \\ c + \left\lfloor (\hat{f} - c) \cdot (m + (1 - m) \cdot \frac{s}{\sigma}) \right\rfloor & \text{otherwise.} \end{cases}$$

where

$$c = \text{poolCost pool}$$

$$m = \text{poolMargin pool}$$

Pool member reward, from section 5.5.3 of [SL-D1]

$$r_{\text{member}} \in \text{Coin} \rightarrow \text{PoolParam} \rightarrow [0, 1] \rightarrow (0, 1] \rightarrow \text{Coin}$$

$$r_{\text{member}} \hat{f} \text{ pool } t \sigma = \begin{cases} 0 & \hat{f} \leq c \\ \left\lfloor (\hat{f} - c) \cdot (1 - m) \cdot \frac{t}{\sigma} \right\rfloor & \text{otherwise.} \end{cases}$$

where

$$c = \text{poolCost pool}$$

$$m = \text{poolMargin pool}$$

Figure 47: Functions used in the Reward Splitting

Finally, the full reward calculation is presented in Figure 48. The calculation is done pool-by-pool.

- The `rewardOnePool` function calculates the rewards given out to each member of a given pool. The pool leader is identified by the stake credential of the pool operator. The function returns the rewards, calculated as follows:
 - p_{stake} , the total amount of stake controlled by the stake pool.
 - o_{stake} , the total amount of stake controlled by the stake pool operator and owners
 - σ , the total proportion of stake controlled by the stake pool.
 - \bar{N} , the expected number of blocks the pool should have produced.
 - p_{pledge} , the pool's pledge in lovelace.
 - p_r , the pool's pledge, as a proportion of active stake.
 - maxP , maximum rewards the pool can claim if the pledge is met, and zero otherwise.

- *poolR*, the pool's actual reward, based on its performance.
 - *mRewards*, the member's rewards as a mapping of reward accounts to coin.
 - *lReward*, the leader's reward as coin.
 - *potentialRewards*, the combination of *mRewards* and *lRewards*.
 - *rewards*, the restriction of *potentialRewards* to the active reward accounts.
- The reward function applies *rewardOnePool* to each registered stake pool.

Calculation to reward a single stake pool

$\text{rewardOnePool} \in \text{PParams} \rightarrow \text{Coin} \rightarrow \mathbb{N} \rightarrow \mathbb{N} \rightarrow \text{KeyHash} \rightarrow \text{PoolParam}$
 $\rightarrow \text{Stake} \rightarrow \text{Coin} \rightarrow \mathbb{P} \text{ Addr}_{\text{rwd}} \rightarrow (\text{Addr}_{\text{rwd}} \mapsto \text{Coin})$
 $\text{rewardOnePool } pp \ R \ n \ \bar{N} \ \text{poolHK} \ \text{pool} \ \text{stake} \ \text{tot} \ \text{addrs}_{\text{rew}} = \text{rewards}$
where
 $p\text{stake} = \sum_{_ \mapsto c \in \text{stake}} c$
 $o\text{stake} = \sum_{\substack{hk \mapsto c \in \text{stake} \\ hk \in (\text{poolOwners } \text{pool})}} c$
 $\sigma = p\text{stake} / \text{tot}$
 $p\text{ledge} = \text{poolPledge } \text{pool}$
 $p_r = p\text{ledge} / \text{tot}$
 $\text{maxP} = \begin{cases} \text{maxPool } pp \ R \ \sigma \ p_r & p\text{ledge} \leq o\text{stake} \\ 0 & \text{otherwise.} \end{cases}$
 $\text{poolR} = \text{poolReward } (d \ pp) \ \sigma \ n \ \bar{N} \ \text{maxP}$
 $m\text{Rewards} = \left\{ \text{addr}_{\text{rwd}} \ hk \mapsto r_{\text{member}} \ \text{poolR} \ \text{pool} \ \frac{c}{\text{tot}} \ \sigma \mid hk \mapsto c \in \text{stake}, \ hk \neq \text{poolHK} \right\}$
 $l\text{Reward} = r_{\text{operator}} \ \text{poolR} \ \text{pool} \ \frac{o\text{stake}}{\text{tot}} \ \sigma$
 $\text{potentialRewards} = m\text{Rewards} \cup \{(\text{poolRAcnt } \text{pool}) \mapsto l\text{Reward}\}$
 $\text{rewards} = \text{addrs}_{\text{rew}} \triangleleft \text{potentialRewards}$

Calculation to reward all stake pools

$\text{reward} \in \text{PParams} \rightarrow \text{BlocksMade} \rightarrow \text{Coin} \rightarrow \mathbb{P} \text{ Addr}_{\text{rwd}} \rightarrow (\text{KeyHash} \mapsto \text{PoolParam})$
 $\rightarrow \text{Stake} \rightarrow (\text{KeyHash}_{\text{stake}} \mapsto \text{KeyHash}_{\text{pool}}) \rightarrow \text{Coin} \rightarrow (\text{Addr}_{\text{rwd}} \mapsto \text{Coin})$
 $\text{reward } pp \ \text{blocks} \ R \ \text{addrs}_{\text{rew}} \ \text{poolParams} \ \text{stake} \ \text{delegs} \ \text{total} = \text{rewards}$
where
 $\text{tot} = \sum_{_ \mapsto c \in \text{stake}} c$
 $\bar{N} = \sum_{_ \mapsto m \in \text{blocks}} m$
 $p\text{data} = \left\{ hk \mapsto (p, n, \text{poolStake } hk \ \text{delegs} \ \text{stake}) \mid \begin{array}{l} hk \mapsto p \in \text{poolParams} \\ hk \mapsto n \in \text{blocks} \end{array} \right\}$
 $\text{results} = \{hk \mapsto \text{rewardOnePool } pp \ R \ n \ \bar{N} \ hk \ p \ s \ \text{tot} \ \text{addrs}_{\text{rew}} \mid hk \mapsto (p, n, s) \in p\text{data}\}$
 $\text{rewards} = \bigcup_{_ \mapsto r \in \text{results}} r$

Figure 48: The Reward Calculation

11.9 Reward Update Calculation

This section defines the calculation of a reward update. A reward update is the information needed to account for the movement of lovelace in the system due to paying out rewards.

Figure 49 captures the potential movement of funds in the entire system, taking every transition system in this document into account. Value is moved between accounting pots, but the total amount of value in the system remains constant. In particular, the red subgraph represents the inputs and outputs to the “reward pot”, a temporary variable used during the reward update calculation in Figure 51. The blue arrows represent the movement of funds that pass through the “reward pot”.

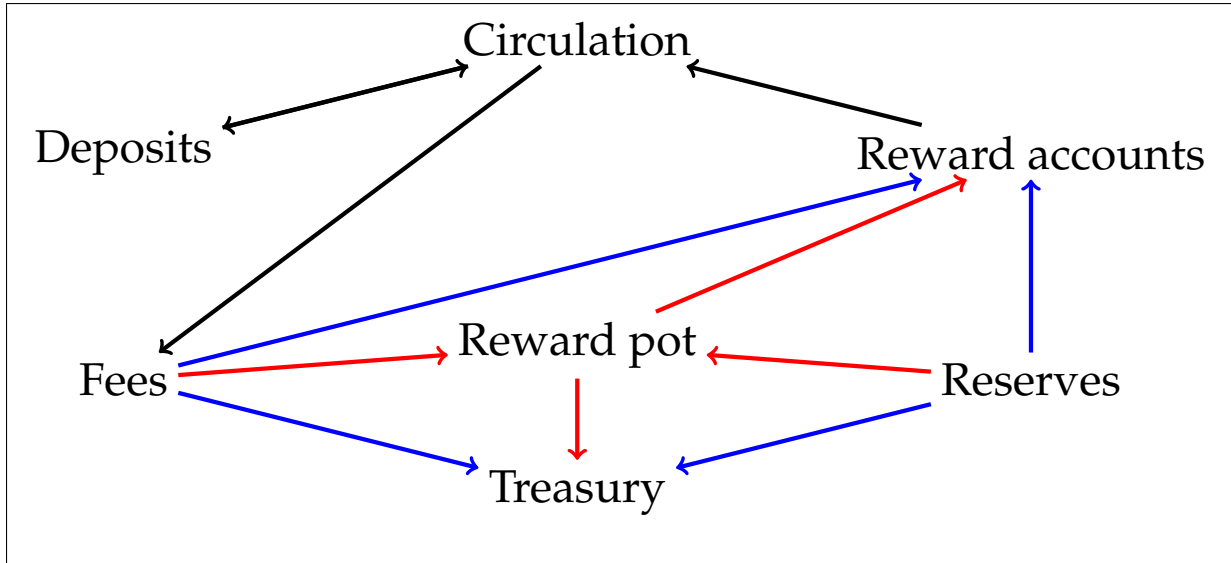


Figure 49: Preservation of Value

Figure 50 defines a reward update. It consists of four pots:

- The change to the treasury. This will be a positive value.
- The change to the reserves. This will be a negative value.
- The map of new individual rewards (to be added to the existing rewards).
- The change to the fee pot. This will be a negative value. rewards.

Reward Update

$$\text{RewardUpdate} = \left(\begin{array}{ll} \Delta t \in \text{Coin} & \text{change to the treasury} \\ \Delta r \in \text{Coin} & \text{change to the reserves} \\ rs \in \text{Addr}_{\text{rwd}} \mapsto \text{Coin} & \text{new individual rewards} \\ \Delta f \in \text{Coin} & \text{change to the fee pot} \end{array} \right)$$

Figure 50: Rewards Update type

Figure 51 defines two functions, `createRUpd` to create a reward update and `applyRUpd` to apply a reward update to an instance of `EpochState`.

The `createRUpd` function does the following:

- Note that for all the calculations below, we use the previous protocol parameters $prevPp$, which corresponds to the parameters during the epoch for which we are creating rewards.
- First we calculate the change to the reserves, as determined by the ρ protocol parameter.
- Next we calculate $rewardPot$, the total amount of coin available for rewards this epoch, as described in section 6.4 of [SL-D1]. It consists of:
 - The fee pot, containing the transaction fees from the epoch.
 - The amount of monetary expansion from the reserves, calculated above.

Note that the fee pot is taken from the snapshot taken at the epoch boundary. (See Figure 39).

- Next we calculate the proportion of the reward pot that will move to the treasury, as determined by the τ protocol parameter. The remaining pot is called the R , just as in section 6.5 of [SL-D1].
- The rewards are calculated, using the oldest stake distribution snapshot (the one labeled “go”). As given by `maxPool`, each pool can receive a maximal amount, determined by its performance. The difference between the maximal amount and the actual amount received is added to the amount moved to the treasury.
- The fee pot will be reduced by $feeSS$.

Note that fees are not explicitly removed from any account: the fees come from transactions paying them and are accounted for whenever transactions are processed and when the deposit decay value comes from returning smaller refunds for deposits than were paid upon depositing.

The `applyRUpd` function does the following:

- Adjust the treasury, reserves and fee pots by the appropriate amounts.
- Add each individual reward to the global reward mapping. We must be careful, though, not to give out rewards to accounts that have been deregistered after the reward update was created.
 - Rewards for accounts that are still registered are added to the reward mappings.
 - The sum of the unregistered rewards are added to the reserves.

These two functions will be used in the blockchain transition systems in Section 12. In particular, `createRUpd` will be used in Equation 36, and `applyRUpd` will be used in Equation 29.

Calculation to create a reward update

$\text{createRUpd} \in \mathbb{N} \rightarrow \text{BlocksMade} \rightarrow \text{EpochState} \rightarrow \text{Coin} \rightarrow \text{RewardUpdate}$

$\text{createRUpd slotsPerEpoch } b \text{ es total} = (\Delta t_1, -\Delta r_1 + \Delta r_2, rs, -feeSS)$

where

$(acnt, ss, ls, prevPp, _) = es$

$(_, _, pstake_{go}, poolsSS, feeSS) = ss$

$(stake, delegs) = pstake_{go}$

$(_, reserves) = acnt$

$(_, ((rewards, _, _, _, _, _), _)) = ls$

$\Delta r_1 = \lfloor \min(1, \eta) \cdot (\text{rho } prevPp) \cdot reserves \rfloor$

$\eta = \frac{blocksMade}{slotsPerEpoch \cdot \text{ActiveSlotCoeff}}$

$rewardPot = feeSS + \Delta r_1$

$\Delta t_1 = \lfloor (\text{tau } prevPp) \cdot rewardPot \rfloor$

$R = rewardPot - \Delta t_1$

$circulation = total - reserves$

$rs = \text{reward } prevPp \text{ } b \text{ } R \text{ (dom rewards) } poolsSS \text{ stake delegs circulation}$

$\Delta r_2 = R - \left(\sum_{_ \mapsto c \in rs} c \right)$

$blocksMade = \sum_{_ \mapsto m \in b} m$

Figure 51: Reward Update Creation

Applying a reward update

$\text{applyRU} \in \text{RewardUpdate} \rightarrow \text{EpochState} \rightarrow \text{EpochState}$

$$\text{applyRU} \left(\begin{pmatrix} \Delta t \\ \Delta r \\ rs \\ \Delta f \end{pmatrix} \right) \left(\begin{array}{c} \text{treasury} \\ \text{reserves} \\ \\ \text{rewards} \\ \text{delegations} \\ \text{ptrs} \\ \text{genDelegs} \\ \text{fGenDelegs} \\ i_{\text{rwd}} \\ \text{poolParams} \\ \text{fPoolParams} \\ \text{retiring} \\ \\ \text{utxo} \\ \text{deposits} \\ \text{fees} \\ \text{up} \\ \\ \text{prevPp} \\ \text{pp} \end{array} \right) = \left(\begin{array}{c} \text{treasury} + \Delta t + \text{unregRU}' \\ \text{reserves} + \Delta r \\ \\ \text{rewards} \cup_+ \text{regRU} \\ \text{delegations} \\ \text{ptrs} \\ \text{genDelegs} \\ \text{fGenDelegs} \\ i_{\text{rwd}} \\ \text{poolParams} \\ \text{fPoolParams} \\ \text{retiring} \\ \\ \text{utxo} \\ \text{deposits} \\ \text{fees} + \Delta f \\ \text{up} \\ \\ \text{prevPp} \\ \text{pp} \end{array} \right)$$

where

$$\text{regRU} = (\text{dom rewards}) \triangleleft rs$$

$$\text{unregRU} = (\text{dom rewards}) \not\triangleleft rs$$

$$\text{unregRU}' = \sum_{_ \mapsto c \in \text{unregRU}} c$$

Figure 52: Reward Update Application

12 Blockchain layer

This chapter introduces the view of the blockchain layer as required for the ledger. This includes in particular the information required for the epoch boundary and its rewards calculation as described in Section 11. It also covers the transitions that keep track of produced blocks in order to calculate rewards and penalties for stake pools.

The main transition rule is CHAIN which calls the subrules NEWEPOCH and UPDN, VRF and BBODY.

12.1 Verifiable Random Functions (VRF)

<i>Abstract types</i>	
$seed \in \text{Seed}$	seed for pseudo-random number generator
$prf \in \text{Proof}$	VRF proof
<i>Abstract functions (T an arbitrary type)</i>	
$\star \in \text{Seed} \rightarrow \text{Seed} \rightarrow \text{Seed}$	binary seed operation
$\text{vrf}_T \in \text{SKey} \rightarrow \text{Seed} \rightarrow T \times \text{Proof}$	verifiable random function
$\text{verifyVrf}_T \in \text{VKey} \rightarrow \text{Seed} \rightarrow \text{Proof} \times T \rightarrow \text{Bool}$	verify vrf proof
<i>Derived Types</i>	
$\text{PoolDistr} = \text{KeyHash}_{\text{pool}} \mapsto ([0, 1] \times \text{KeyHash}_{\text{vrf}})$	stake pool distribution
<i>Constraints</i>	
$\forall (sk, vk) \in \text{KeyPair}, seed \in \text{Seed}, \text{verifyVrf}_T vk seed \ (\text{vrf}_T sk seed)$	
<i>Constants</i>	
$0_{\text{seed}} \in \text{Seed}$	neutral seed element
$\text{Seed}_\ell \in \text{Seed}$	leader seed constant
$\text{Seed}_\eta \in \text{Seed}$	nonce seed constant

Figure 53: VRF definitions

12.2 Block Definitions

Abstract types

$h \in \text{HashHeader}$ hash of a block header
 $hb \in \text{HashBBody}$ hash of a block body
 $bn \in \text{BlockNo}$ block number

Operational Certificate

$$\text{OCert} = \left(\begin{array}{ll} vk_{hot} \in \text{VKey}_{ev} & \text{operational (hot) key} \\ n \in \mathbb{N} & \text{certificate issue number} \\ c_0 \in \text{KESPeriod} & \text{start KES period} \\ \sigma \in \text{Sig} & \text{cold key signature} \end{array} \right)$$

Block Header Body

$$\text{BHeader} = \left(\begin{array}{ll} prev \in \text{HashHeader}^? & \text{hash of previous block header} \\ vk \in \text{VKey} & \text{block issuer} \\ vrfVk \in \text{VKey} & \text{VRF verification key} \\ blockno \in \text{BlockNo} & \text{block number} \\ slot \in \text{Slot} & \text{block slot} \\ \eta \in \text{Seed} & \text{nonce} \\ prf_{\eta} \in \text{Proof} & \text{nonce proof} \\ \ell \in [0, 1] & \text{leader election value} \\ prf_{\ell} \in \text{Proof} & \text{leader election proof} \\ bsize \in \mathbb{N} & \text{size of the block body} \\ bhash \in \text{HashBBody} & \text{block body hash} \\ oc \in \text{OCert} & \text{operational certificate} \\ pv \in \text{ProtVer} & \text{protocol version} \end{array} \right)$$

Block Types

$$\begin{aligned}
 bh \in \text{BHeader} &= \text{BHeader} \times \text{Sig} \\
 b \in \text{Block} &= \text{BHeader} \times \text{Tx}^*
 \end{aligned}$$

Abstract functions

$bhash \in \text{BHeader} \rightarrow \text{HashHeader}$ hash of a block header
 $bheaderSize \in \text{BHeader} \rightarrow \mathbb{N}$ size of a block header
 $bbodySize \in \text{Tx}^* \rightarrow \mathbb{N}$ size of a block body
 $slotToSeed \in \text{Slot} \rightarrow \text{Seed}$ convert a slot to a seed
 $prevHashToNonce \in \text{HashHeader}^? \rightarrow \text{Seed}$ convert an optional header hash to a seed
 $bbodyhash \in \text{Tx}^* \rightarrow \text{HashBBody}$

Accessor Functions

$bheader \in \text{Block} \rightarrow \text{BHeader}$ $bbody \in \text{BHeader} \rightarrow \text{BHeader}$
 $hsig \in \text{BHeader} \rightarrow \text{Sig}$ $bbody \in \text{Block} \rightarrow \text{Tx}^*$
 $bvkcold \in \text{BHeader} \rightarrow \text{VKey}$ $bvkurf \in \text{BHeader} \rightarrow \text{VKey}$
 $bprev \in \text{BHeader} \rightarrow \text{HashHeader}^?$ $bslot \in \text{BHeader} \rightarrow \text{Slot}$
 $blockno \in \text{BHeader} \rightarrow \text{BlockNo}$ $bnonce \in \text{BHeader} \rightarrow \text{Seed}$
 $bprf_n \in \text{BHeader} \rightarrow \text{Proof}$ $bleader \in \text{BHeader} \rightarrow \mathbb{N}$
 $bprf_{\ell} \in \text{BHeader} \rightarrow \text{Proof}$ $hbbsize \in \text{BHeader} \rightarrow \mathbb{N}$
 $bhash \in \text{BHeader} \rightarrow \text{HashBBody}$ $bocert \in \text{BHeader} \rightarrow \text{OCert}$

Figure 54: Block Definitions

MIR Transitions

$$\vdash \xrightarrow{\text{MIR}} \subseteq \mathbb{P} (\text{EpochState} \times \text{EpochState})$$

Figure 55: MIR transition-system types

12.3 MIR Transition

The transition which moves the instantaneous rewards is MIR. Figure 55 defines the types for the transition. It has no environment or signal, and the state is EpochState.

Figure 56 defines the MIR state transition.

If the reserve and treasury pots are large enough to cover the sum of the corresponding instantaneous rewards, the reward accounts are increased by the appropriate amount and the two pots are decreased appropriately. In either case, if the pots are large enough or not, we reset both of the instantaneous reward mappings back to the empty mapping.

12.4 New Epoch Transition

For the transition to a new epoch (NEWEPOCH), the environment is given in Figure 57, it consists of

- The current slot.
- The set of genesis keys.

The new epoch state is given in Figure 57, it consists of

- The number of the last epoch.
- The information about produced blocks for each stake pool during the previous epoch.
- The information about produced blocks for each stake pool during the current epoch.
- The old epoch state.
- An optional rewards update.
- The stake pool distribution of the epoch.

Figure 58 defines the new epoch state transition. It has three rules. The first rule describes the change in the case of e being equal to the next epoch $e_\ell + 1$. It also calls the MIR and EPOCH rules and checks that the reward update is net neutral with respect to the Ada in the system. This should always hold (by the definition of the createRUpd function) and is present only for extra assurance and for help in proving that Ada is preserved by this transition. The second rule deals with the case when the epoch signal e is not one greater than the current epoch e_ℓ . This rule does not change the state. The third rule is nearly the same as the first rule, only there is no reward update to apply. This third rule is defined for completeness, but in practice we hope that it is never used, since it only applies in the case that epoch e processed no blocks after the first StabilityWindow-many slots.

In the first case, the new epoch state is updated as follows:

- The epoch is set to the new epoch e .
- The mapping for the blocks produced by each stake pool for the previous epoch is set to the current such mapping.

- The mapping for the blocks produced by each stake pool for the current epoch is set to the empty map.
- The epoch state is updated with: first applying the rewards update ru , then calling the MIR transition, and finally by calling the EPOCH transition.
- The rewards update is set to \diamond .
- The new pool distribution pd' is calculated from the delegation map and stake allocation of the previous epoch.

$$\begin{aligned}
& (rewards, delegations, ptrs, fGenDelegs, genDelegs, i_{rwd}) := ds \\
& (treasury, reserves) := acnt \quad (irReserves, irTreasury) := i_{rwd} \\
& irwdR := \{addr_{rwd} \ hk \mapsto val \mid hk \mapsto val \in (\text{dom } rewards) \triangleleft irReserves\} \\
& irwdT := \{addr_{rwd} \ hk \mapsto val \mid hk \mapsto val \in (\text{dom } rewards) \triangleleft irTreasury\} \\
& totR := \sum_{_ \mapsto v \in irwdR} v \quad totT := \sum_{_ \mapsto v \in irwdT} v \\
& \quad \quad \quad totR \leq reserves \quad \quad \quad totT \leq treasury \\
& rewards' := rewards \cup_+ irwdR \cup_+ irwdT \\
& ds' := (\textcolor{blue}{rewards'}, delegations, ptrs, fGenDelegs, genDelegs, (\emptyset, \emptyset)) \\
\text{MIR} \frac{}{} & \vdash \left(\begin{array}{c} acnt \\ ss \\ (us, (ds, ps)) \\ prevPP \\ pp \end{array} \right) \xrightarrow{\text{MIR}} \left(\begin{array}{c} \textcolor{blue}{(treasury - totT, reserves - totR)} \\ ss \\ (us, (\textcolor{blue}{ds'}, ps)) \\ prevPP \\ pp \end{array} \right)
\end{aligned} \tag{27}$$

$$\begin{aligned}
& (rewards, delegations, ptrs, fGenDelegs, genDelegs, i_{rwd}) := ds \\
& (treasury, reserves) := acnt \quad (irReserves, irTreasury) := i_{rwd} \\
& irwdR := \{addr_{rwd} \ hk \mapsto val \mid hk \mapsto val \in (\text{dom } rewards) \triangleleft irReserves\} \\
& irwdT := \{addr_{rwd} \ hk \mapsto val \mid hk \mapsto val \in (\text{dom } rewards) \triangleleft irTreasury\} \\
& totR := \sum_{_ \mapsto v \in irwdR} v \quad totT := \sum_{_ \mapsto v \in irwdT} v \\
& \quad \quad \quad totR > reserves \vee totT > treasury \\
& ds' := (rewards, delegations, ptrs, fGenDelegs, genDelegs, (\emptyset, \emptyset)) \\
\text{MIR-Skip} \frac{}{} & \vdash \left(\begin{array}{c} acnt \\ ss \\ (us, (ds, ps)) \\ prevPP \\ pp \end{array} \right) \xrightarrow{\text{MIR}} \left(\begin{array}{c} acnt \\ ss \\ (us, (\textcolor{blue}{ds'}, ps)) \\ prevPP \\ pp \end{array} \right)
\end{aligned} \tag{28}$$

Figure 56: MIR rules

New Epoch states

$$\text{NewEpochState} = \left(\begin{array}{ll} e_\ell \in \text{Epoch} & \text{last epoch} \\ b_{prev} \in \text{BlocksMade} & \text{blocks made last epoch} \\ b_{cur} \in \text{BlocksMade} & \text{blocks made this epoch} \\ es \in \text{EpochState} & \text{epoch state} \\ ru \in \text{RewardUpdate?} & \text{reward update} \\ pd \in \text{PoolDistr} & \text{pool stake distribution} \end{array} \right)$$

New Epoch Transitions

$$\vdash - \xrightarrow{\text{NEW EPOCH}} - \subseteq \mathbb{P} (\text{NewEpochState} \times \text{Epoch} \times \text{NewEpochState})$$

Helper function

$\text{calculatePoolDistr} \in \text{Snapshot} \rightarrow \text{PoolDistr}$

$\text{calculatePoolDistr} (\text{stake}, \text{delegs}, \text{poolParams}) =$

$$\left\{ hk_p \mapsto (\sigma, \text{poolVRF } p) \mid \begin{array}{l} hk_p \mapsto \sigma \in sd \\ hk_p \mapsto p \in \text{poolParams} \end{array} \right\}$$

where

$$\text{total} = \sum_{\text{stake} \vdash c} c$$

$$sd = \text{aggregate}_+ \left(\text{delegs}^{-1} \circ \left\{ \left(hk, \frac{c}{\text{total}} \right) \mid (hk, c) \in \text{stake} \right\} \right)$$

Figure 57: NewEpoch transition-system types

$$\begin{array}{c}
e = e_\ell + 1 \quad ru \neq \diamond \quad (\Delta t, \Delta r, rs, \Delta f) := ru \\
\Delta t + \Delta r + \left(\sum_{\perp \mapsto v \in rs} v \right) + \Delta f = 0 \\
es' := \text{applyRU} \, ru \, es \quad \vdash es' \xrightarrow[\text{MIR}]{} es'' \quad \vdash es'' \xrightarrow[\text{EPOCH}]{} es''' \\
(acnt, ss, _, _, _) := es''' \\
(_, pstake_{set}, _, _) := ss \\
pd' := \text{calculatePoolDistr} \, pstake_{set} \\
\text{New-Epoch} \text{---} \frac{}{} \quad (29)
\end{array}$$

$$\vdash \begin{pmatrix} e_\ell \\ b_{prev} \\ b_{cur} \\ es \\ ru \\ pd \end{pmatrix} \xrightarrow[\text{NEW EPOCH}]{e} \begin{pmatrix} e \\ b_{cur} \\ \emptyset \\ es''' \\ \diamond \\ pd' \end{pmatrix}$$

$$\begin{array}{c}
\text{Not-New-Epoch} \text{---} \frac{(e_\ell, _, _, _, _, _) := nes \quad e \neq e_\ell + 1}{\vdash nes \xrightarrow[\text{NEW EPOCH}]{e} nes} \quad (30)
\end{array}$$

$$\begin{array}{c}
(e_\ell, _, _, _, ru, _, _) := nes \quad e = e_\ell + 1 \quad ru = \diamond \\
\vdash es \xrightarrow[\text{MIR}]{} es'' \quad \vdash es'' \xrightarrow[\text{EPOCH}]{} es''' \\
(acnt, ss, _, _, _) := es''' \\
(_, pstake_{set}, _, _) := ss \\
pd' := \text{calculatePoolDistr} \, pstake_{set} \\
\text{No-Reward-Update} \text{---} \frac{}{} \quad (31)
\end{array}$$

$$\vdash \begin{pmatrix} e_\ell \\ b_{prev} \\ b_{cur} \\ es \\ ru \\ pd \end{pmatrix} \xrightarrow[\text{NEW EPOCH}]{e} \begin{pmatrix} e \\ b_{cur} \\ \emptyset \\ es''' \\ ru \\ pd' \end{pmatrix}$$

Figure 58: New Epoch rules

$$\text{TickNonceEnv} = \left(\begin{array}{ll} pp \in \text{PParams} & \text{protocol parameters} \\ \eta_c \in \text{Seed} & \text{candidate nonce} \\ \eta_{ph} \in \text{Seed} & \text{previous header hash as nonce} \end{array} \right)$$
$$\text{TickNonceState} = \left(\begin{array}{ll} \eta_0 \in \text{Seed} & \text{epoch nonce} \\ \eta_h \in \text{Seed} & \text{seed generated from hash of previous epoch} \end{array} \right)$$

The signal to the transition rule TICKN is a marker indicating whether we are in a new epoch. If we are in a new epoch, we update the epoch nonce and the previous hash. Otherwise, we do nothing.

$$\text{New-Epoch} \quad \frac{\eta_e := \text{extraEntropy } pp}{\begin{array}{c} pp \\ \eta_c \vdash \left(\begin{array}{c} \eta_0 \\ \eta_h \end{array} \right) \xrightarrow[\text{TICKN}]{\text{True}} \left(\begin{array}{c} \eta_c \star \eta_h \star \eta_e \\ \eta_{ph} \end{array} \right) \end{array}} \quad (33)$$

Figure 59: Tick Nonce rules

Note that in 34, the nonce candidate η_c transitions to $\eta_v \star \eta$, not $\eta_c \star \eta$. The reason for this is that even though the nonce candidate is frozen sometime during the epoch, we want the two nonces to again be equal at the start of a new epoch (so that the entropy added near the end of the epoch is not discarded).

Update Nonce environments

$$\text{UpdateNonceEnv} = (\eta \in \text{Seed} \quad \text{new nonce})$$

Update Nonce states

$$\text{UpdateNonceState} = \left(\begin{array}{ll} \eta_v \in \text{Seed} & \text{evolving nonce} \\ \eta_c \in \text{Seed} & \text{candidate nonce} \end{array} \right)$$

Update Nonce Transitions

$$_ \vdash _ \xrightarrow[\text{UPDN}]{} _ \subseteq \mathbb{P} (\text{UpdateNonceEnv} \times \text{UpdateNonceState} \times \text{Slot} \times \text{UpdateNonceState})$$

Figure 60: UpdNonce transition-system types

$$\text{Update-Both} \frac{s < \text{firstSlot} ((\text{epoch } s) + 1) - \text{RandomnessStabilisationWindow}}{\eta \vdash \left(\begin{array}{l} \eta_v \\ \eta_c \end{array} \right) \xrightarrow[\text{UPDN}]{s} \left(\begin{array}{l} \eta_v \star \eta \\ \eta_v \star \eta \end{array} \right)} \quad (34)$$

$$\text{Only-Evolve} \frac{s \geq \text{firstSlot} ((\text{epoch } s) + 1) - \text{RandomnessStabilisationWindow}}{\eta \vdash \left(\begin{array}{l} \eta_v \\ \eta_c \end{array} \right) \xrightarrow[\text{UPDN}]{s} \left(\begin{array}{l} \eta_v \star \eta \\ \eta_c \end{array} \right)} \quad (35)$$

Figure 61: Update Nonce rules

12.7 Reward Update Transition

The Reward Update Transition calculates a new RewardUpdate to apply in a NEWEPOCH transition. The environment is shown in Figure 62, it consists of the produced blocks mapping b and the epoch state es . Its state is an optional reward update.

The transition rules are shown in Figure 63. There are three cases, one which computes a new reward update, one which leaves the rewards update unchanged as it has not yet been applied and finally one that leaves the reward update unchanged as the transition was started too early.

The signal of the transition rule RUPD is the slot s . The execution of the transition role is as follows:

Reward Update environments

$$\text{RUdpEnv} = \left(\begin{array}{ll} b \in \text{BlocksMade} & \text{blocks made} \\ es \in \text{EpochState} & \text{epoch state} \end{array} \right)$$

Reward Update Transitions

$$_ \vdash _ \xrightarrow[\text{RUPD}]{} _ \subseteq \mathbb{P} (\text{RUdpEnv} \times \text{RewardUpdate}^? \times \text{Slot} \times \text{RewardUpdate}^?)$$

Figure 62: Reward Update transition-system types

- If the current reward update ru is empty and s is greater than the sum of the first slot of its epoch and the duration StabilityWindow, then a new rewards update is calculated and the state is updated.
- If the current reward update ru is not \diamond , i.e., a reward update has already been calculated but not yet applied, then the state is not updated.
- If the current reward update ru is empty and s is less than or equal to the sum of the first slot of its epoch and the duration to start rewards StabilityWindow, then the state is not updated.

$$\begin{array}{c}
 \begin{array}{c}
 s > \text{firstSlot}(\text{epoch } s) + \text{StabilityWindow} \quad ru = \diamond \\
 \text{Create-Reward-Update} \frac{ru' := \text{createRUPd SlotsPerEpoch } b \text{ es MaxLovelaceSupply}}{b \text{ es} \vdash ru \xrightarrow[\text{RUPD}]{s} ru'} \quad (36)
 \end{array} \\
 \\
 \begin{array}{c}
 \text{Reward-Update-Exists} \frac{ru \neq \diamond}{b \text{ es} \vdash ru \xrightarrow[\text{RUPD}]{s} ru} \quad (37)
 \end{array} \\
 \\
 \begin{array}{c}
 \text{Reward-Too-Early} \frac{ru = \diamond \quad s \leq \text{firstSlot}(\text{epoch } s) + \text{StabilityWindow}}{b \text{ es} \vdash ru \xrightarrow[\text{RUPD}]{s} ru} \quad (38)
 \end{array}
 \end{array}$$

Figure 63: Reward Update rules

12.8 Chain Tick Transition

The Chain Tick Transition performs some chain level upkeep. The environment consists of a set of genesis keys, and the state is the epoch specific state necessary for the NEWEPOCH transition.

Part of the upkeep is updating the genesis key delegation mapping according to the future delegation mapping. For each genesis key, we adopt the most recent delegation in $fGenDelegs$ that is past the current slot, and any future genesis key delegations past the current slot is removed. The helper function `adoptGenesisDelegs` accomplishes the update.

The TICK transition rule is shown in Figure 65. The signal is a slot s .

Three transitions are done:

- The NEWEPOCH transition performs any state change needed if it is the first block of a new epoch.
- The RUPD creates the reward update if it is late enough in the epoch. **Note** that for every block header, either NEWEPOCH or RUPD will be the identity transition, and so, for instance, it does not matter if RUPD uses nes or nes' to obtain the needed state.

Chain Tick Transitions

$$\vdash \frac{_}{\text{TICK}} _ \subseteq \mathbb{P} (\text{NewEpochState} \times \text{Slot} \times \text{NewEpochState})$$

helper function

$\text{adoptGenesisDelegs} \in \text{EpochState} \rightarrow \text{Slot} \rightarrow \text{EpochState}$

$\text{adoptGenesisDelegs } es \text{ slot} = es'$

where

$(acnt, ss, (us, (ds, ps)), prevPp, pp) := es$

$(rewards, delegations, ptrs, fGenDelegs, genDelegs, i_{rwd}) := ds$

$curr := \{(s, gkh) \mapsto (vkh, vrf) \in fGenDelegs \mid s \leq slot\}$

$fGenDelegs' := fGenDelegs \setminus curr$

$genDelegs' := \left\{ gkh \mapsto (vkh, vrf) \mid \begin{array}{l} (s, gkh) \mapsto (vkh, vrf) \in curr \\ s = \max\{s' \mid (s', gkh) \in \text{dom } curr\} \end{array} \right\}$

$ds' := (rewards, delegations, ptrs, fGenDelegs', genDelegs \sqcup genDelegs', i_{rwd})$

$es' := (acnt, ss, (us, (ds', ps)), prevPp, pp)$

Figure 64: Tick transition-system types

$$\begin{array}{c}
 \vdash nes \xrightarrow[\text{NEW EPOCH}]{\text{epoch slot}} nes' \\
 (_, b_{prev}, _, es, _, _) := nes \\
 \begin{array}{c} b_{prev} \\ es \end{array} \vdash ru' \xrightarrow[\text{RUPD}]{\text{slot}} ru'' \\
 (e'_\ell, b'_{prev}, b'_{cur}, es', ru', pd') := nes' \\
 es'' := \text{adoptGenesisDelegs } es' \text{ slot} \\
 nes'' := (e'_\ell, b'_{prev}, b'_{cur}, es'', ru'', pd') \\
 \text{Tick} \text{---} \vdash nes \xrightarrow[\text{TICK}]{\text{slot}} nes''
 \end{array} \tag{39}$$

Figure 65: Tick rules

Operational Certificate environments

$$\text{OCertEnv} = \left(\begin{array}{ll} \text{stools} \in \mathbb{P} \text{ KeyHash} & \text{stake pools} \\ \text{genDelegs} \in \mathbb{P} \text{ KeyHash} & \text{genesis key delegates} \end{array} \right)$$

Operational Certificate Transitions

$$\vdash \vdash \xrightarrow{\text{OCERT}} \vdash \subseteq \mathbb{P} (\text{OCertEnv} \times \text{KeyHash}_{\text{pool}} \mapsto \mathbb{N} \times \text{BHeader} \times \text{KeyHash}_{\text{pool}} \mapsto \mathbb{N})$$

Operational Certificate helper function

$$\begin{aligned} \text{currentIssueNo} \in \text{OCertEnv} &\rightarrow (\text{KeyHash}_{\text{pool}} \mapsto \mathbb{N}) \rightarrow \text{KeyHash}_{\text{pool}} \rightarrow \mathbb{N}^? \\ \text{currentIssueNo} (\text{stools}, \text{genDelegs}) \text{ cs } hk &= \begin{cases} hk \mapsto n \in \text{cs} & n \\ hk \in \text{stools} & 0 \\ hk \in \text{genDelegs} & 0 \\ \text{otherwise} & \diamond \end{cases} \end{aligned}$$

Figure 66: OCert transition-system types

12.9 Operational Certificate Transition

The Operational Certificate Transition environment consists of the genesis key delegation map *genDelegs* and the set of stake pools *stools*. Its state is the mapping of operation certificate issue numbers. Its signal is a block header.

The transition rule is shown in Figure 67. From the block header body *bhb* we first extract the following:

- The operational certificate, consisting of the hot key vk_{hot} , the certificate issue number n , the KES period start c_0 and the cold key signature.
- The cold key vk_{cold} .
- The slot s for the block.
- The number of KES periods that have elapsed since the start period on the certificate.

Using this we verify the preconditions of the operational certificate state transition which are the following:

- The KES period of the slot in the block header body must be greater than or equal to the start value c_0 listed in the operational certificate, and less than MaxKESEvo -many KES periods after c_0 . The value of MaxKESEvo is the agreed-upon lifetime of an operational certificate, see [SL-D1].
- hk exists as key in the mapping of certificate issues numbers to a KES period m and that period is less than or equal to n .
- The signature τ can be verified with the cold verification key vk_{cold} .
- The KES signature σ can be verified with the hot verification key vk_{hot} .

After this, the transition system updates the operational certificate state by updating the mapping of operational certificates where it overwrites the entry of the key hk with the KES period n .

The OCERT rule has six predicate failures:

$$\begin{array}{c}
(bhb, \sigma) := bh \quad (vk_{hot}, n, c_0, \tau) := bocert\ bhb \quad vk_{cold} := bvkcold\ bhb \\
hk := hashKey\ vk_{cold} \quad s := bslot\ bhb \quad t := kesPeriod\ s - c_0 \\
\\
c_0 \leq kesPeriod\ s < c_0 + MaxKESEvo \\
currentIssueNo\ oce\ cs\ hk = m \quad m \leq n \\
\\
OCert \frac{\mathcal{V}_{vk_{cold}}[(vk_{hot}, n, c_0)]_\tau \quad \mathcal{V}_{vk_{hot}}^{KES}[bhb]_\sigma^t}{oce \vdash cs \xrightarrow[OCERT]{bh} cs \sqcup \{hk \mapsto n\}} \quad (40)
\end{array}$$

Figure 67: OCert rules

- If the KES period is less than the KES period start in the certificate, there is a *KESBeforeStart* failure.
- If the KES period is greater than or equal to the KES period end (start + MaxKESEvo) in the certificate, there is a *KESAAfterEnd* failure.
- If the period counter in the original key hash counter mapping is larger than the period number in the certificate, there is a *CounterTooSmall* failure.
- If the signature of the hot key, KES period number and period start is incorrect, there is an *InvalidSignature* failure.
- If the KES signature using the hot key of the block header body is incorrect, there is an *InvalideKesSignature* failure.
- If there is no entry in the key hash to counter mapping for the cold key, there is a *NoCounterForKeyHash* failure.

12.10 Verifiable Random Function

In this section we define a function `vrfChecks` which performs all the VRF related checks on a given block header body. In addition to the block header body, the function requires the epoch nonce, the stake distribution (aggregated by pool), and the active slots coefficient from the protocol parameters. The function checks:

- The validity of the proofs for the leader value and the new nonce.
- The verification key is associated with relative stake σ in the stake distribution.
- The bleader value of *bhb* indicates a possible leader for this slot. The function `checkLeaderVal` is defined in 17.

VRF helper function

$$\begin{aligned} \text{issuerIDfromBHBody} &\in \text{BHBody} \rightarrow \text{KeyHash}_{\text{pool}} \\ \text{issuerIDfromBHBody} &= \text{hashKey} \circ \text{bvkcold} \end{aligned}$$

$$\begin{aligned} \text{mkSeed} &\in \text{Seed} \rightarrow \text{Slot} \rightarrow \text{Seed} \rightarrow \text{Seed} \\ \text{mkSeed } \text{ucNonce } \text{slot } \eta_0 &= \text{ucNonce} \text{ XOR } (\text{slotToSeed } \text{slot} \star \eta_0) \end{aligned}$$

$$\text{vrfChecks} \in \text{Seed} \rightarrow \text{BHBody} \rightarrow \text{Bool}$$

$$\text{vrfChecks } \eta_0 \text{ bhb} =$$

$$\begin{aligned} &\text{verifyVrf}_{\text{Seed}} \text{ vrfK } (\text{mkSeed } \text{Seed}_{\eta} \text{ slot } \eta_0) (\text{bprf}_{\eta} \text{ bhb}, \text{bnonce } \text{bhb}) \\ \wedge &\text{verifyVrf}_{[0, 1]} \text{ vrfK } (\text{mkSeed } \text{Seed}_{\ell} \text{ slot } \eta_0) (\text{bprf}_{\ell} \text{ bhb}, \text{bleader } \text{bhb}) \end{aligned}$$

where

$$\text{slot} := \text{bslot } \text{bhb}$$

$$\text{vrfK} := \text{bvkvrf } \text{bhb}$$

$$\text{praosVrfChecks} \in \text{Seed} \rightarrow \text{PoolDistr} \rightarrow (0, 1] \rightarrow \text{BHBody} \rightarrow \text{Bool}$$

$$\text{praosVrfChecks } \eta_0 \text{ pd } f \text{ bhb} =$$

$$\begin{aligned} &hk \mapsto (\sigma, \text{vrfHK}) \in \text{pd} \\ \wedge &\text{vrfHK} = \text{hashKey } \text{vrfK} \\ \wedge &\text{vrfChecks } \eta_0 \text{ bhb} \\ \wedge &\text{checkLeaderVal } (\text{bleader } \text{bhb}) \sigma f \end{aligned}$$

where

$$hk := \text{issuerIDfromBHBody } \text{bhb}$$

$$\text{vrfK} := \text{bvkvrf } \text{bhb}$$

$$\text{pbftVrfChecks} \in \text{KeyHash}_{\text{vrf}} \rightarrow \text{Seed} \rightarrow \text{BHBody} \rightarrow \text{Bool}$$

$$\text{pbftVrfChecks } \text{vrfHK } \eta_0 \text{ bhb} =$$

$$\begin{aligned} &\text{vrfHK} = \text{hashKey } (\text{bvkvrf } \text{bhb}) \\ \wedge &\text{vrfChecks } \eta_0 \text{ bhb} \end{aligned}$$

12.11 Overlay Schedule

The transition from the bootstrap era to a fully decentralized network is explained in section 3.9.2 of [SL-D1]. Key to this transition is a protocol parameter d which controls how many slots are governed by the genesis nodes via OBFT, and which slots are open to any registered stake pool. The transition system introduced in this section, OVERLAY, covers this mechanism.

This transition is responsible for validating the protocol for both the OBFT blocks and the Praos blocks, depending on the overlay schedule.

The actual overlay schedule itself is determined by two functions, `isOverlaySlot` and `classifyOverlaySlot`, which are defined in Figure 69. The function `isOverlaySlot` determines if the current slot is reserved for the OBFT nodes. In particular, it looks at the current relative slot to see if the next multiple of d (the decentralization protocol parameter) raises the ceiling. If a slot is indeed in the overlay schedule, the function `classifyOverlaySlot` determines if the current slot should be a silent slot (no block is allowed) or which core node is responsible for the block. The non-silent blocks are the multiples of $1/\text{ActiveSlotCoeff}$, and the responsible core node are determined by taking turns according to the lexicographic ordering of the core node keyhashes. **Note** that $1/\text{ActiveSlotCoeff}$ needs to be natural number, otherwise the multiples of $\lfloor 1/\text{ActiveSlotCoeff} \rfloor$ will yield a different proportion of active slots than the Praos blocks.

The environments for the overlay schedule transition are:

- The decentralization parameter d .
- The epoch nonce η_0 .
- The stake pool stake distribution pd .
- The mapping $genDelegs$ of genesis keys to their cold keys and vrf keys.

The states for this transition consist only of the mapping of certificate issue numbers.

This transition establishes that a block producer is in fact authorized. Since there are three key pairs involved (cold keys, VRF keys, and hot KES keys) it is worth examining the interaction closely. First we look at the regular Praos/decentralized setting, which is given by Equation 42.

- First we check the operational certificate with OCERT. This uses the cold verification key given in the block header. We do not yet trust that this key is a registered pool key. If this transition is successful, we know that the cold key in the block header has authorized the block.
- Next, in the `vrfChecks` predicate, we check that the hash of this cold key is in the mapping pd , and that it maps to (σ, hk_{vrf}) , where (σ, hk_{vrf}) is the hash of the VRF key in the header. If `praosVrfChecks` returns true, then we know that the cold key in the block header was a registered stake pool at the beginning of the previous epoch, and that it is indeed registered with the VRF key listed in the header.
- Finally, we use the VRF verification key in the header, along with the VRF proofs in the header, to check that the operator is allowed to produce the block.

The situation for the overlay schedule, given by Equation 41, is similar. The difference is that we check the overlay schedule to see what core node is supposed to make a block, and then use the genesis delegation mapping to check the correct cold key hash and vrf key hash.

The OVERLAY rule has nine predicate failures:

- If in the decentralized case the VRF key is not in the pool distribution, there is a *VRFKeyUnknown* failure.

Overlay environments

$$\text{OverlayEnv} = \left(\begin{array}{ll} d \in \{0, 1/100, 2/100, \dots, 1\} & \text{decentralization parameter} \\ pd \in \text{PoolDistr} & \text{pool stake distribution} \\ \text{genDelegs} \in \text{GenesisDelegation} & \text{genesis key delegations} \\ \eta_0 \in \text{Seed} & \text{epoch nonce} \end{array} \right)$$

Overlay Transitions

$$_ \vdash _ \xrightarrow{\text{OVERLAY}} _ \subseteq \mathbb{P} (\text{OverlayEnv} \times (\text{KeyHash}_{\text{pool}} \mapsto \mathbb{N}) \times \text{BHeader} \times (\text{KeyHash}_{\text{pool}} \mapsto \mathbb{N}))$$

Overlay Schedule helper functions

$$\text{isOverlaySlot} \in \text{Slot} \rightarrow [0, 1] \rightarrow \text{Slot} \rightarrow \text{Bool}$$

$$\text{isOverlaySlot } f\text{Slot } d\text{val } \text{slot} = \lceil s \cdot d\text{val} \rceil < \lceil (s + 1) \cdot d\text{val} \rceil$$

$$\textbf{where } s := \text{slot} -_s f\text{slot}$$

$$\text{classifyOverlaySlot} \in \text{Slot} \rightarrow \mathbb{P} \text{KeyHash}_G \rightarrow [0, 1] \rightarrow (0, 1] \rightarrow \text{Slot} \rightarrow \text{Bool}$$

$$\text{classifyOverlaySlot } f\text{Slot } g\text{keys } d\text{val } \text{asc } \text{slot} =$$

$$\begin{cases} \text{elemAt} \left(\frac{\text{position}}{\text{ascInv}} \bmod |g\text{keys}| \right) g\text{keys} & \text{if } \text{position} \equiv 0 \pmod{\text{ascInv}} \\ \diamond & \text{otherwise} \end{cases}$$

where

$$\text{ascInv} := \lfloor 1/\text{asc} \rfloor$$

$$\text{position} := \lceil (\text{slot} -_s f\text{Slot}) \cdot d\text{val} \rceil$$

$$\text{elemAt } i \text{ set} := i'\text{th lexicographic element of set}$$

Figure 68: Overlay transition-system types

$$\begin{array}{c}
bhb := \text{bheader } bh \quad vk := \text{bvkold } bhb \quad vkh := \text{hashKey } vk \\
slot := \text{bslot } bhb \quad fSlot := \text{firstSlot } (\text{epoch } slot) \\
gkh \mapsto (vkh, vrfh) \in \text{genDelegs} \\
\text{isOverlaySlot } fSlot \text{ (dom } \text{genDelegs) } slot \\
\text{classifyOverlaySlot } fSlot \text{ (dom } \text{genDelegs) } d \text{ ActiveSlotCoeff } slot = gkh \\
\\
\text{pbftVrfChecks } vrfh \ \eta_0 \ bhb \\
\\
\text{Active-OBFT} \frac{\text{dom } pd \quad \text{range } \text{genDelegs} \quad \vdash cs \xrightarrow[\text{OCERT}]{bh} cs'}{d \quad \eta_0 \quad pd \quad \vdash cs \xrightarrow[\text{OVERLAY}]{bh} cs'} \quad (41) \\
\text{genDelegs} \\
\\
bhb := \text{bheader } bh \quad slot := \text{bslot } bhb \quad fSlot := \text{firstSlot } (\text{epoch } slot) \\
\neg \text{isOverlaySlot } fSlot \text{ (dom } \text{genDelegs) } slot \\
\\
\vdash cs \xrightarrow[\text{OCERT}]{bh} cs' \\
\\
\text{Decentralized} \frac{\text{praosVrfChecks } \eta_0 \ pd \ \text{ActiveSlotCoeff } bhb}{d \quad \eta_0 \quad pd \quad \vdash cs \xrightarrow[\text{OVERLAY}]{bh} cs'} \quad (42) \\
\text{genDelegs}
\end{array}$$

Figure 69: Overlay rules

- If in the decentralized case the VRF key hash does not match the one listed in the block header, there is a *VRFKeyWrongVRFKey* failure.
- If the VRF generated nonce in the block header does not validate against the VRF certificate, there is a *VRFKeyBadNonce* failure.
- If the VRF generated leader value in the block header does not validate against the VRF certificate, there is a *VRFKeyBadLeaderValue* failure.
- If the VRF generated leader value in the block header is too large compared to the relative stake of the pool, there is a *VRFLeaderValueTooBig* failure.
- In the case of the slot being in the OBFT schedule, but without genesis key (i.e., *Nothing*), there is a *NotActiveSlot* failure.
- In the case of the slot being in the OBFT schedule, if there is a specified genesis key which is not the same key as in the block header body, there is a *WrongGenesisColdKey* failure.
- In the case of the slot being in the OBFT schedule, if the hash of the VRF key in block header does not match the hash in the genesis delegation mapping, there is a *WrongGenesisVRFKey* failure.

- In the case of the slot being in the OBFT schedule, if the genesis delegate keyhash is not in the genesis delegation mapping, there is a *UnknownGenesisKey* failure. This case should never happen, and represents a logic error.

Protocol environments

$$\text{PrctlEnv} = \left(\begin{array}{ll} d \in \{0, 1/100, 2/100, \dots, 1\} & \text{decentralization parameter} \\ pd \in \text{PoolDistr} & \text{pool stake distribution} \\ dms \in \text{KeyHash}_G \mapsto \text{KeyHash} & \text{genesis key delegations} \\ \eta_0 \in \text{Seed} & \text{epoch nonce} \end{array} \right)$$

Protocol states

$$\text{PrctlState} = \left(\begin{array}{ll} cs \in \text{KeyHash}_{\text{pool}} \mapsto \mathbb{N} & \text{operational certificate issues numbers} \\ \eta_v \in \text{Seed} & \text{evolving nonce} \\ \eta_c \in \text{Seed} & \text{candidate nonce} \end{array} \right)$$

Protocol Transitions

$$_ \vdash _ \xrightarrow{\text{PRTCL}} _ \subseteq \mathbb{P} (\mathbb{P} \text{PrctlEnv} \times \text{PrctlState} \times \text{BHeader} \times \text{PrctlState})$$

Figure 70: Protocol transition-system types

12.12 Protocol Transition

The protocol transition covers the common predicates of OBFT and Praos, and then calls OVERLAY for the particular transitions, followed by the transition to update the evolving and candidate nonces.

The environments for this transition are:

- The decentralization parameter d .
- The stake pool stake distribution pd .
- The mapping dms of genesis keys to their cold keys.
- The epoch nonce η_0 .

The states for this transition consists of:

- The operational certificate issue number mapping.
- The evolving nonce.
- The candidate nonce for the next epoch.

The PRTCL rule has no predicate failures, besides those of the two sub-transitions.

$$\begin{array}{c}
\eta := \text{bnonce } (\text{bhbody } \text{bhb}) \\
\eta \vdash \begin{pmatrix} \eta_v \\ \eta_c \end{pmatrix} \xrightarrow[\text{UPDN}]{\text{slot}} \begin{pmatrix} \eta'_v \\ \eta'_c \end{pmatrix} \\
\begin{array}{c} d \\ pd \\ dms \end{array} \vdash cs \xrightarrow[\text{OVERLAY}]{bh} cs' \\
\eta_0
\end{array}
\quad \text{PRTCL} \frac{}{} \quad (43)$$

$$\begin{array}{c} d \\ pd \\ dms \\ \eta_0 \end{array} \vdash \begin{pmatrix} cs \\ \eta_v \\ \eta_c \end{pmatrix} \xrightarrow[\text{PRTCL}]{bh} \begin{pmatrix} cs' \\ \eta'_v \\ \eta'_c \end{pmatrix}$$

Figure 71: Protocol rules

BBody environments

$$\text{BBodyEnv} = \left(\begin{array}{ll} pp \in \text{PParams} & \text{protocol parameters} \\ acct \in \text{Acnt} & \text{accounting state} \end{array} \right)$$

BBody states

$$\text{BBodyState} = \left(\begin{array}{ll} ls \in \text{LState} & \text{ledger state} \\ b \in \text{BlocksMade} & \text{blocks made} \end{array} \right)$$

BBody Transitions

$$- \vdash - \xrightarrow{\text{BBODY}} - \subseteq \mathbb{P} (\text{BBodyEnv} \times \text{BBodyState} \times \text{Block} \times \text{BBodyState})$$

BBody helper function

$$\text{incrBlocks} \in \text{Bool} \rightarrow \text{KeyHash}_{\text{pool}} \rightarrow \text{BlocksMade} \rightarrow \text{BlocksMade}$$

$$\text{incrBlocks isOverlay } hk \ b = \begin{cases} b & \text{if isOverlay} \\ b \cup \{hk \mapsto 1\} & \text{if } hk \notin \text{dom } b \\ b \sqcup \{hk \mapsto n + 1\} & \text{if } hk \mapsto n \in b \end{cases}$$

Figure 72: BBody transition-system types

12.13 Block Body Transition

The Block Body Transition updates the block body state which comprises the ledger state and the map describing the produced blocks. The environment of the BBODY transition are the protocol parameters and the accounting state. The environments and states are defined in Figure 72, along with a helper function `incrBlocks`, which counts the number of non-overlay blocks produced by each stake pool.

The BBODY transition rule is shown in Figure 73, its sub-rule is LEDGERS which does the update of the ledger state. The signal is a block from which we extract:

- The sequence of transactions *txs* of the block.
- The block header body *bhb*.
- The verification key *vk* of the issuer of the *block* and its hash *hk*.

The transition is executed if the following preconditions are met:

- The size of the block body matches the value given in the block header body.
- The hash of the block body matches the value given in the block header body.
- The LEDGERS transition succeeds.

After this, the transition system updates the mapping of the hashed stake pool keys to the incremented value of produced blocks ($n + 1$), provided the current slot is not an overlay slot.

The BBODY rule has two predicate failures:

- if the size of the block body in the header is not equal to the real size of the block body, there is a *WrongBlockBodySize* failure.
- if the hash of the block body is not also the hash of transactions, there is an *InvalidBodyHash* failure.

$$\begin{array}{c}
\text{Block-Body} \quad \frac{
\begin{array}{l}
txs := \text{bbody } block \quad bhb := \text{bhbody } (\text{bheader } block) \quad hk := \text{hashKey } (\text{bvkcold } bhb) \\
\text{bBodySize } txs = \text{hBbsize } bhb \quad \text{bbodyhash } txs = \text{bhash } bhb \\
slot := \text{bslot } bhb \quad fSlot := \text{firstSlot } (\text{epoch } slot) \\
\text{bslot } bhb \\
pp \quad \vdash ls \xrightarrow[\text{LEDGERS}]{txs} ls' \\
acnt
\end{array}
}{
pp \quad \vdash \left(\begin{array}{c} ls \\ b \end{array} \right) \xrightarrow[\text{BBODY}]{block} \left(\begin{array}{c} ls' \\ \text{incrBlocks } (\text{isOverlaySlot } fSlot \text{ (d } pp \text{) slot) } hk \text{ } b \end{array} \right)
} \quad (44)
\end{array}$$

Figure 73: BBody rules

12.14 Chain Transition

The CHAIN transition rule is the main rule of the blockchain layer part of the STS. It calls BHEAD, PRTCL, and BBODY as sub-rules.

The chain rule has no environment.

The transition checks six things (via chainChecks and prt!SeqChecks from Figure 75):

- The slot in the block header body is larger than the last slot recorded.
- The block number increases by exactly one.
- The previous hash listed in the block header matches the previous block header hash which was recorded.
- The size of bh is less than or equal to the maximal size that the protocol parameters allow for block headers.
- The size of the block body, as claimed by the block header, is less than or equal to the maximal size that the protocol parameters allow for block bodies. It will later be verified that the size of the block body matches the size claimed in the header (see Figure 73).
- The node is not obsolete, meaning that the major component of the protocol version in the protocol parameters is not bigger than the constant MaxMajorPV.

The chain state is shown in Figure 74, it consists of the following:

- The epoch specific state nes .
- The operational certificate issue number map cs .
- The epoch nonce η_0 .
- The evolving nonce η_v .
- The candidate nonce η_c .
- The previous epoch hash nonce η_h .
- The last header hash h .
- The last slot s_ℓ .
- The last block number b_ℓ .

The CHAIN transition rule is shown in Figure 76. Its signal is a *block*. The transition uses a few helper functions defined in Figure 75.

The CHAIN rule has six predicate failures:

- If the slot of the block header body is not larger than the last slot or greater than the current slot, there is a *WrongSlotInterval* failure.
- If the block number does not increase by exactly one, there is a *WrongBlockNo* failure.
- If the hash of the previous header of the block header body is not equal to the hash given in the environment, there is a *WrongBlockSequence* failure.
- If the size of the block header is larger than the maximally allowed size, there is a *Header-SizeTooLarge* failure.

Chain states

$$\text{LastAppliedBlock} = \begin{pmatrix} b_\ell \in \text{Slot} & \text{last block number} \\ s_\ell \in \text{Slot} & \text{last slot} \\ h \in \text{HashHeader} & \text{latest header hash} \end{pmatrix}$$

$$\text{ChainState} = \begin{pmatrix} nes \in \text{NewEpochState} & \text{epoch specific state} \\ cs \in \text{KeyHash}_{pool} \mapsto \mathbb{N} & \text{operational certificate issue numbers} \\ \eta_0 \in \text{Seed} & \text{epoch nonce} \\ \eta_v \in \text{Seed} & \text{evolving nonce} \\ \eta_c \in \text{Seed} & \text{candidate nonce} \\ \eta_h \in \text{Seed} & \text{seed generated from hash of previous epoch} \\ lab \in \text{LastAppliedBlock}^? & \text{latest applied block} \end{pmatrix}$$

Chain Transitions

$$\vdash - \xrightarrow[\text{CHAIN}]{} - \subseteq \mathbb{P} (\text{ChainState} \times \text{Block} \times \text{ChainState})$$

Figure 74: Chain transition-system types

- If the size of the block body is larger than the maximally allowed size, there is a *BlockSize-TooLarge* failure.
- If the major component of the protocol version is larger than *MaxMajorPV*, there is a *ObsoleteNode* failure.

Chain Transition Helper Functions

$$\begin{aligned}
& \text{getGKeys} \in \text{NewEpochState} \rightarrow \mathbb{P} \text{KeyHashG} \\
& \text{getGKeys } nes = \text{dom } \text{genDelegs} \\
& \quad \textbf{where} \quad \begin{aligned} & (_ _ _ _ es, _ _) = nes \\ & (_ _ ls, _) = es \\ & (_ ((_ _ _ _ \text{genDelegs}, _), _)) = ls \end{aligned} \\
\\
& \text{updateNES} \in \text{NewEpochState} \rightarrow \text{BlocksMade} \rightarrow \text{LState} \rightarrow \text{NewEpochState} \\
& \text{updateNES } (e_\ell, b_{prev}, _ (acnt, ss, _ pp), ru, pd) b_{cur} ls = \\
& \quad (e_\ell, b_{prev}, b_{cur}, (acnt, ss, ls, pp), ru, pd) \\
\\
& \text{chainChecks} \in \text{PParams} \rightarrow \text{BHeader} \rightarrow \text{Bool} \\
& \text{chainChecks } pp bh = \\
& \quad \begin{aligned} & m \leq \text{MaxMajorPV} \\ & \wedge \text{bHeaderSize } bh \leq \text{maxHeaderSize } pp \\ & \wedge \text{hBbsize } (\text{bhbody } bh) \leq \text{maxBlockSize } pp \end{aligned} \\
& \quad \textbf{where } (m, _) := \text{pv } pp \\
\\
& \text{lastAppliedHash} \in \text{LastAppliedBlock}^? \rightarrow \text{HashHeader}^? \\
& \text{lastAppliedHash } lab = \begin{cases} \diamond & lab = \diamond \\ h & lab = (_ _ h) \end{cases} \\
\\
& \text{prtISeqChecks} \rightarrow \text{LastAppliedBlock}^? \rightarrow \text{BHeader} \rightarrow \text{Bool} \\
& \text{prtISeqChecks } lab bh = \begin{cases} \text{True} & lab = \diamond \\ s_\ell < \text{slot} \wedge b_\ell + 1 = \text{bn} \wedge ph = \text{bprev } bhb & lab = (b_\ell, s_\ell, _) \end{cases} \\
& \quad \textbf{where} \\
& \quad \begin{aligned} & bhb := \text{bhbody } bh \\ & \text{bn} := \text{bblockno } bhb \\ & \text{slot} := \text{bslot } bhb \\ & ph := \text{lastAppliedHash } lab \end{aligned}
\end{aligned}$$
Figure 75: Helper Functions used in the CHAIN transition

$$\begin{array}{l}
bh := \text{bheader } block \quad bhb := \text{bhbody } bh \quad s := \text{bslot } bhb \\
(_, _, _ (_, _, _ pp), _, _) := nes \\
\\
\text{prtISeqChecks } lab \ bh \\
\text{chainChecks } pp \ bh \\
\\
\vdash nes \xrightarrow[\text{TICK}]{s} nes' \\
\\
(e_1, _, _, _, _) := nes \\
(e_2, _, b_{cur}, es, _, pd) := nes' \\
(acnt, _, ls, _, pp') := es \\
(_, ((_, _, _, _ \text{genDelegs}, _), (_, _, _))) := ls \\
ne := e_1 \neq e_2 \\
\eta_{ph} := \text{prevHashToNonce } (\text{lastAppliedHash } lab) \\
\\
\begin{array}{c} pp' \\ \eta_c \\ \eta_{ph} \end{array} \vdash \begin{pmatrix} \eta_0 \\ \eta_h \end{pmatrix} \xrightarrow[\text{TICKN}]{ne} \begin{pmatrix} \eta'_0 \\ \eta'_h \end{pmatrix} \\
\\
\begin{array}{c} (d \ pp') \\ pd \\ \text{genDelegs} \\ \eta'_0 \end{array} \vdash \begin{pmatrix} cs \\ \eta_v \\ \eta_c \end{pmatrix} \xrightarrow[\text{PRTCL}]{bh} \begin{pmatrix} cs' \\ \eta'_v \\ \eta'_c \end{pmatrix} \\
\\
\begin{array}{c} pp' \\ acnt \end{array} \vdash \begin{pmatrix} ls \\ b_{cur} \end{pmatrix} \xrightarrow[\text{BBODY}]{block} \begin{pmatrix} ls' \\ b'_{cur} \end{pmatrix} \\
\\
nes'' := \text{updateNES } nes' \ b'_{cur} \ ls' \\
lab' := (\text{bblockno } bhb, s, \text{bhash } bh) \\
\\
\text{Chain} \frac{}{\vdash \begin{pmatrix} nes \\ cs \\ \eta_0 \\ \eta_v \\ \eta_c \\ \eta_h \\ lab \end{pmatrix} \xrightarrow[\text{CHAIN}]{block} \begin{pmatrix} nes'' \\ cs' \\ \eta'_0 \\ \eta'_v \\ \eta'_c \\ \eta'_h \\ lab' \end{pmatrix}}
\end{array} \tag{45}$$

Figure 76: Chain rules

12.15 Byron to Shelley Transition

This section defines the valid initial Shelley ledger states and describes how to transition the state held by the Byron ledger to Shelley. The Byron ledger state `CEState` is defined in [BC-D1]. The valid initial Shelley ledger states are exactly the range of the function `initialShelleyState` defined in Figure 77. Figure 78 defines the transition function from Byron. Note that we use the hash of the final Byron header as the first evolving and candidate nonces for Shelley.

Shelley Initial States

initialShelleyState \in LastAppliedBlock[?] \rightarrow Epoch \rightarrow UTxO \rightarrow Coin \rightarrow GenesisDelegation
 \rightarrow (Slot \mapsto KeyHash_G[?]) \rightarrow PParams \rightarrow Seed \rightarrow ChainState

$$\text{initialShelleyState} \begin{pmatrix} lab \\ e \\ utxo \\ reserves \\ genDelegs \\ pp \\ initNonce \end{pmatrix} = \left(\begin{pmatrix} \begin{pmatrix} \begin{pmatrix} \begin{pmatrix} e \\ \emptyset \\ \emptyset \\ 0 \\ reserves \\ (\emptyset, \emptyset) \\ (\emptyset, \emptyset) \\ (\emptyset, \emptyset) \\ \emptyset \\ \emptyset \\ 0 \end{pmatrix} \\ utxo \\ 0 \\ 0 \\ (\emptyset, \emptyset) \end{pmatrix} \\ \begin{pmatrix} \begin{pmatrix} \begin{pmatrix} \emptyset \\ \emptyset \\ \emptyset \\ \emptyset \\ \emptyset \\ genDelegs \\ \emptyset \end{pmatrix} \\ \begin{pmatrix} \emptyset \\ \emptyset \\ \emptyset \end{pmatrix} \\ pp \\ pp \end{pmatrix} \\ \begin{pmatrix} \diamond \\ \emptyset \\ cs \\ initNonce \\ initNonce \\ initNonce \\ 0_{seed} \\ lab \end{pmatrix} \end{pmatrix} \right)$$

where $cs = \{hk \mapsto 0 \mid (hk, _) \in \text{range } genDelegs\}$

Figure 77: Initial Shelley States

Byron to Shelley Transition

$\text{toShelley} \in \text{CEState} \rightarrow \text{GenesisDelegation} \rightarrow \text{BlockNo} \rightarrow \text{ChainState}$

$$\text{toShelley} \left(\begin{array}{c} s_{last} \\ \bar{h} \\ (utxo, reserves) \\ \bar{us} \end{array} \right) gd\ bn = \text{initialShelleyState} \left(\begin{array}{c} (s_{last}\ bn, \text{prevHashToNonce } h) \\ e \\ \text{hash } h \\ utxo \\ reserves \\ gd \\ \text{overlaySchedule } e\ (\text{dom } gd)\ pp \\ pp \\ \text{prevHashToNonce } h \end{array} \right)$$

where

$e = \text{epoch } s_{last}$

$pp = \text{pps } us$

Figure 78: Byron to Shelley State Transtition

13 Software Updates

Updates to the software will include increasing the protocol version. An increase in the major version indicates a hard fork, and the minor version a soft fork (meaning old software can validate but not produce new blocks).

The current protocol version (ProtVer) is a member of the protocol parameters. It represents a specific version of the *ledger rules*. If *pv* changes, this document may have to be updated with the new rules and types if there is a change in the logic. If there is a change in the transition rules, nodes must have software installed that can implement these rules at the epoch boundary when the protocol parameter adoption occurs. Switching to using these new rules is mandatory in the sense that if the nodes do not have the applications implementing them, this will prevent a user from reading and writing to the ledger.

Applications must sometimes support *several different versions* of ledger rules in order to accommodate the timely switch of the ProtVer at the epoch boundary. In this situation, the newest protocol version a node is ready to use is included in the block header of the blocks it produces, see [12.2](#). This is either:

- the current version (if there is no protocol version update pending or the node has not updated to an upcoming software version capable of implementing a newer protocol version), or
- the next protocol version, (if the node has updated its software, but the current protocol version on the ledger has not been updated yet).

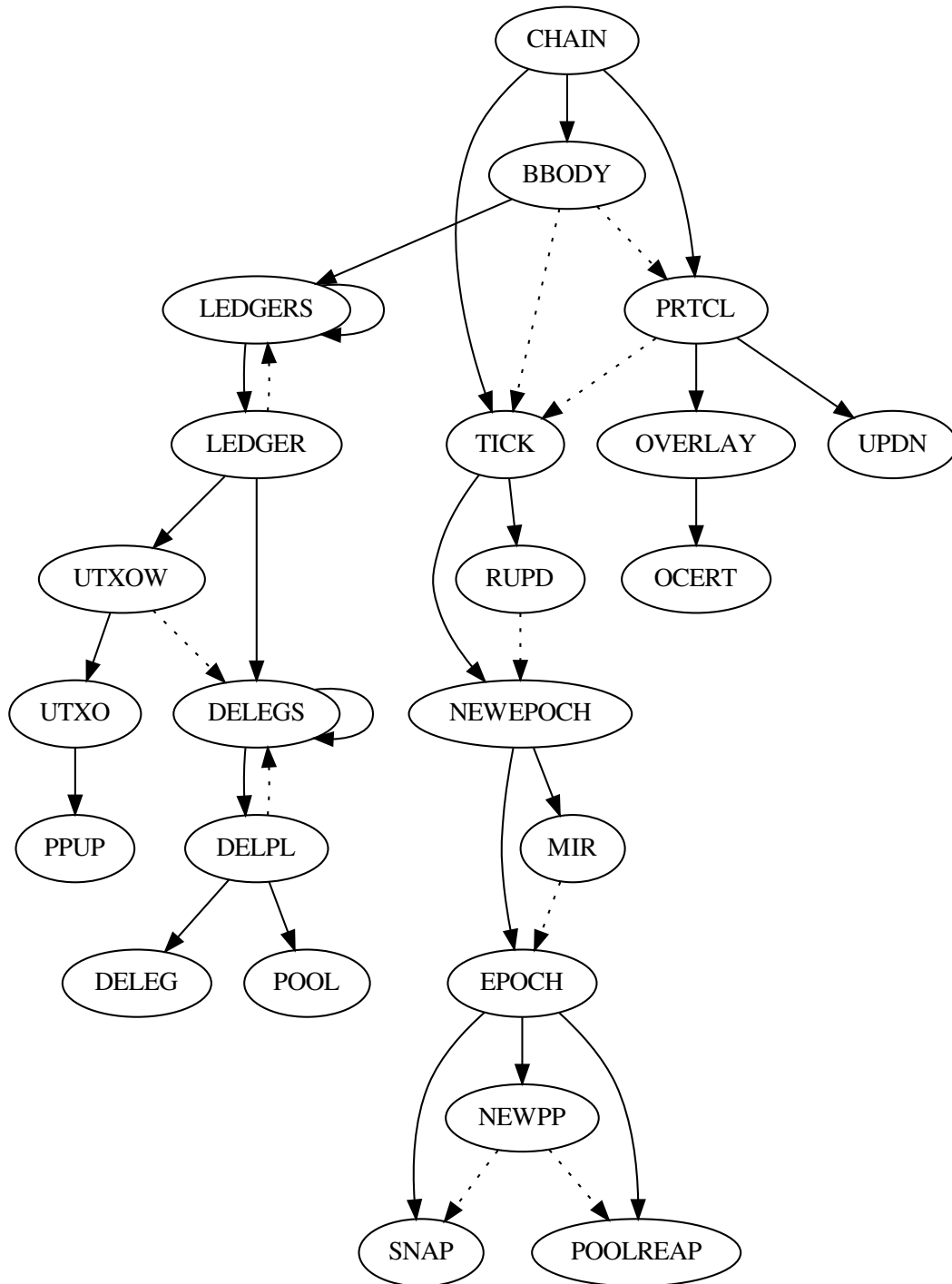
Stake pools have some agency in the process of adoption of new protocol versions. They may refuse to download and install updates. Since software updates cannot be *forced* on the users, if the majority of users do not perform an update which allows the switch to the next ProtVer, it cannot happen.

Note that if there is a *new protocol version* implemented by new software, the core nodes can monitor how many nodes are ready to use the new protocol version via the block headers. Once enough nodes are ready for the new protocol version, this may now be updated as well (by the mechanism in described in [Section 7](#)).

14 Transition Rule Dependencies

Figure 79 shows all STS rules, the sub-rules they use and possible dependencies. Each node in the graph represents one rule, the top rule being CHAIN. A straight arrow from one node to another one represents a sub-rule relationship. There are two recursive rules, LEDGERS and DELEGS which have self loops.

An arrow with a dotted line from one node to another represents a dependency in the sense that the output of the target rule is an input to the source one, either as part of the source state, the environment or the signal. In most cases these dependencies are between sub-rules of a rule. In the case of recursive rules, the sub-rule can also have a dependency on the super-rule. Those recursively call themselves while traversing the input signal sequence until reaching the base case with an empty input sequence.

**Figure 79:** STS Rules, Sub-Rules and Dependencies

This section describes the properties that the ledger should have. The goal is to include these properties in the executable specification to enable e.g. property-based testing or formal verification.

The header-only validation properties of the Shelley Ledger are the analogs of those from Section 8.1 of [BC-D1].

First we define the header-only version of the CHAIN transition, which we call CHAINHEAD. It is very similar to CHAIN, the only difference being that it does not call BBODY.

Figure 80: Chain-Head rules

¹i.e. the component s_ℓ of the last applied block of s equals t

chain extensions E with corresponding headers H such that:

$$0 \leq t_E - t \leq \text{StabilityWindow}$$

we have:

$$e \vdash s \xrightarrow[\text{CHAIN}]{E}^* s' \implies e \vdash s \xrightarrow[\text{CHAINHEAD}]{H}^* s''$$

where t_E is the maximum slot number appearing in the blocks contained in E , and H is obtained from E by applying bheader to each block in E .

Property 15.2 (Body only validation). For all environments e , states s with slot number t , and chain extensions $E = [b_0, \dots, b_n]$ with corresponding headers H such that:

$$0 \leq t_E - t \leq \text{StabilityWindow}$$

we have that for all $i \in [1, n]$:

$$e \vdash s \xrightarrow[\text{CHAINHEAD}]{H}^* s_h \wedge e \vdash s \xrightarrow[\text{CHAIN}]{[b_0 \dots b_{i-1}]}^* s_{i-1} \implies e_{i-1} \vdash s_{i-1} \xrightarrow[\text{CHAINHEAD}]{h_i} s'_h$$

where t_E is the maximum slot number appearing in the blocks contained in E .

Property 15.2 states that if we validate a sequence of headers, we can validate their bodies independently and be sure that the blocks will pass the chain validation rule. To see this, given an environment e and initial state s , assume that a sequence of headers $H = [h_0, \dots, h_n]$ corresponding to blocks in $E = [b_0, \dots, b_n]$ is valid according to the chainhead transition system:

$$e \vdash s \xrightarrow[\text{CHAINHEAD}]{H}^* s'$$

Assume the bodies of E are valid according to the bbody rules, but E is not valid according to the chain rule. Assume that there is a $b_j \in E$ such that it is **the first block** such that does not pass the chain validation. Then:

$$e \vdash s \xrightarrow[\text{CHAIN}]{[b_0 \dots b_{j-1}]}^* s_j$$

But by Property 15.2 we know that

$$e_j \vdash s_j \xrightarrow[\text{CHAINHEAD}]{h_j} s_{j+1}$$

which means that block b_j has valid headers, and this in turn means that the validation of b_j according to the chain rules must have failed because it contained an invalid block body. But this contradicts our assumption that the block bodies were valid.

Property 15.3 (Existence of roll back function). There exists a function f such that for all chains

$$C = C_0; b; C_1$$

we have that if for all alternative chains C'_1 , $|C'_1| \leq \frac{\text{StabilityWindow}}{2}$, with corresponding headers H'_1

$$e \vdash s_0 \xrightarrow[\text{CHAIN}]{C_0; b}^* s_1 \xrightarrow[\text{CHAIN}]{C_1}^* s_2 \wedge e \vdash s_1 \xrightarrow[\text{CHAIN}]{C'_1}^* s'_1 \implies (f(bheader\ b)\ s_2) \xrightarrow[\text{CHAINHEAD}]{H'_1}^* s_h$$

Property 15.3 expresses the fact the there is a function that allow us to recover the header-only state by rolling back at most k blocks, and use this state to validate the headers of an alternate chain. Note that this property is not inherent to the chain rules and can be trivially satisfied by any function that keeps track of the history of the intermediate chain states up to k blocks back. This property is stated here so that it can be used as a reference for the tests in the consensus layer, which uses the rules presented in this document.

15.2 Validity of a Ledger State

Many properties only make sense when applied to a valid ledger state. In informal terms, a valid ledger state l can only be reached when starting from an initial state l_0 (ledger in the genesis state) and only executing LEDGER state transition rules as specified in Section 10 which changes with the UTxO or the delegation state.

$Genesis_{Id} \in$	$TxId$
$Genesis_{Out} \in$	$TxOut$
$Genesis_{UTxO} :=$	$(Genesis_{Id}, 0) \mapsto Genesis_{Out}$
$ledgerState \in$	$\left(\begin{array}{c} UTxOState \\ DPState \end{array} \right)$
$getUTxO \in$	$UTxOState \rightarrow UTxO$
$getUTxO :=$	$(utxo, _, _, _) \rightarrow utxo$

Figure 81: Definitions and Functions for Valid Ledger State

In Figure 81 $Genesis_{Id}$ marks the transaction identifier of the initial coin distribution, where $Genesis_{Out}$ represents the initial UTxO. It should be noted that no corresponding inputs exists, i.e., the transaction inputs are the empty set for the initial transaction. The function $getUTxO$ extracts the UTxO from a UTxO state.

Definition 15.1 (Valid Ledger State).

$$\begin{aligned} \forall l_0, \dots, l_n \in LState, lenv_0, \dots, lenv_n \in LEnv, l_0 = & \left(\begin{array}{c} (Genesis_{UTxO}, _, _, _) \\ \left(\begin{array}{c} \emptyset \\ \emptyset \end{array} \right) \end{array} \right) \\ \implies \forall 0 < i \leq n, (\exists tx_i \in Tx, lenv_{i-1} \vdash l_{i-1} \xrightarrow[\text{LEDGER}]{tx_i} l_i) \implies & \text{validLedgerState } l_n \end{aligned}$$

Definition 15.1 defines a valid ledger state reachable from the genesis state via valid LEDGER STS transitions. This gives a constructive rule how to reach a valid ledger state.

15.3 Ledger Properties

The following properties state the desired features of updating a valid ledger state.

Property 15.4 (Preserve Balance).

$$\begin{aligned} \forall l, l' \in LState : \text{validLedgerstate } l, l = (u, _, _, _), l' = (u', _, _, _) \\ \implies \forall tx \in Tx, lenv \in LEnv, lenv \vdash u \xrightarrow[\text{UTXOW}]{tx} u' \\ \implies \text{destroyed } pc \text{ utxo } stkCreds \text{ rewards } tx = \text{created } pc \text{ stPools } tx \end{aligned}$$

Property 15.4 states that for each valid ledger l , if a transaction tx is added to the ledger via the state transition rule UTXOW to the new ledger state l' , the balance of the UTxOs in l equals the balance of the UTxOs in l' in the sense that the amount of created value in l' equals the amount of destroyed value in l . This means that the total amount of value is left unchanged by a transaction.

Property 15.5 (Preserve Balance Restricted to TxIns in Balance of TxOuts).

$$\begin{aligned}
& \forall l, l' \in \text{ledgerState} : \text{validLedgerstate } l, l' = (u, _, _, _) , l' = (u', _, _, _) \\
& \implies \forall tx \in \text{Tx}, \text{lenv} \in \text{LEnv}, \text{lenv} \vdash u \xrightarrow[\text{UTXOW}]{tx} u' \\
& \implies \text{ubalance}(\text{txins } tx \triangleleft \text{getUTxO } u) = \text{ubalance}(\text{outs } tx) + \text{txfee } tx + \text{depositChange}
\end{aligned}$$

Property 15.5 states a slightly more detailed relation of the balances change. For ledgers l, l' and a transaction tx as above, the balance of the UTxOs of l restricted to those whose domain is in the set of transaction inputs of tx equals the balance of the transaction outputs of tx minus the transaction fees and the change in the deposit depositChange (cf. Fig. 16).

Property 15.6 (Preserve Outputs of Transaction).

$$\begin{aligned}
& \forall l, l' \in \text{ledgerState} : \text{validLedgerstate } l, l' = (u, _, _, _) , l' = (u', _, _, _) \\
& \implies \forall tx \in \text{Tx}, \text{lenv} \in \text{LEnv}, \text{lenv} \vdash u \xrightarrow[\text{UTXOW}]{tx} u' \implies \forall \text{out} \in \text{outs } tx, \text{out} \in \text{getUTxO } u'
\end{aligned}$$

Property 15.6 states that for all ledger states l, l' and transaction tx as above, all output UTxOs of tx are in the UTxO set of l' , i.e., they are now available as unspent transaction output.

Property 15.7 (Eliminate Inputs of Transaction).

$$\begin{aligned}
& \forall l, l' \in \text{ledgerState} : \text{validLedgerstate } l, l' = (u, _, _, _) , l' = (u', _, _, _) \\
& \implies \forall tx \in \text{Tx}, \text{lenv} \in \text{LEnv}, \text{lenv} \vdash u \xrightarrow[\text{UTXOW}]{tx} u' \implies \forall \text{in} \in \text{txins } tx, \text{in} \notin \text{dom}(\text{getUTxO } u')
\end{aligned}$$

Property 15.7 states that for all ledger states l, l' and transaction tx as above, all transaction inputs in of tx are not in the domain of the UTxO of l' , i.e., these are no longer available to spend.

Property 15.8 (Completeness and Collision-Freeness of new Transaction Ids).

$$\begin{aligned}
& \forall l, l' \in \text{ledgerState} : \text{validLedgerstate } l, l' = (u, _, _, _) , l' = (u', _, _, _) \\
& \implies \forall tx \in \text{Tx}, \text{lenv} \in \text{LEnv}, \text{lenv} \vdash u \xrightarrow[\text{UTXOW}]{tx} u' \\
& \implies \forall ((txId', _) \mapsto _) \in \text{outs } tx, ((txId, _) \mapsto _) \in \text{getUTxO } u \implies txId' \neq txId
\end{aligned}$$

Property 15.8 states that for ledger states l, l' and a transaction tx as above, the UTxOs of l' contain all newly created UTxOs and the referred transaction id of each new UTxO is not used in the UTxO set of l .

Property 15.9 (Absence of Double-Spend).

$$\begin{aligned}
& \forall l_0, \dots, l_n \in \text{ledgerState}, l_0 = \left(\begin{array}{c} \{\text{Genesis}_{\text{UTxO}}\} \\ \left(\begin{array}{c} \emptyset \\ \emptyset \end{array} \right) \end{array} \right) \wedge \text{validLedgerState } l_n, l_i = (u_i, _, _, _) \\
& \implies \forall 0 < i \leq n, tx_i \in \text{Tx}, \text{lenv}_i \in \text{LEnv}, \text{lenv}_i \vdash u_{i-1} \xrightarrow[\text{LEDGER}]{tx_i} u_i \wedge \text{validLedgerState } l_i \\
& \implies \forall j < i, \text{txins } tx_j \cap \text{txins } tx_i = \emptyset
\end{aligned}$$

Property 15.9 states that for each valid ledger state l_n reachable from the genesis state, each transaction t_i does not share any input with any previous transaction t_j . This means that each output of a transition is spent at most once.

15.4 Ledger State Properties for Delegation Transitions

getStDelegs ∈	DState → IP Credential
getStDelegs :=	(stkCreds, _, _, _, _) → stkCreds
getRewards ∈	DState → (Addr _{rw} ↦ Coin)
getRewards :=	(_, rewards, _, _, _) → rewards
getDelegations ∈	DState → (Credential ↦ KeyHash)
getDelegations :=	(_, _, delegations, _, _) → delegations
getStPools ∈	LState → (KeyHash ↦ DCert _{regpool})
getStPools :=	(_, (stools, _, _, _)) → stools
getRetiring ∈	LState → (KeyHash ↦ Epoch)
getRetiring :=	(_, (retiring, _)) → retiring

Figure 82: Definitions and Functions for Stake Delegation in Ledger States

Property 15.10 (Registered Staking Credential with Zero Rewards).

$$\begin{aligned}
& \forall l, l' \in \text{ledgerState} : \text{validLedgerstate } l, l = (_, ((d, _), _)), l' = (_, ((d', _), _)), dEnv \in \text{DEnv} \\
& \implies \forall c \in \text{DCert}_{\text{regkey}}, dEnv \vdash d \xrightarrow[\text{DELEG}]{c} d' \implies \text{cwitness } c = hk \\
& \implies hk \notin \text{getStDelegs } d \implies hk \in \text{getStDelegs } d' \wedge (\text{getRewards } d')[\text{addr}_{\text{rw}} hk] = 0
\end{aligned}$$

Property 15.10 states that for each valid ledger state l , if a delegation transaction of type $\text{DCert}_{\text{regkey}}$ is executed, then in the resulting ledger state l' , the set of staking credential of l' includes the credential hk associated with the key registration certificate and the associated reward is set to 0 in l' .

Property 15.11 (Deregistered Staking Credential).

$$\begin{aligned}
& \forall l, l' \in \text{ledgerState} : \text{validLedgerstate } l, l = (_, (d, _)), l' = (_, (d', _)), dEnv \in \text{DEnv} \\
& \implies \forall c \in \text{DCert}_{\text{deregkey}}, dEnv \vdash d \xrightarrow[\text{DELEG}]{c} d' \implies \text{cwitness } c = hk \\
& \implies hk \notin \text{getStDelegs } d' \wedge hk \notin \{ \text{stakeCred}, sc \mid sc \in \text{dom}(\text{getRewards } d') \} \\
& \quad \wedge hk \notin \text{dom}(\text{getDelegations } d')
\end{aligned}$$

Property 15.11 states that for l, l' as above but with a delegation transition of type $\text{DCert}_{\text{deregkey}}$, the staking credential hk associated with the deregistration certificate is not in the set of staking credentials of l' and is not in the domain of either the rewards or the delegation map of l' .

Property 15.12 (Delegated Stake).

$$\begin{aligned}
& \forall l, l' \in \text{ledgerState} : \text{validLedgerstate } l, l = (_, (d, _)), l' = (_, (d', _)), dEnv \in \text{DEnv} \\
& \implies \forall c \in \text{DCert}_{\text{delegate}}, dEnv \vdash d \xrightarrow[\text{DELEG}]{c} d' \implies \text{cwitness } c = hk \\
& \implies hk \in \text{getStDelegs } d' \wedge (\text{getDelegations } d')[hk] = \text{dpool } c
\end{aligned}$$

Property 15.12 states that for l, l' as above but with a delegation transition of type $\text{DCert}_{\text{delegate}}$, the staking credential hk associated with the deregistration certificate is in the set of staking credentials of l and delegates to the staking pool associated with the delegation certificate in l' .

Property 15.13 (Genesis Keys are Always All Delegated).

$$\begin{aligned}
& \forall l, l' \in \text{LState} : \text{validLedgerstate } l, \\
& \implies \forall \Gamma \in \text{Tx}^*, env \in (\text{Slot} \times \text{PParams}), \\
& \quad env \vdash l \xrightarrow[\text{LEDGERS}]{\Gamma} l' \implies |\text{genDelegs}| = 7
\end{aligned}$$

Property 15.13 states that all seven of the genesis keys are constantly all delegated after applying a list of transactions to a valid ledger state.

15.5 Ledger State Properties for Staking Pool Transitions**Property 15.14 (Registered Staking Pool).**

$$\begin{aligned}
& \forall l, l' \in \text{ledgerState} : \text{validLedgerstate } l, l = (_, (_, p)), l' = (_, (_, p')), pEnv \in \text{PEnv} \\
& \implies \forall c \in \text{DCert}_{\text{regpool}}, p \xrightarrow[\text{POOL}]{c} p' \implies \text{cwitness } c = hk \\
& \implies hk \in \text{getStPools } p' \wedge hk \notin \text{getRetiring } p'
\end{aligned}$$

Property 15.14 states that for l, l' as above but with a delegation transition of type $\text{DCert}_{\text{regpool}}$, the key hk is associated with the author of the pool registration certificate in stools of l' and that hk is not in the set of retiring stake pools in l' .

Property 15.15 (Start Staking Pool Retirement).

$$\begin{aligned}
& \forall l, l' \in \text{ledgerState}, epoch \in \text{Epoch} : \text{validLedgerstate } l, l = (_, (_, p)), l' = (_, (_, p')), pEnv \in \text{PEnv} \\
& \implies \forall c \in \text{DCert}_{\text{retirepool}}, pEnv \vdash p \xrightarrow[\text{POOL}]{c} p' \\
& \implies e = \text{retire } c \wedge epoch < e < epoch + E_{\text{max}} \wedge \text{cwitness } c = hk \\
& \implies (\text{getRetiring } p')[hk] = e \wedge hk \in \text{dom}(\text{getStPools } p) \wedge \text{dom}(\text{getStPools } p')
\end{aligned}$$

Property 15.15 states that for l, l' as above but with a delegation transition of type $\text{DCert}_{\text{retirepool}}$, the key hk is associated with the author of the pool registration certificate in stools of l' and that hk is in the map of retiring staking pools of l' with retirement epoch e , as well as that hk is in the map of stake pools in l and l' .

Property 15.16 (Stake Pool Reaping).

$$\begin{aligned}
& \forall l, l' \in \text{ledgerState}, e \in \text{Epoch} : \text{validLedgerstate } l, \\
& \quad l = (_ (d, p)), l' = (_ (d', p')), pp \in \text{PParams}, acnt, acnt' \in \text{Acnt} \\
& \implies pp \vdash (acnt, d, p \xrightarrow[\text{POOLREAP}]{e} (acnt, d', p')) \implies \forall \text{retire} \in (\text{getRetiring } p)^{-1}[e], \text{retire} \neq \emptyset \\
& \quad \wedge \text{retire} \subseteq \text{dom}(\text{getStPool } p) \wedge \text{retire} \cap \text{dom}(\text{getStPool } p') = \emptyset \\
& \quad \wedge \text{retire} \cap \text{dom}(\text{getRetiring } p') = \emptyset
\end{aligned}$$

Property 15.16 states that for l, l' as above but with a delegation transition of type POOLREAP, there exist registered stake pools in l which are associated to stake pool registration certificates and which are to be retired at the current epoch e . In l' all those stake pools are removed from the maps *stools* and *retiring*.

15.6 Properties of Numerical Calculations

The numerical calculations for refunds and rewards in (see Section 11) are also required to have certain properties. In particular we need to make sure that the functions that use non-integral arithmetic have properties which guarantee consistency of the system. Here, we state those properties and formulate them in a way that makes them usable in properties-based testing for validation in the executable spec.

Property 15.17 (Minimal Refund). The function *refund* takes a value, a minimal percentage, a decay parameter and a duration. It must guarantee that the refunded amount is within the minimal refund (off-by-one for rounding / floor) and the original value.

$$\begin{aligned}
& \forall d_{val} \in \mathbb{N}, d_{min} \in [0, 1], \lambda \in (0, \infty), \delta \in \mathbb{N} \\
& \implies \max(0, d_{val} \cdot d_{min} - 1) \leq \left\lfloor d_{val} \cdot (d_{min} + (1 - d_{min}) \cdot e^{-\lambda \cdot \delta}) \right\rfloor \leq d_{val}
\end{aligned}$$

Property 15.18 (Maximal Pool Reward). The maximal pool reward is the expected maximal reward paid to a stake pool. The sum of all these rewards cannot exceed the total available reward, let *Pool* be the set of active stake pools:

$$\forall R \in \text{Coin} : \sum_{p \in \text{Pools}} \left\lfloor \frac{R}{1 + p_{a_0}} \cdot \left(p_{\sigma'} + p_{p' \cdot a_0} \cdot \frac{p_{\sigma'} - p_{p'} \cdot \frac{p_{z_0} - p_{\sigma'}}{p_{z_0}}}{p_{z_0}} \right) \right\rfloor \leq R$$

Property 15.19 (Actual Reward). The actual reward for a stake pool in an epoch is calculated by the function *poolReward*. The actual reward per stake pool is non-negative and bounded by the maximal reward for the stake pool, with \bar{p} being the relation $\frac{n}{\max(1, \bar{N})}$ of the number of produced blocks n of one pool to the total number \bar{N} of produced blocks in an epoch and *maxP* being the maximal reward for the stake pool. This gives us:

$$\forall \gamma \in [0, 1] \implies 0 \leq \lfloor \bar{p} \cdot \text{maxP} \rfloor \leq \text{maxP}$$

The two functions *r_{operator}* and *r_{member}* are closely related as they both split the reward between the pool leader and the members.

Property 15.20 (Reward Splitting). The reward splitting is done via r_{operator} and r_{member} , i.e., a split between the pool leader and the pool members using the pool cost c and the pool margin m . Therefore the property relates the total reward \hat{f} to the split rewards in the following way:

$$\forall m \in [0,1], c \in \text{Coin} \implies c + \left\lfloor (\hat{f} - c) \cdot (m + (1 - m)) \cdot \frac{s}{\sigma} \right\rfloor + \sum_j \left\lfloor (\hat{f} - c) \cdot (1 - m) \cdot \frac{t_j}{\sigma} \right\rfloor \leq \hat{f}$$

16 Non-Integral Calculations

In the ledger there are several cases where non-integral calculations are required, particularly calculations relating to delegation transitions.

16.1 Types of Non-Integral Calculations

The specification employs non-integral calculations for different mathematical operations. Table 1 shows the function and transition rules that use non-integral calculations and which type.

name	page	multiplication	division	exponential function	exponentiation
refund	24	✓		✓	
maxPool	57	✓	✓		
poolReward	57	✓			
r_{operator}	58	✓	✓		
r_{member}	58	✓	✓		
rewardOnePool	60	✓	✓		
RUPD	75	✓			

Table 1: Functions with Non-Integral Calculation

The transcendental exponential function is used in reward and refund calculation to model the decay of the deposit values. The pool reward uses exponentiation to calculate a pool's ranking.

The domain for the exponential function are the non-negative reals, more precisely the distribution parameter $\lambda \in (0, \infty)$ multiplied by a discrete non-negative duration δ .

The domain of the base of the exponentiation in poolReward are the non-negative reals resulting from the calculation in movingAvg, the exponent γ is a constant taken from the protocol parameters.

16.2 Implementation of Non-Integer Calculations

The large part consists of multiplication and division which can easily be done using fractional arithmetic to the desired precision. The precision necessary is bounded by the ability to represent a single lovelace in all calculations.

16.2.1 Function Simplification

The transcendental function e^x can be approximated using different approaches, depending on the desired accuracy. In general, one uses the exponential laws $e^x = 1/e^{-x}$ and $e^x = \left(e^{\frac{x}{n}}\right)^n$, $n \in \mathbb{N}$ to reduce the approximation to the unit interval and apply fast integral exponentiation afterwards.

Exponentiation is implemented using the law $a^b = e^{\ln(a^b)} = e^{b \ln(a)}$. This therefore requires being able to calculate e^x and $\ln(x)$. The natural logarithm can be approximated using different approaches, again, depending on the desired accuracy. Most approximations work for $\ln(x)$, $x \in [1, c)$ with some $c > 1$. One then uses the law $\log_b(x) = \log_b\left(\frac{x}{b^n} b^n\right)$ where $n \in \mathbb{N}$ is chosen in such a way that $\frac{x}{b^n} \in [1, c)$. Using this, one can separate the calculation of the integral and decimal part as follows:

$$\log_b\left(\frac{x}{b^n} b^n\right) = \log_b(b^n) + \log_b\left(\frac{x}{b^n}\right) = n + \log_b\left(\frac{x}{b^n}\right)$$

16.2.2 Properties of Function Approximation

There are several properties that approximations of the transcendental functions are expected to have. In the following let $\ln'(x)$ be the approximation of $\ln(x)$, $\exp'(x)$ be the approximation of e^x and $x \star y$ the approximation of x^y .

Property 16.1 (monotonicity). Both \exp' and \ln' must be monotone on their respective domains.

In order to guarantee correctness of the approximations, we also require that the mathematical laws are fulfilled. For some small $\epsilon > 0$, define $x \approx y \Leftrightarrow |x - y| < \epsilon$.

Property 16.2 (Mathematical Laws). The following mathematical laws state the requirements for the approximations of the \ln' and \exp' function:

- $\ln'(x \cdot y) \approx \ln'(x) + \ln'(y)$
- $\ln'(x \star y) \approx y \cdot \ln'(x)$
- $\ln'(\exp'(x)) \approx \exp'(\ln'(x)) \approx x$
- $x, y \in [0, 1] \implies x \star y \in [0, 1]$
- $x, y, z \in [0, 1], x > 0 \implies (z \star \frac{1}{x}) \star y \approx (z \star y) \star \frac{1}{x}$
- $\exp'(x + y) \approx \exp'(x) \cdot \exp'(y)$

Values associated with the leader value calculations

$$\begin{array}{ll} \text{certNat} \in \{n \mid n \in \mathbb{N}, n \in [0, 2^{256})\} & \text{Certified natural value from VRF} \\ f \in [0, 1] & \text{Active slot coefficient} \\ \sigma \in [0, 1] & \text{Stake proportion} \end{array}$$

17 Leader Value Calculation

This section details how we determine whether a node is entitled to lead (under the Praos protocol) given the output of its verifiable random function calculation.

17.1 Computing the leader value

The verifiable random function gives us a 32-byte random output. We interpret this as a natural number certNat in the range $[0, 2^{256})$.

17.2 Node eligibility

As per [DGKR17], a node is eligible to lead when its leader value $\ell < 1 - (1 - f)^\sigma$. We have

$$\begin{aligned} \ell &< 1 - (1 - f)^\sigma \\ \iff \left(\frac{1}{1 - \ell} \right) &< \exp(-\sigma \cdot \ln(1 - f)) \end{aligned}$$

The latter inequality can be efficiently computed through use of its Taylor expansion and error estimation to stop computing terms once we are certain that the result will be either above or below the target value.

We carry out all computations using fixed precision arithmetic (specifically, we use 34 decimal bits of precision, since this is enough to represent the fraction of a single lovelace.)

As such, we define the following:

$$\begin{aligned} q &= \frac{2^{256}}{2^{256} - \text{certNat}} \\ c &= \ln(1 - f) \end{aligned}$$

and define the function *checkLeaderVal* as follows:

$$\text{checkLeaderVal } \text{certNat } \sigma f = \begin{cases} \text{True}, & f = 1 \\ q > \exp(-\sigma \cdot c), & \text{otherwise} \end{cases}$$

References

- [AP10] B. Akbarpour and L. C. Paulson. Metitarski: An automatic theorem prover for real-valued special functions. *J. Autom. Reasoning*, 44(3):175–205, 2010. doi:10.1007/s10817-009-9149-2.
- [BC-D1] IOHK Formal Methods Team. Byron Blockchain Specification, IOHK Deliverable BC-D1, 2019. URL <https://github.com/input-output-hk/cardano-ledger-specs/tree/master/docs/>.
- [Bir19] H. Birkholz. Concise Data Definition Language (CDDL). RFC 8610, RFC Editor, 6 2019. URL <https://tools.ietf.org/html/rfc8610>.
- [BL-D1] IOHK Formal Methods Team. Byron Ledger Specification, IOHK Deliverable BL-D1, 2019. URL <https://github.com/input-output-hk/cardano-ledger-specs/tree/master/docs/>.
- [Bor13] C. Bormann. Concise Binary Object Representation (CBOR). RFC 7049, RFC Editor, 10 2013. URL <https://tools.ietf.org/html/rfc7049>.
- [DGKR17] B. M. David, P. Gazi, A. Kiayias, and A. Russell. Ouroboros praos: An adaptively-secure, semi-synchronous proof-of-stake protocol. *IACR Cryptology ePrint Archive*, 2017:573, 2017.
- [FM-TR-2018-01] IOHK Formal Methods Team. Small Step Semantics for Cardano, IOHK Technical Report FM-TR-2018-01, 2018. URL <https://github.com/input-output-hk/cardano-chain/blob/master/specs/semantics/latex/small-step-semantics.tex>.
- [Gol20] S. Goldberg. Verifiable Random Functions (VRFs), draft-irtf-cfrg-vrf-06. RFC draft, RFC Editor, 2 2020. URL <https://tools.ietf.org/html/draft-irtf-cfrg-vrf-06>.
- [Jos17] S. Josefsson. Edwards-Curve Digital Signature Algorithm (EdDSA). RFC 8032, RFC Editor, 1 2017. URL <https://tools.ietf.org/html/rfc8032>.
- [MMM01] T. Malkin, D. Micciancio, and S. Miner. Composition and efficiency tradeoffs for forward-secure digital signatures. *Cryptology ePrint Archive*, Report 2001/034, 2001. <https://eprint.iacr.org/2001/034>.
- [Saa15] M.-J. Saarinen. The BLAKE2 cryptographic hash and message authentication code (MAC). RFC 7693, RFC Editor, 11 2015. URL <https://tools.ietf.org/html/rfc7693>.
- [SL-D1] IOHK Formal Methods Team. Design Specification for Delegation and Incentives in Cardano, IOHK Deliverable SL-D1, 2018. URL https://hydra.iohk.io/job/Cardano/cardano-ledger-specs/delegationDesignSpec/latest/download-by-type/doc-pdf/delegation_design_spec.
- [Wui12] P. Wuille. Hierarchical deterministic wallets, February 2012. URL <https://github.com/bitcoin/bips/blob/master/bip-0032.mediawiki>. BIP-32.
- [Zah18] J. Zahnentferner. Chimeric ledgers: Translating and unifying utxo-based and account-based cryptocurrencies. *Cryptology ePrint Archive, Report 2018/262*, 2018. URL <https://eprint.iacr.org/2018/262>.

A Cryptographic Details

A.1 Hashing

The hashing algorithm for all verification keys and multi-signature scripts is BLAKE2b-224. Explicitly, this is the payment and stake credentials (Figure 6), the genesis keys and their delegates (Figure 12), stake pool verification keys (Figure 22), and VRF verification keys (Figure 21).

Everywhere else we use BLAKE2b-256. In the CDDL specification in Appendix D, hash28 refers to BLAKE2b-224 and hash32 refers to BLAKE2b-256. BLAKE2 is specified in RFC 7693 [Saa15].

A.2 Addresses

The sign and verify functions from Figure 3 use Ed25519. See [Jos17].

A.3 KES

The sign_{ev} and $\text{verify}_{\text{ev}}$ functions from Figure 4 use the iterated sum construction from Section 3.1 of [MMM01]. We allow up to 2^7 key evolutions, which is larger than the maximum number of evolutions allowed by the spec, $\text{MaxKES}_{\text{Evo}}$, which will be set to 90. See Figure 67.

A.4 VRF

The verifyVrf function from Figure 53 uses ECVRF-ED25519-SHA512-Elligator2 as described in the draft IETF specification [Gol20].

B Binary Address Format

Excepting bootstrap addresses, the binary format for every address has a 1-byte header, followed by a payload (bootstrap addresses use the binary encoding from the Byron era). The header is composed of two nibbles (two 4-bit segments), indicating the address type and the network id.

$$\begin{aligned}\text{address} &= \text{header_byte} | \text{payload} \\ &= \text{addr_type_nibble} | \text{network_nibble} | \text{payload}\end{aligned}$$

B.1 Header, first nibble

The first nibble of the header specifies the type of the address. Bootstrap addresses can also be identified by the first nibble.

address type	payment credential	stake credential	header, first nibble
base address	keyhash	keyhash	0000
base address	scripthash	keyhash	0001
base address	keyhash	scripthash	0010
base address	scripthash	scripthash	0011
pointer address	keyhash	ptr	0100
pointer address	scripthash	ptr	0101
enterprise address	keyhash	-	0110
enterprise address	scripthash	-	0111
bootstrap address	keyhash	-	1000
stake address	-	keyhash	1110
stake address	-	scripthash	1111
future formats	?	?	1001-1101

B.2 Header, second nibble

Excepting bootstrap addresses, the second nibble of the header specifies the network.

network	header, second nibble
testnets	0000
mainnet	0001
future networks	0010-1111

B.3 Header, examples

On a **testnet**, the header for a **pointer** address whose payment credential is a **keyhash** is:

00000100

On **mainnet**, the header for a **pointer** address whose payment credential is a **keyhash** is:

00010100

On **mainnet**, the header for a **pointer** address whose payment credential is a **scripthash** is:

00010101

B.4 Payloads

The payload for the different address types are as follows:

address type	payload
base address	two 28-byte bytestrings
pointer address	one 28-byte bytestring, and three variable-length unsigned integers
enterprise address	one 28-byte bytestrings
stake address	one 28-byte bytestrings

The variable-length encoding used in pointers addresses is the base-128 representation of the number, with the the most significant bit of each byte indicating continuation. If the significant bit is 0, then another bytes follows.

C Bootstrap Witnesses

C.1 Bootstrap Witnesses CBOR Specification

In the Byron era of Cardano, public keys are transmitted on chain as extended public keys as specified in [Wui12]. The Shelley era of Cardano does not use extended public keys, but does use the same cryptographic signing algorithm, namely Ed25519.

The extended public key consists of 64 bytes, the first 32 of which corresponds to the public key, the second 32 of which correponds to something called the chain code:

$$\text{extended_pubkey} = \text{pubkey} | \text{chain_code}$$

The chaincode is required for constructing bootstrap witnesses.

The CBOR specification of bootstrap witnesses, named `bootstrap_witness`, is given in <https://github.com/input-output-hk/cardano-ledger-specs/tree/master/shelley/chain-and-ledger/executable-spec/cddl-files>.

In the Shelley era, only pubkey address are supported, and are named bootstrap addresses.

The bootstrap witness consists of the public key, the signature, the chain code, and the address attributes. As explained above, the public key and the signature format are the same as for all other witnesses in the Shelley era. The address attributes has the same format as from the Byron era address, as specified by `addrattr` in <https://github.com/input-output-hk/cardano-ledger-specs/blob/master/byron/cddl-spec/byron.cddl>.

C.2 Bootstrap Address ID Recovery

The bootstrap address ID, named `addressid` in the Byron CDDL specification above, can be computed as follows.

First construct the following byte string:

$$b = 0x830082005840 | \text{pubkey_bytes} | \text{chain_code_bytes} | \text{attributes_bytes}$$

The address ID is then obtained by first applying sha3 256 to `b` and then applying blake2b44 to the result.

$$\text{address_id} = \text{blake2b44}(\text{sha3_256 } b)$$

D CBOR Serialization Specification

Our CBOR (RFC 7049 [Bor13]) serialization scheme is specified using CDDL (RFC 8610 [Bir19]).

The CDDL specification is located at <https://github.com/input-output-hk/cardano-ledger-specs/tree/master/shelley/chain-and-ledger/executable-spec/cddl-files>.

E Implementation of txSize

The minimum fee calculation in Figure 9 depends on an abstract `txSize` function. We have implemented `txSize` as the number of bytes in the CBOR serialization of the transaction, as defined in Appendix D.

F Proofs

For the proofs we use the automated theorem prover MetiTarski [AP10] which is specialized for proofs over real arithmetic, including elementary functions.

Proof. The property (15.17) (p. 104) for the minimal refund can be proven automatically via

```
fof(minimal_refund, conjecture,
! [Dmin, Lambda, Delta, Dval] :
((Dmin : (=0,1=) & Lambda > 0 & Delta > 0 & Dval > 0
=>
Dval*Dmin >= 0 &
(Dval * (Dmin + (1 - Dmin) * exp(-Lambda * Delta))) : (=Dval * Dmin, Dval=))))).

fof(floor_lower_upper, conjecture,
! [X] :
(X >= 0 => X - 1 <= floor(X) & floor(X) <= X)).
```

`minimal_refund` shows that the resulting value is within the interval $[d_{val} \cdot d_{min}, d_{val}]$ and that $d_{val} \cdot d_{min}$ is non-negative, while `floor_lower_upper` shows that the floor of a value x has an upper bound x and lower bound $x - 1$.

□

Proof. For the property (15.20) (p. 105) for reward splitting we actually show a stronger one, by removing the floor function. Using the fractional values we get an upper bound for the real value and showing that this upper bound is bounded by \hat{f} we show that the real value is also bounded by \hat{f} . To eliminate the sum, we use the identity $\frac{s + \sum_j t_j}{\sigma} = 1$, see the definition of σ in [SL-D1]. Using this, we show for $\hat{f} > c$

$$\begin{aligned} 0 &\leq c + (\hat{f} - c) \cdot (m + (1 - m)) \cdot \frac{s}{\sigma} + \sum_j (\hat{f} - c) \cdot (1 - m) \cdot \frac{t_j}{\sigma} &\leq \hat{f} \\ \Leftrightarrow 0 &\leq c + (\hat{f} - c) \cdot m \cdot \frac{s}{\sigma} + (\hat{f} - c) \cdot (1 - m) \cdot \frac{s + \sum_j t_j}{\sigma} &\leq \hat{f} \\ \Leftrightarrow 0 &\leq c + (\hat{f} - c) \cdot m \cdot \frac{s}{\sigma} + (\hat{f} - c) \cdot (1 - m) &\leq \hat{f} \end{aligned}$$

This can be proven automatically using

```
fof(reward_splitting, conjecture,
! [C, F, M, S, Sigma] :
(
M : (=0, 1=) & C >= 0 & F > C & Sigma : (0, 1=) & S : (=0, Sigma=)
=>
C + (F - C) * M * S / Sigma + (F - C) * (1 - M) <= F &
0 <= C + (F - C) * M * S / Sigma + (F - C) * (1 - M)))
```

□