



Prezi

GET STARTED

SHARE



COLLABORATE



CREATE



PRESENT





GET STARTED



CREATE



PRESENT

SHARE



COLLABORATE



CREATE

You can easily create your own prezis by following a few simple steps.

Pick a
template

Customize

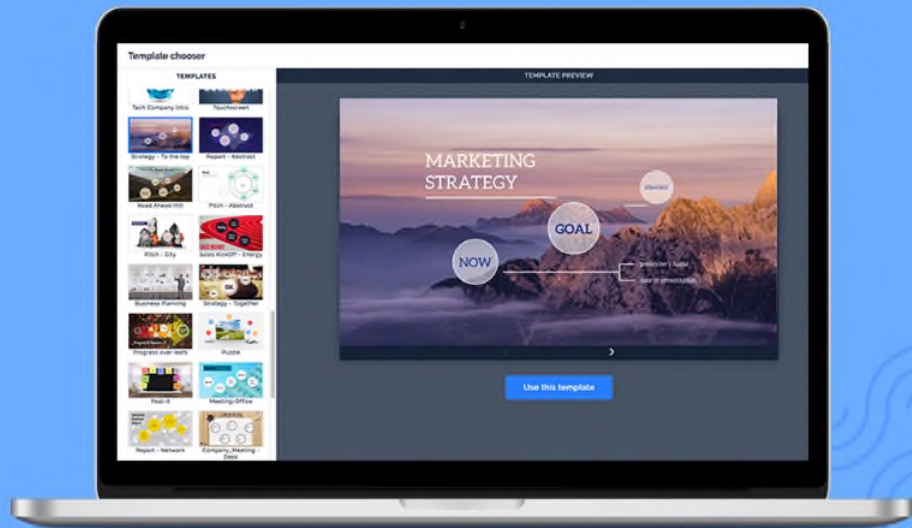
Layout

Add
content



Pick a template

No need to create from scratch.
Choose one of our customizable
designer templates to get started fast.



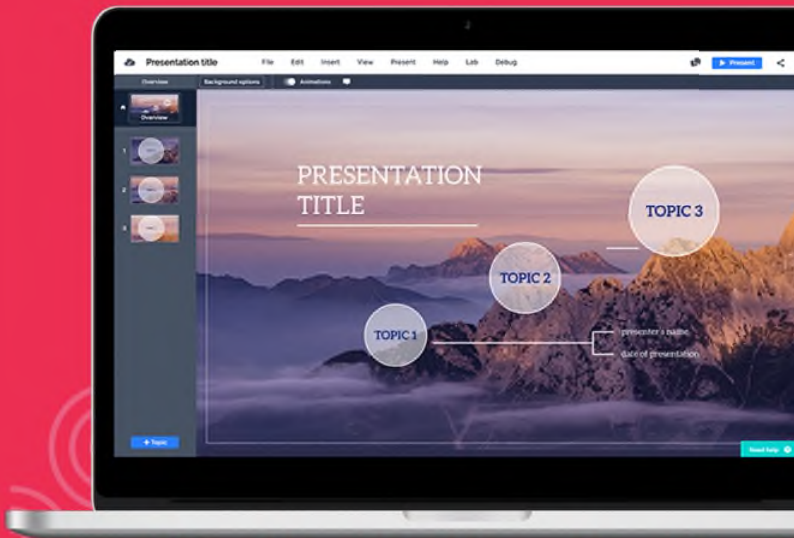
Customize

Change your theme options to customize your prez. You can choose a predesigned theme, change the background color, or add a background image.



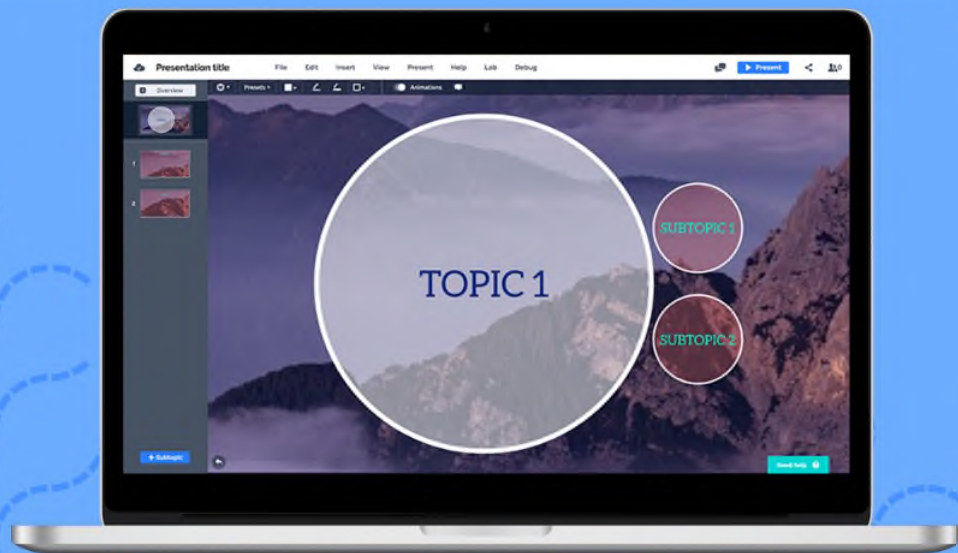
Lay out your topics

Topics help organize the information you want to present. Use them to structure your presentation into meaningful sections to tell your story.



Add content

Topics can also include subtopics that are revealed when you enter a topic so your content remains hidden until you're ready to show it. You can fill subtopics with text, images, video, and more.





GET STARTED

SHARE



COLLABORATE



CREATE



PRESENT





PRESENT

Here are just a few of the ways
Prezi makes you a dynamic
and engaging presenter.

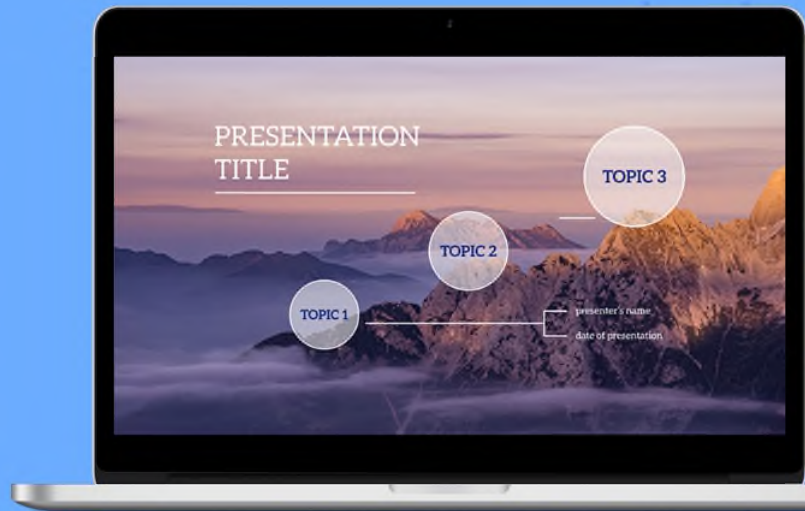
Conversational
presenting

Presenter
view

Go mobile

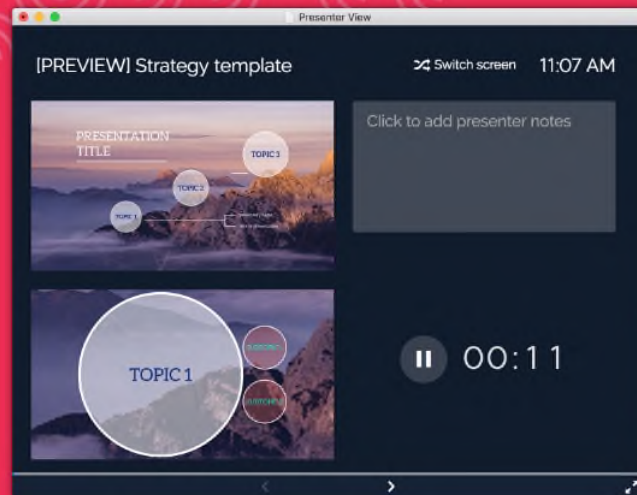
Conversational Presenting

Don't flip through 50 slides. In Prezi, it's easy to jump around and reach content relevant for your audience so you can keep your conversation going with the focus on you and your story.



Presenter view

Leave yourself presentation cues and verbal prompts only you can see while presenting. Use the timer function to stay always on-pace.



Go mobile

Our mobile apps let you present to anyone anywhere, whenever opportunity strikes.





Prezi

GET STARTED



CREATE




PRESENT

SHARE



COLLABORATE





Share

Once you make a prezzi, spread the word. Prezi gives you a few different ways to share your prezzi.

Send out
a link

Analyze
engagement

Send out a link

The easiest way to share your prezi is to send its view link. Anyone with this link can view it but not edit it.

[← BACK TO ALL LINKS](#)

Presentation title

LINK SETUP

Enter the company or viewer's name for your own records.

eg. John Doe or client's company name

Track this link on Prezi Analytics



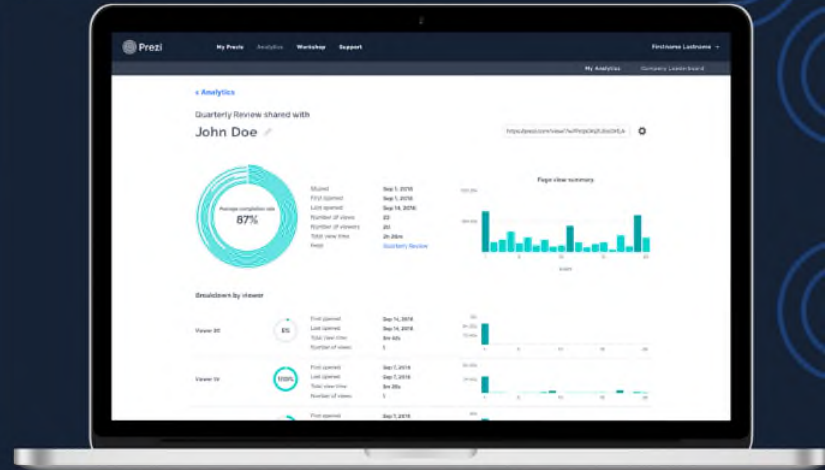
Require viewer name and email



Create link

Analyze engagement

Never wonder again if a client has viewed your prezi.
With Prezi Analytics, you can get stats including how many times a prezi has been viewed and for how long.
Follow up to get real-time numbers.





GET STARTED

SHARE



COLLABORATE



CREATE



PRESENT



Collaborate

Working on a project together? Prezi lets you co-edit presentations in real time, even when you're continents apart.





Prezi

GET STARTED



CREATE



PRESENT

SHARE



COLLABORATE



Getting started

JO

By Joe Onboarding

Oct. 5, 2019



Restart