



# PERFORMANCE OVERVIEW DASHBOARD

Last Updated: 12/09/2025

88.1

Average Score

Frank Zhang

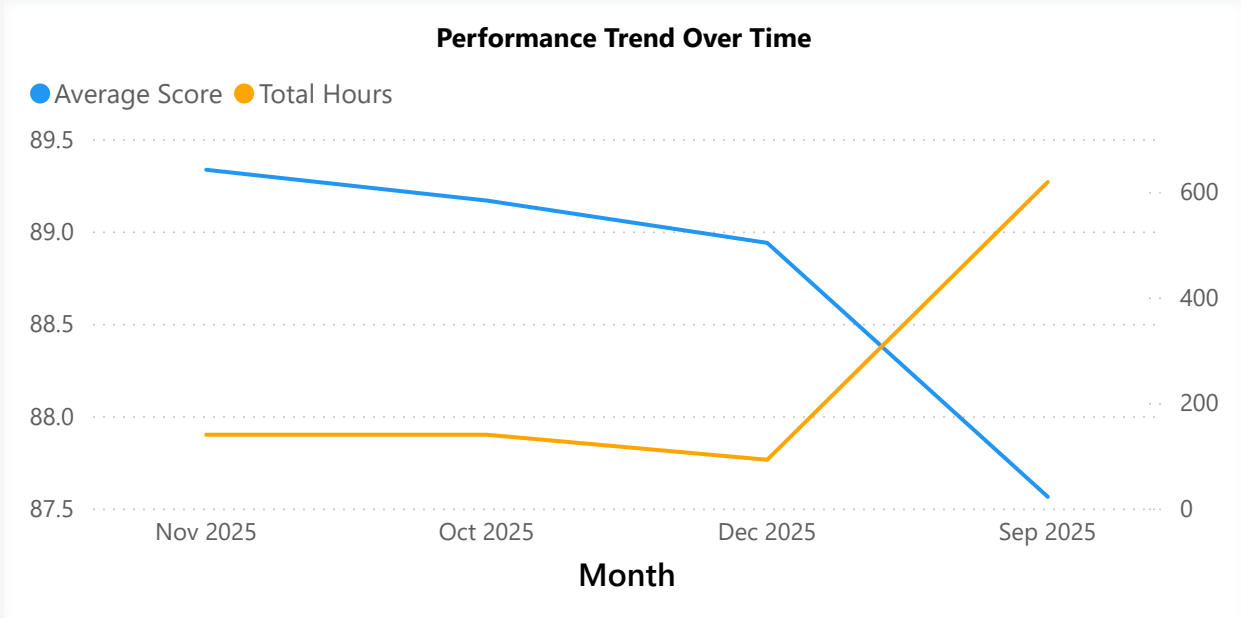
Best Performer

David Liu

Worst Performer

188.50

Last 30 Days Hours



Employee Performance				
Employee	Department	Average Score	Total Hours	Total Tasks
Frank Zhang	Engineering	94.9	182.50	24
Emma Watson	HR	93.2	121.50	24
Henry Park	Finance	92.0	165.50	24
Alice Chen	Sales	89.3	87.50	24
Bob Martinez	Marketing	88.7	119.00	24
Carol Kim	Engineering	85.3	132.00	24
Grace Lee	Marketing	82.0	103.00	24
David Liu	Sales	79.5	78.50	24
Total		88.1	989.50	192

### Filters

#### Month

Select all

Nov 2025

Sep 2025

Dec 2025

Oct 2025

#### Department

Select all

Finance

Marketing

Engineering

HR

Sales

#### Status

☐ Select all

☐ Exceeding

☐ Needs Improvement

☐ On Track

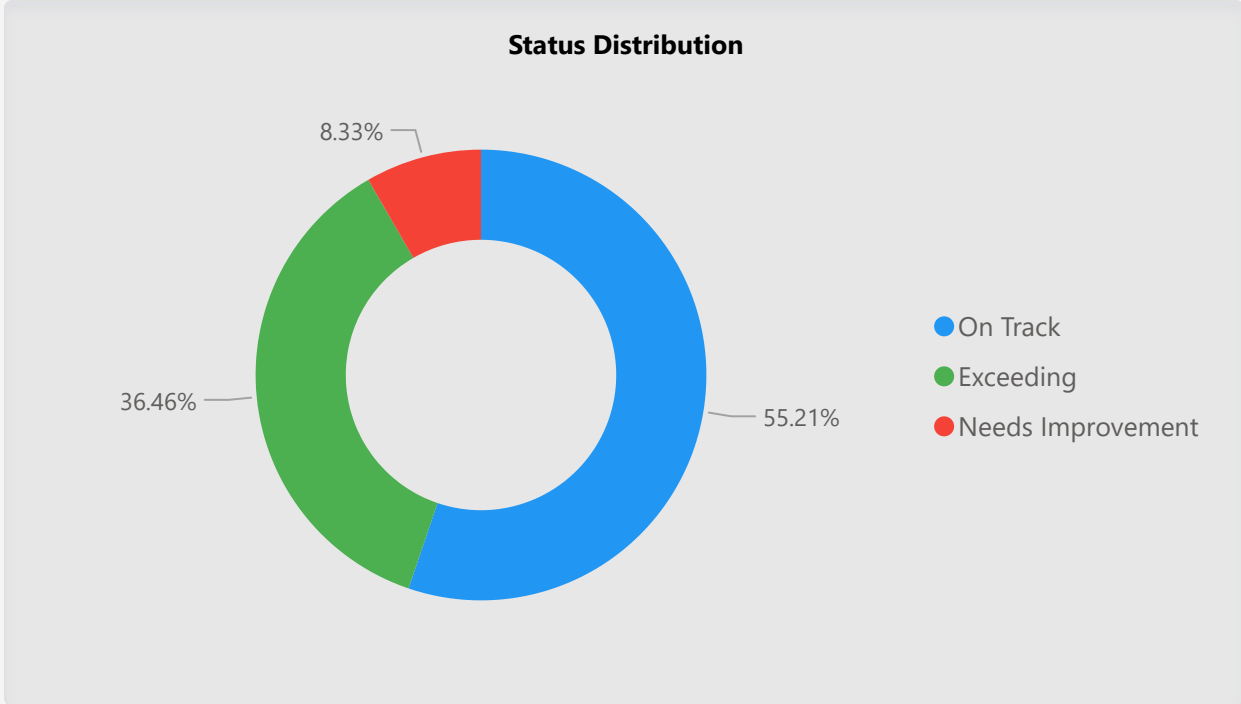
#### Employees

☐ Select all

☐ Alice Chen

☐ Bob Martinez

☐ Carol Kim



# EMPLOYEE DEEP DIVE

Employee Slicer

Alice Chen	Carol Kim	Emma Watson	Grace Lee
Bob Martinez	David Liu	Frank Zhang	Henry Park

Employee Avg Score

82.00

Total Hours

103.00

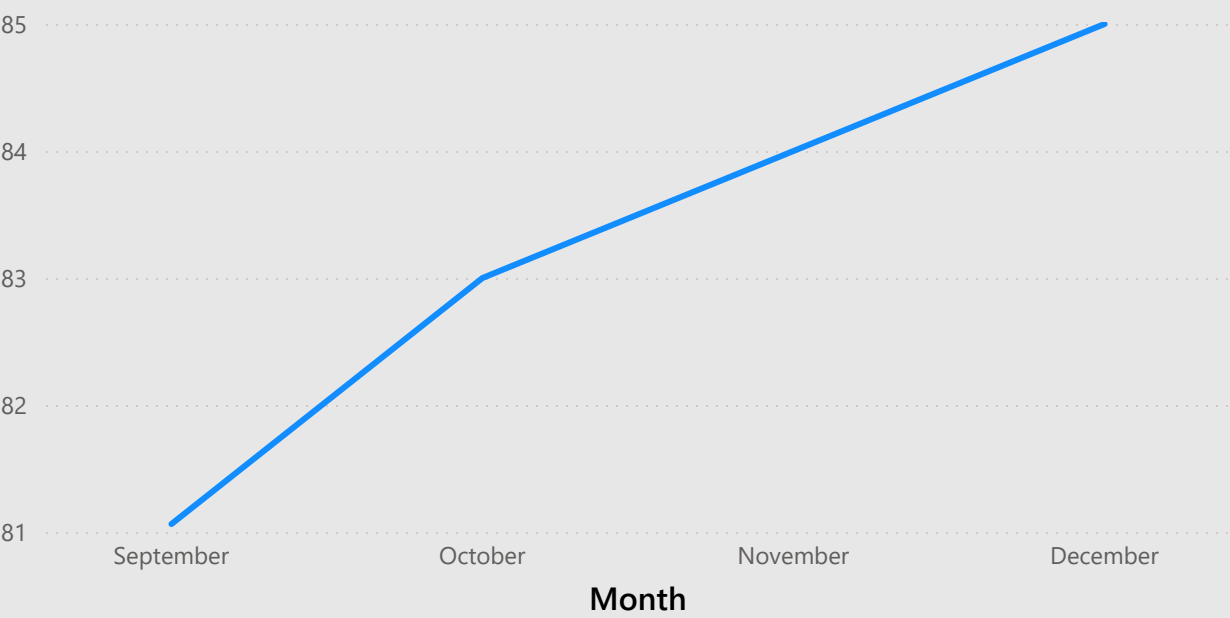
Total Task

24

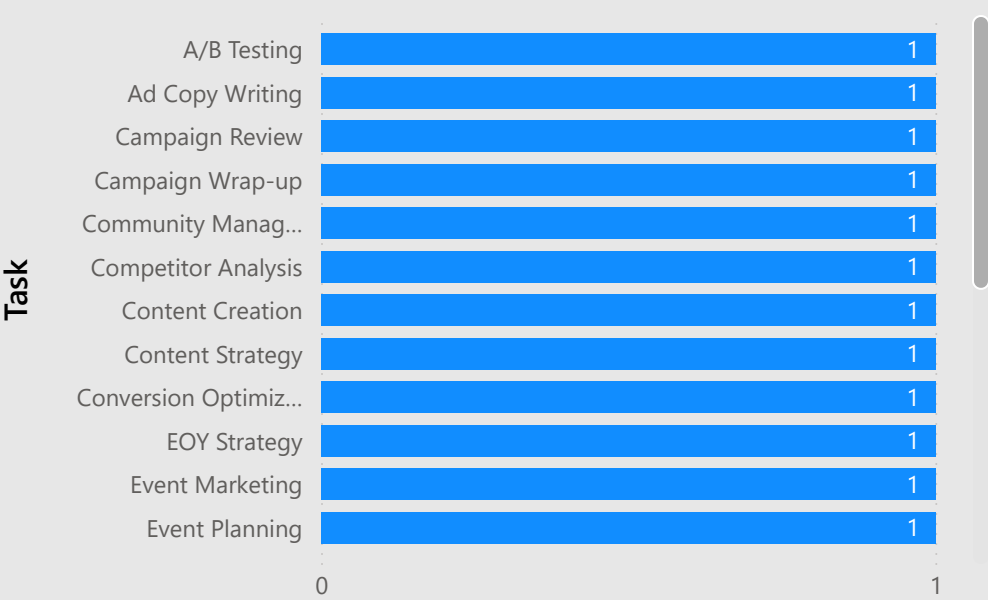
Status

Needs Improvement

Score Over Time



Tasks by Type



Recent Activity

Year	Quarter	Month	Day	Task	Sum of Hours	Sum of Score	Status
2025	Qtr 3	September	2	Social Media	2.00	76	Needs Improvement
2025	Qtr 3	September	3	Content Creation	4.00	81	On Track
2025	Qtr 3	September	4	Video Editing	5.00	84	On Track
2025	Qtr 3	September	5	Competitor Analysis	4.50	82	On Track
2025	Qtr 3	September	6	Webinar Setup	3.00	79	Needs Improvement
2025	Qtr 3	September	9	Influencer Campaign	4.50	83	On Track
2025	Qtr 3	September	10	Ad Copy Writing	3.50	80	On Track
2025	Qtr 3	September	11	Newsletter Design	2.50	78	Needs Improvement
2025	Qtr 3	September	12	Event Planning	6.00	82	On Track
2025	Qtr 3	September	13	Podcast Interview	2.00	80	On Track
2025	Qtr 3	September	16	Conversion Optimization	5.50	84	On Track
2025	Qtr 3	September	17	A/B Testing	4.50	81	On Track
2025	Qtr 3	September	18	Trade Show Prep	6.50	79	Needs Improvement
2025	Qtr 3	September	19	Graphic Design	4.00	83	On Track
Total					103.00	1968	



# DEPARTMENT ANALYSIS

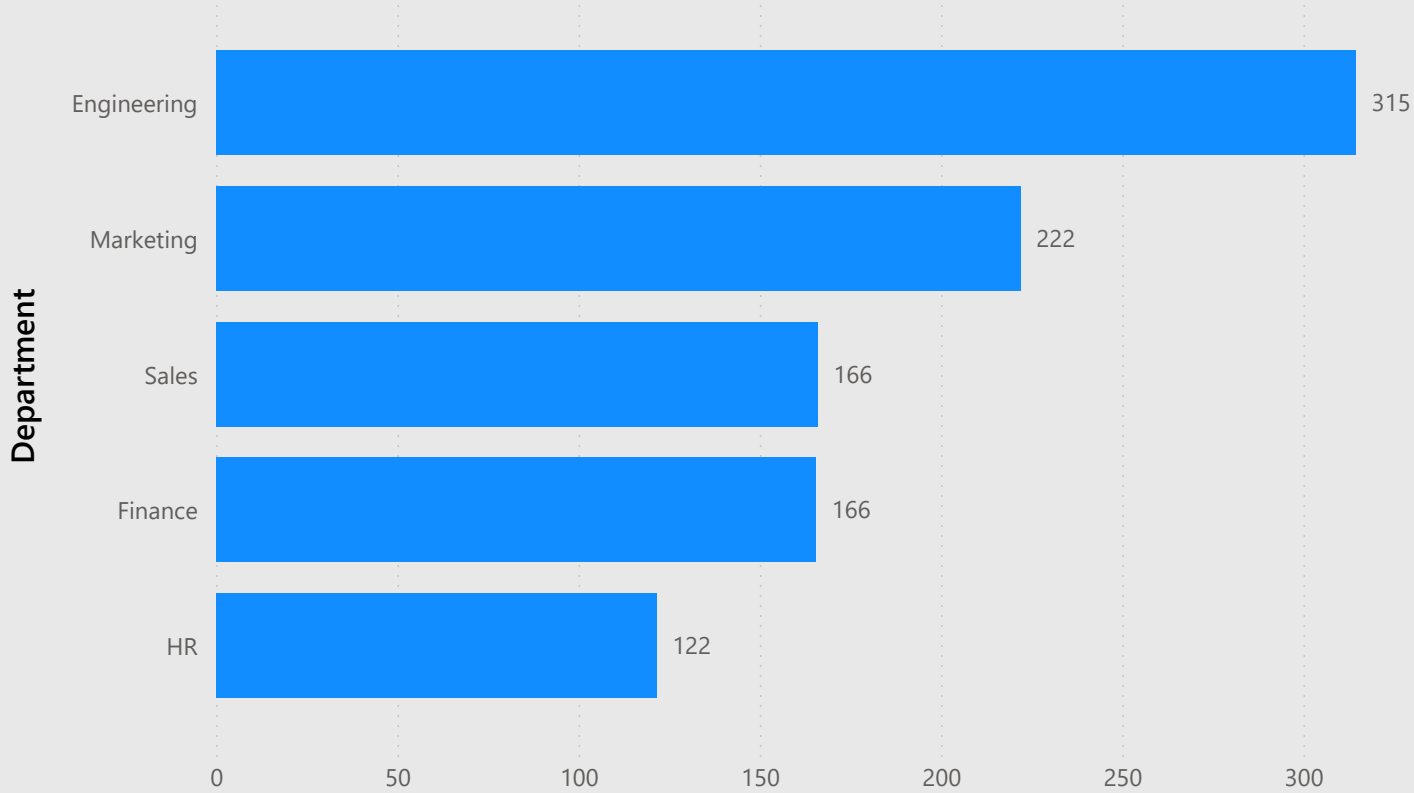
Department Slicer

Select all	HR
Engineering	Marketing
Finance	Sales

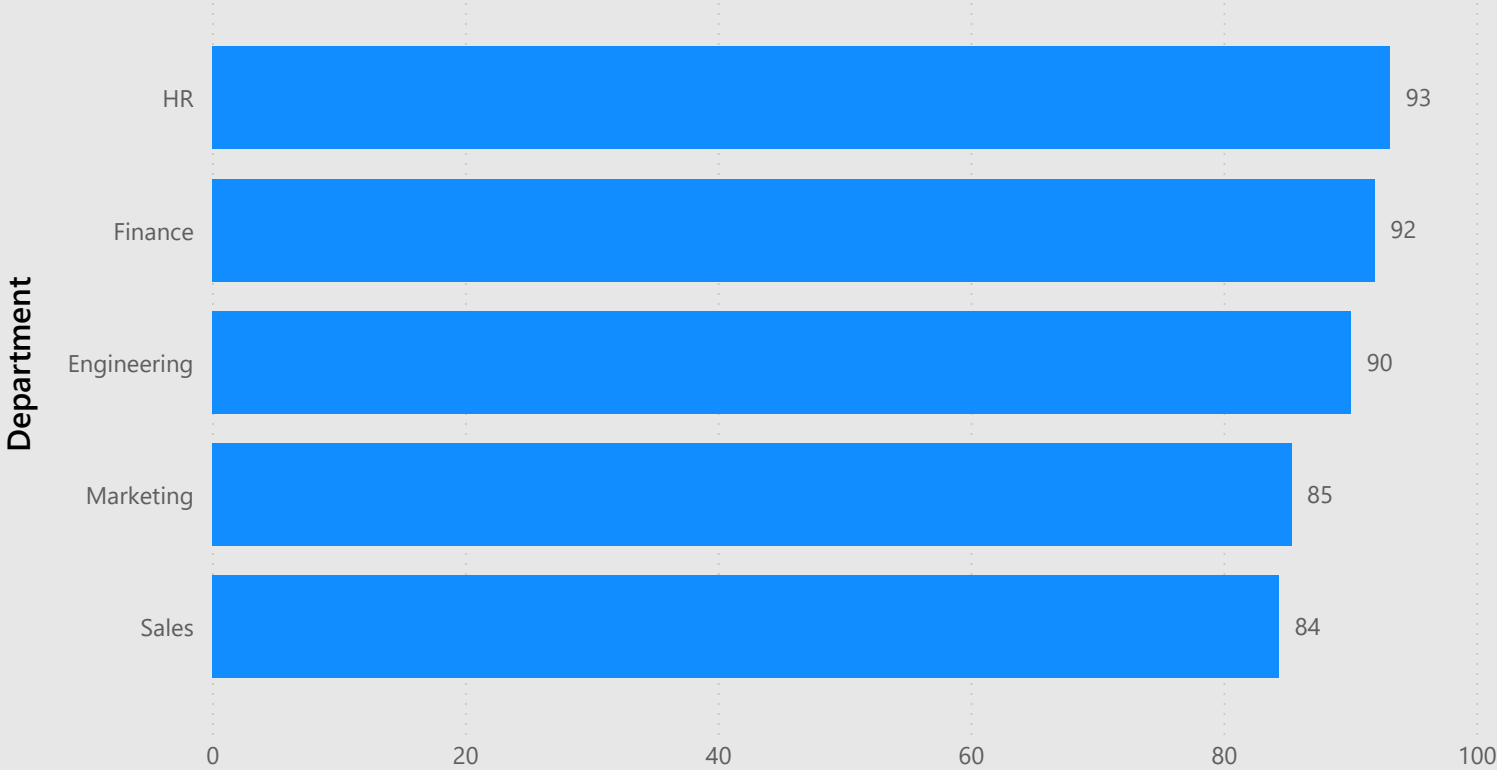
Performance by Department

Engineering	<div>Total Hours</div> <div>314.50</div>	<div>Average Score</div> <div>90.08</div>
Finance	<div>Total Hours</div> <div>165.50</div>	<div>Average Score</div> <div>91.96</div>
HR	<div>Total Hours</div> <div>121.50</div>	<div>Average Score</div> <div>93.17</div>

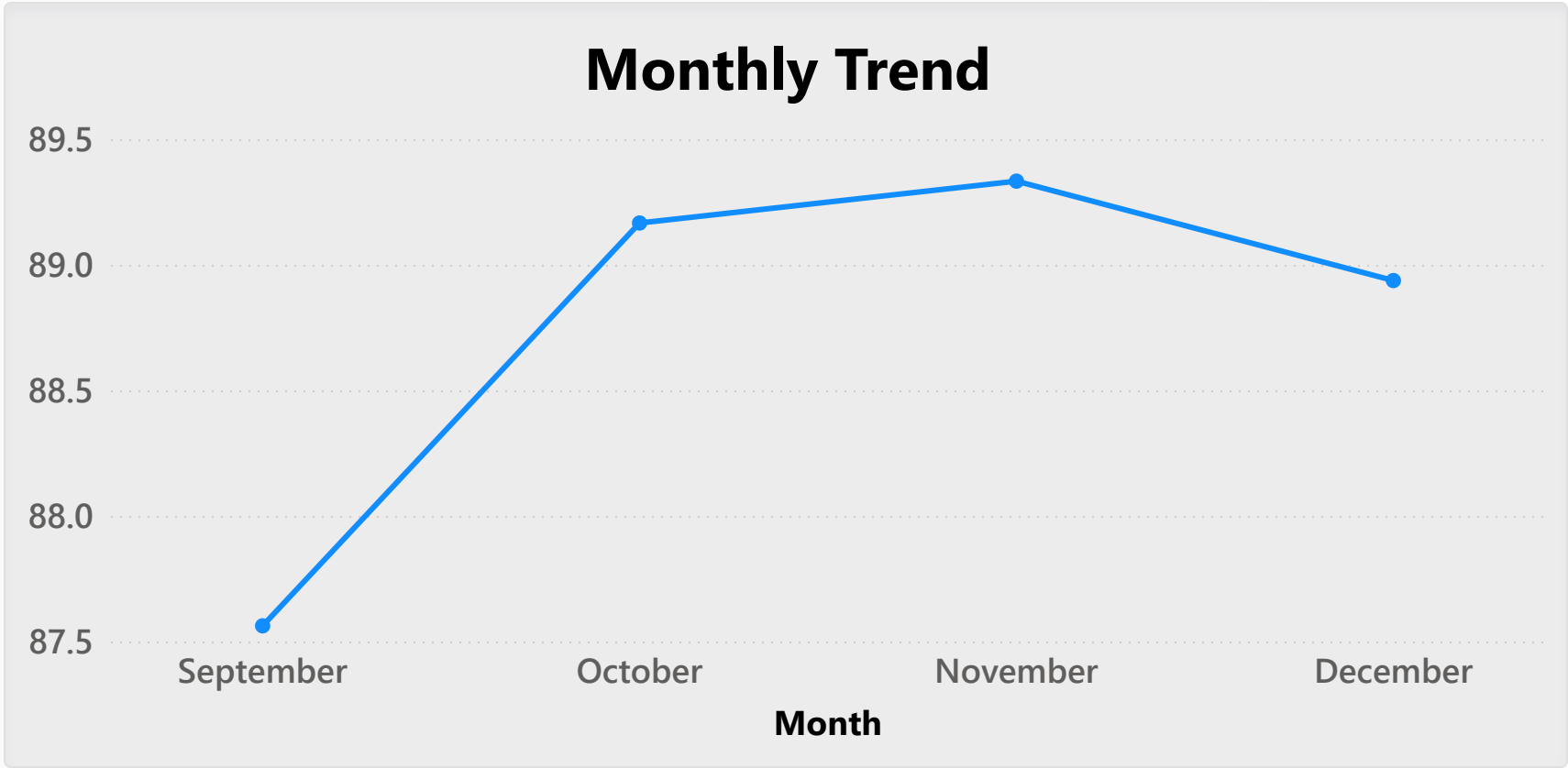
Total Hours by Department



Average Score by Department



# TRENDS & INSIGHTS



Department Filter		Employee Filter	
Select all		Select all	Frank Zhang
Engineering		Alice Chen	Grace Lee
Finance		Bob Martinez	Henry Park
HR		Carol Kim	
Marketing		David Liu	
Sales		Emma Watson	

