

1. Menu Bar at the top (Will be a burger Menu Icon on Mobile)

2. Logo and an image of a drystone wall which has being completed by Nick Dry Stone walling.

2.1.1 The logo colors will be inverted, (White image, black background)
2.1.2 The logo will direct the user to the companies FB Page when clicked on

2.2.1 The image may have a grey opaque screen over it if the image is too bright.
2.2.2 Text "Build A Wall, Build It Strong, Build It Tall" to be put over the image

Note: The Menu, Logo/Image should take up 1/3 of the height of the screen

3.1 "What Can We Help you with?" section. Include a contact number

3.2 "Why Choose Us?" text. Contains information about when the company started and it capabilities

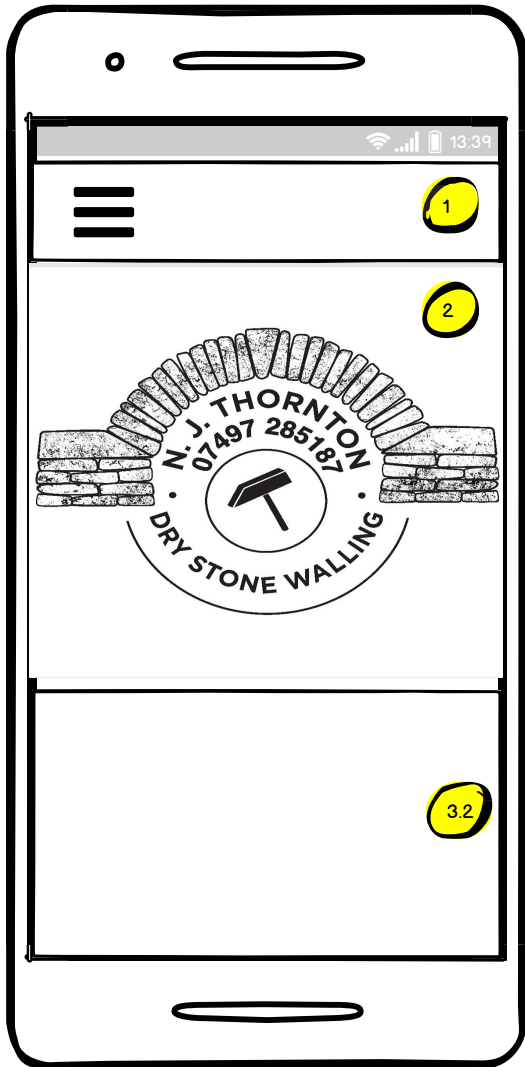
3.3 Location Details

4. Footer Element

4.1 Some text along the lines of "No wall to big or small, get in touch"

4.2 Opening Hours

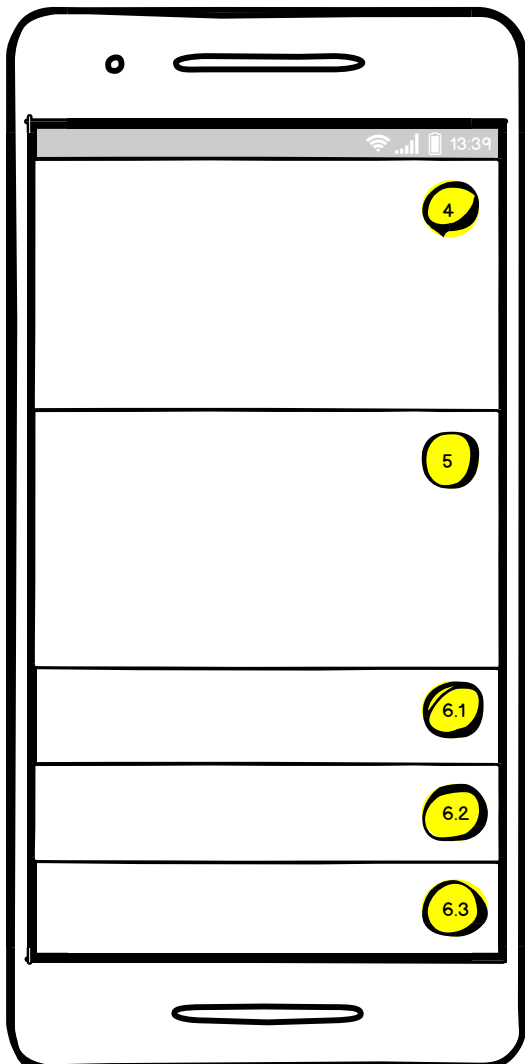
4.3 Social Media Links/Contact Details



1. menu will be displayed as an expandable/collapsible menu where the button will expand down the page. A contact number will also be displayed on the bar when the menu is collapsed

2. Company Logo. Image displayed to the right of the logo on desktop will be hidden in mobile view to save space

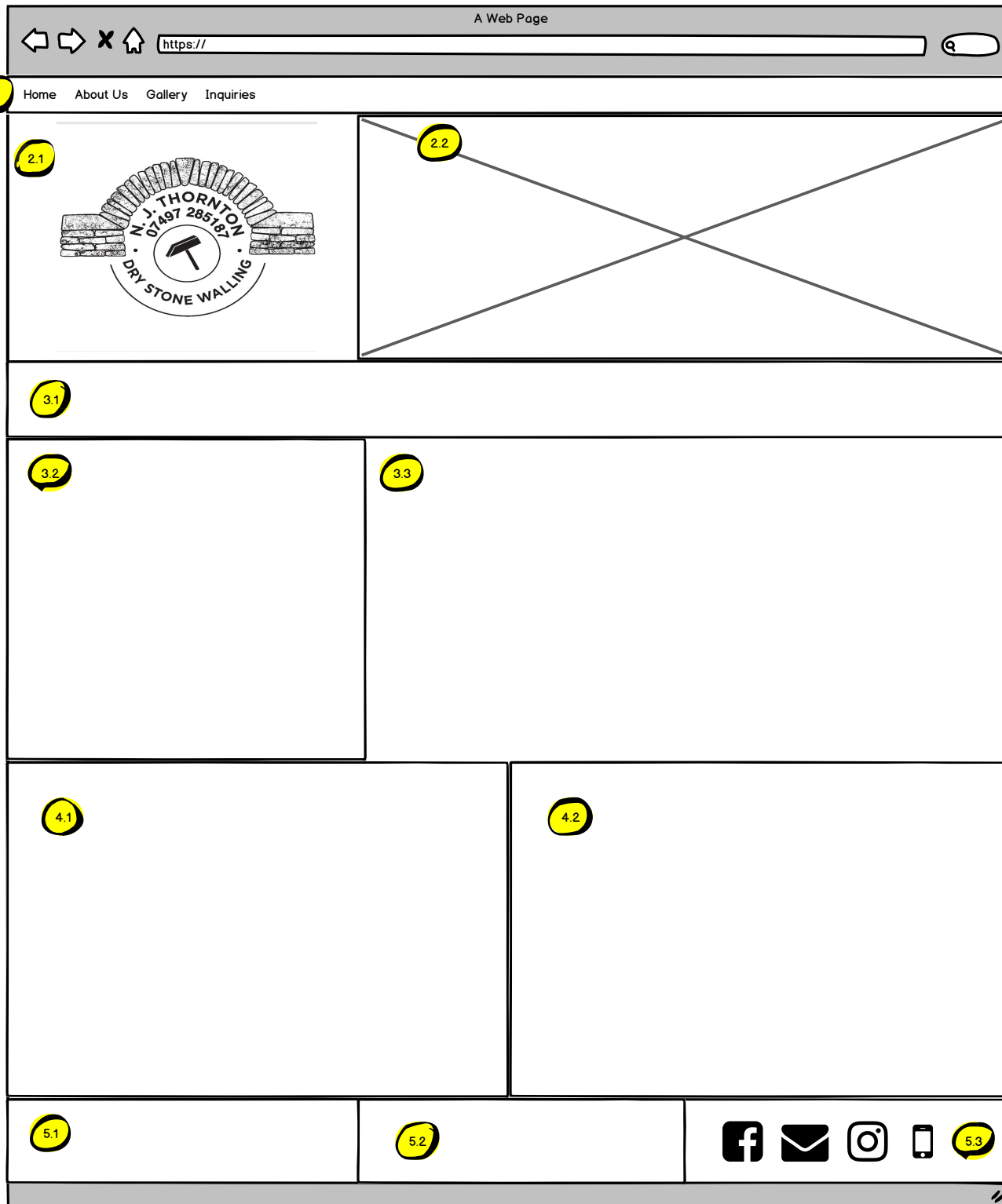
3.2 "What Can We Help you with?" section. Include a contact number



4. "Why Choose Us?" text. Contains information about when the company started and its capabilities

5. Location Details

6. the footer details from the desktop version, but the 3 sections are displayed vertically instead of horizontally



1. Menu Bar at the top (Will be a burger Menu Icon on Mobile)

2. Logo and an image of a drystone wall which has being completed by Nick Dry Stone walling.

2.1.1 The logo colors will be inverted, (White image, black background)

2.1.2 The logo will direct the user to the companies FB Page when clicked on

2.2.1 The image may have a grey opaque screen over it if the image is too bright.

2.2.2 Text "Build A Wall, Build It Strong, Build It Tall" to be put over the image

Note: The Menu, Logo/Image should take up 1/3 of the height of the screen

3.1 About Us Header

3.2 Section to talk about Dry Stone Walling Association - Tell the user that this company is a member of this well respected association and it hold up to its standards.

3.3 History of the company

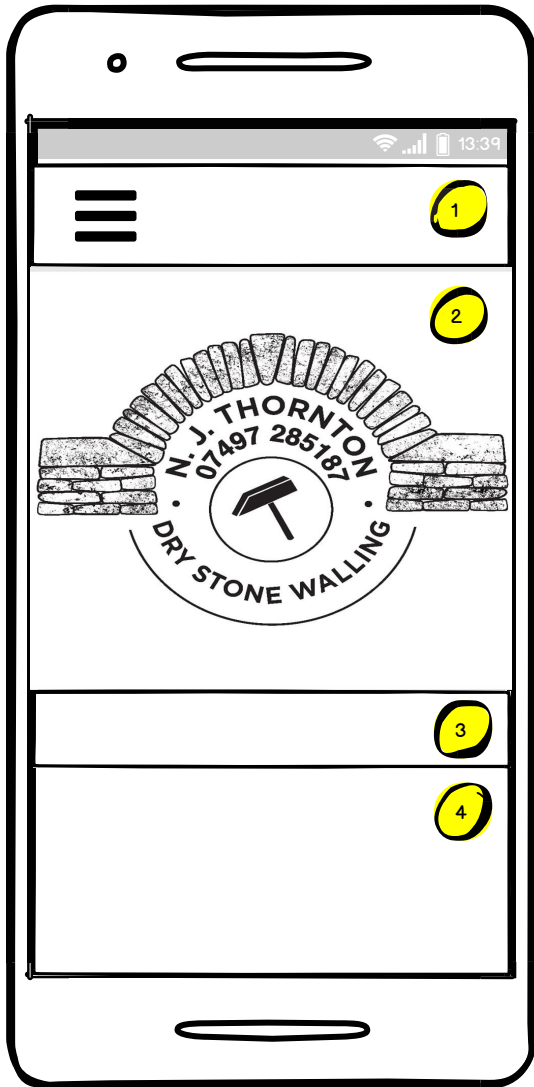
4. " section to show the speciality styling of wall the company specializes in. (Tradition & Garden)

5. Footer Element

5.1 Some text along the lines of "No wall to big or small, get in touch"

5.2 Opening Hours

5.3 Social Media Links/Contact Details/DWSA logo and state membership

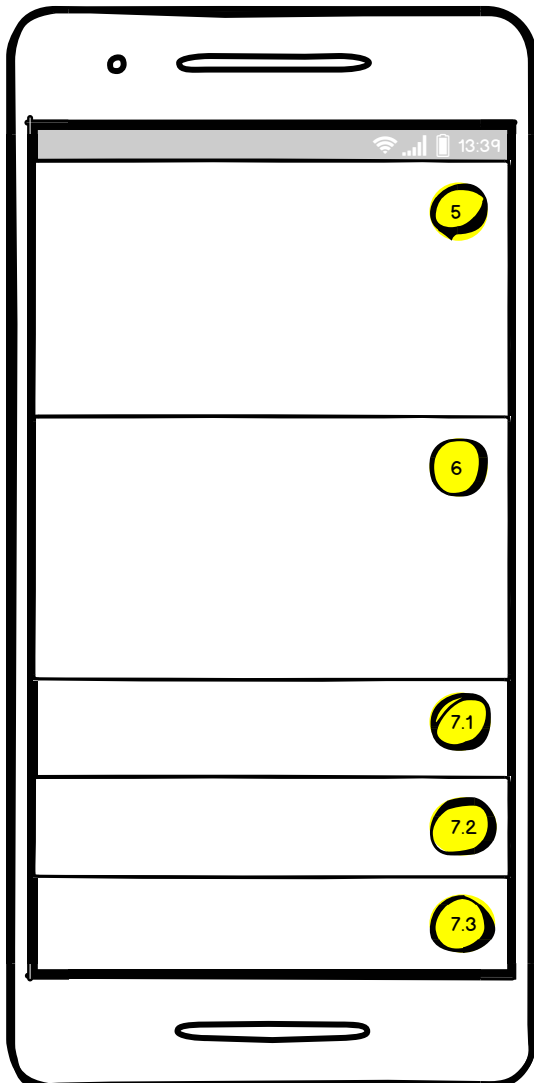


1. menu will be displayed as an expandable/collapsible menu where the button will expand down the page. A contact number will also be displayed on the bar when the menu is collapsed

2. Company Logo. Image displayed to the right of the logo on desktop will be hidden in mobile view to save space

About Us Header

4. History of the company

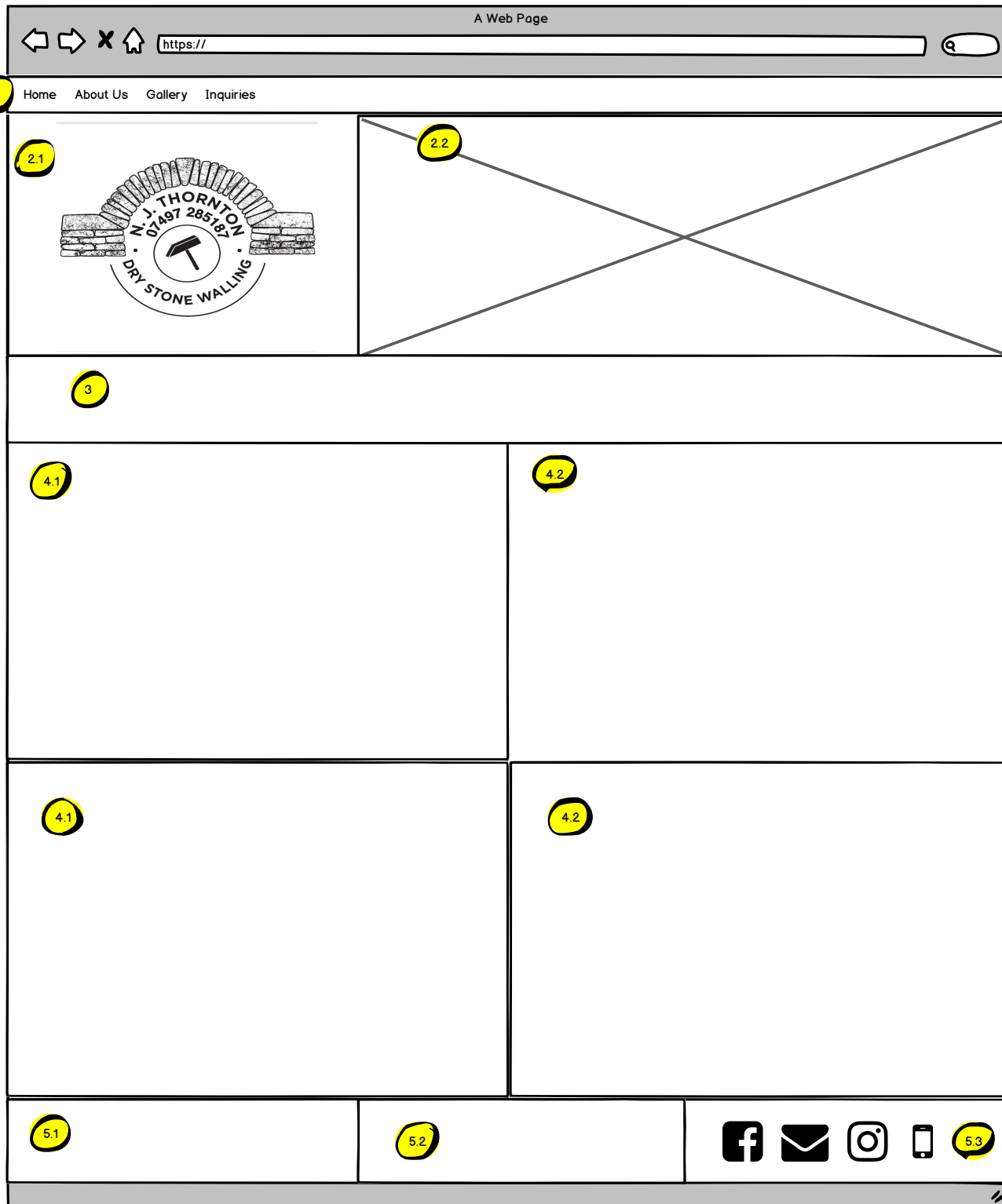


5/6 - Section to tell the user what the company specializes in

5. Traditional wall details

6. Garden wall details

7. the footer details from the desktop version, but the 3 sections are displayed vertically instead of horizontally



1. Menu Bar at the top (Will be a burger Menu Icon on Mobile)

2. Logo and an image of a drystone wall which has being completed by Nick Dry Stone walling.

2.1.1 The logo colors will be inverted, (White image, black background)

2.1.2 The logo will direct the user to the companies FB Page when clicked on

2.2.1 The image may have a grey opaque screen over it if the image is too bright.

2.2.2 Text "Build A Wall, Build It Strong, Build It Tall" to be put over the image

Note: The Menu, Logo/Image should take up 1/3 of the height of the screen

3 Gallery Header

4.1 Section to talk about the image on the right - Details including date of the job and type of wall

4.2 Image of drystone wall

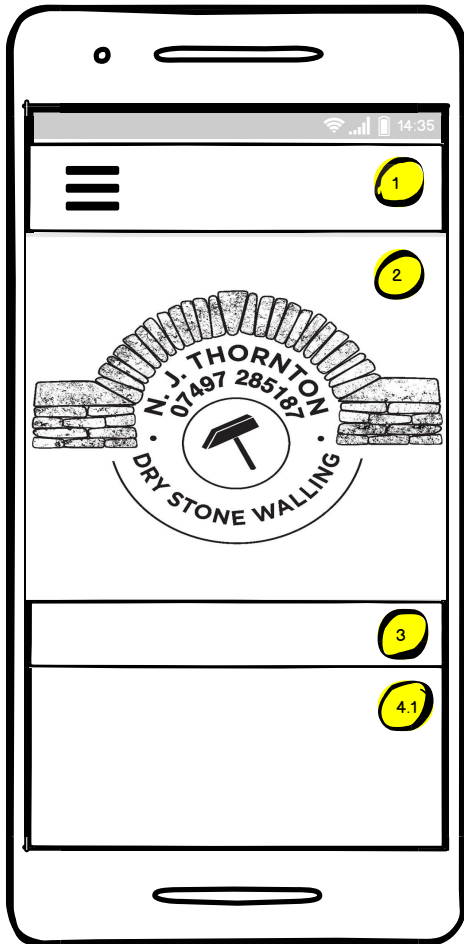
4. - These sections will be repeated. The number of times this is repeated will depend on how many images I can get.

5. Footer Element

5.1 Some text along the lines of "No wall to big or small, get in touch"

5.2 Opening Hours

5.3 Social Media Links/Contact Details/DWSA logo and state membership



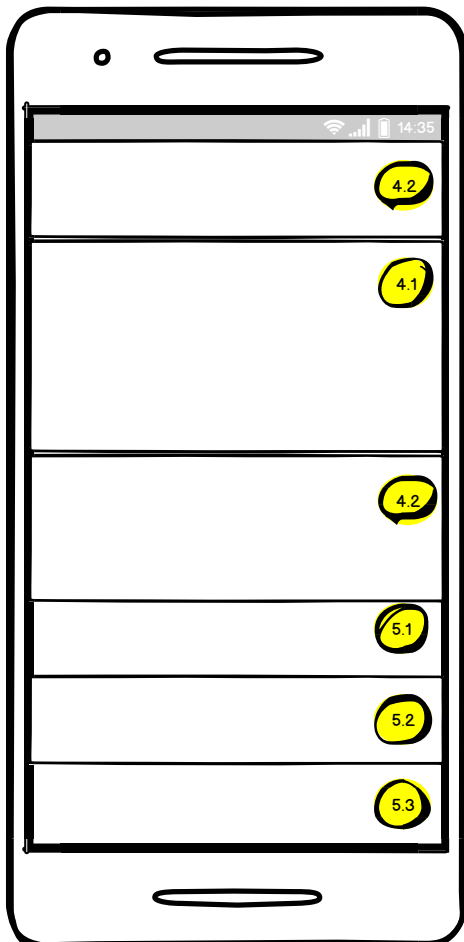
1. menu will be displayed as an expandable/collapsible menu where the button will expand down the page. A contact number will also be displayed on the bar when the menu is collapsed

2. Company Logo. Image displayed to the right of the logo on desktop will be hidden in mobile view to save space

Gallery Header

4.1 Section to talk about the image on the right - Details including date of the job and type of wall
4.2 Image of drystone wall


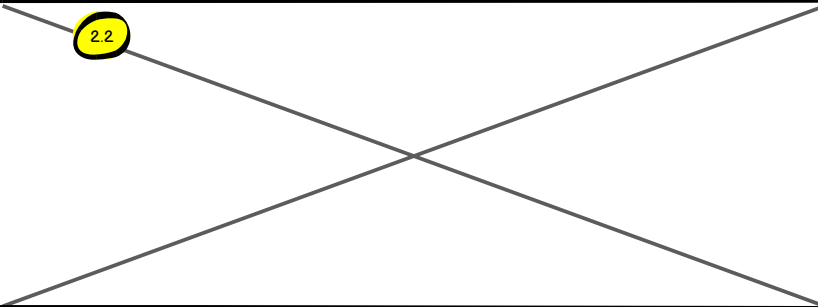
4. - These sections will be repeated. The number of times this is repeated will depend on how many images I can get



5. the footer details from the desktop version, but the 3 sections are displayed vertically instead of horizontally


A Web Page
https://

1
Home About Us Gallery Inquiries

2.1

2.2


3

4.1
4.2
4.3
4.4
4.5

5.1
5.2
5.3


1. Menu Bar at the top (Will be a burger Menu Icon on Mobile)

2. Logo and an image of a drystone wall which has being completed by Nick Dry Stone walling.

2.1.1 The logo colors will be inverted, (White image, black background)

2.1.2 The logo will direct the user to the companies FB Page when clicked on

2.2.1 The image may have a grey opaque screen over it if the image is too bright

2.2.2 Text "Build A Wall, Build It Strong, Build It Tall" to be put over the image

Note: The Menu, Logo/Image should take up 1/3 of the height of the screen

3 Inquiries Header and text below telling the user they are free to call and discuss any projects

4 Above each of the input fields will be a header (Name, Email, Contact Number Inquiry Description) These are also mandatory fields

4.1 Name input field

4.2 Email input field

4.3 Contact number input field

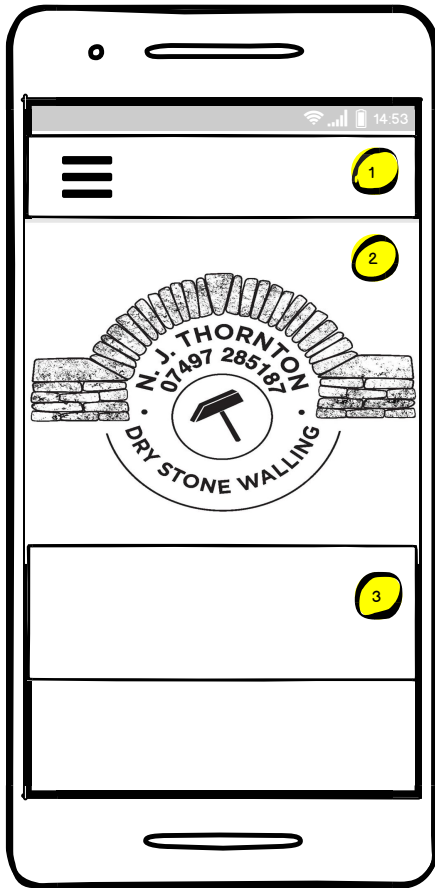
4.4 Inquiry Description Fields

5. Footer Element

5.1 Some text along the lines of "No wall to big or small, get in touch"

5.2 Opening Hours


5.3 Social Media Links/Contact Details/DWSA logo and state membership



1. menu will be displayed as an expandable/collapsible menu where the button will expand down the page. A contact number will also be displayed on the bar when the menu is collapsed

2. Company Logo. Image displayed to the right of the logo on desktop will be hidden in mobile view to save space

3. Inquiries Header and text below telling the user they are free to call and discuss any projects



4. Above each of the input fields will be a header (Name, Email, Contact Number Inquiry Description) These are also mandatory fields

4.1 Name input field

4.2 Email input field

4.3 Contact number input field

4.4 Inquiry Description Fields

5. the footer details from the desktop version, but the 3 sections are displayed vertically instead of horizontally