



NEHA AJAY JADHAV

4014

Count of Customer ID

REGION: All

- ☐ England
- ☐ Northern Ireland
- ☐ Scotland
- ☐ Wales

AGE RANGES

- ☐ 15-25
- ☐ 26-35
- ☐ 36-45
- ☐ 46-55
- ☐ 56-65

JOB CLASSIFICATION

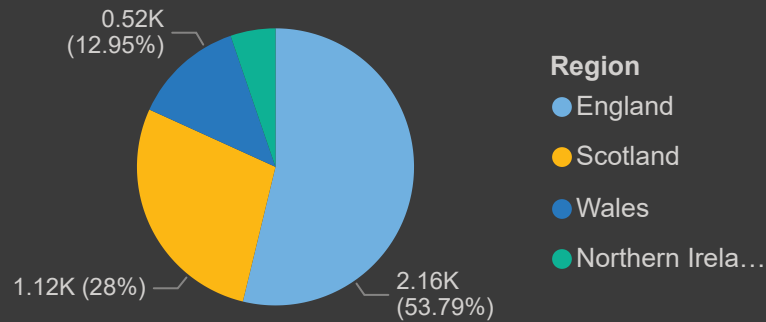
- ☐ Blue Collar
- ☐ Other
- ☐ White Collar

BALANCE

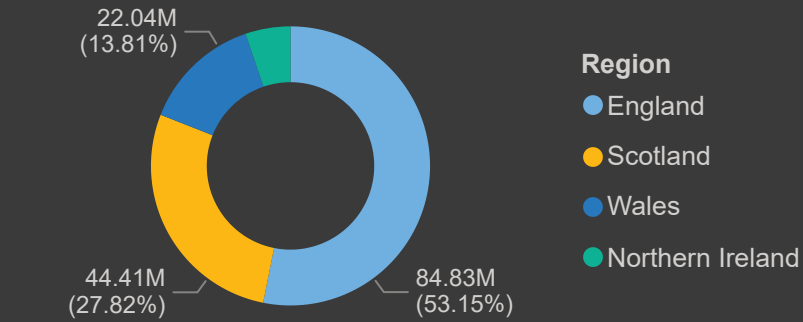
11.52 1,83,467.70



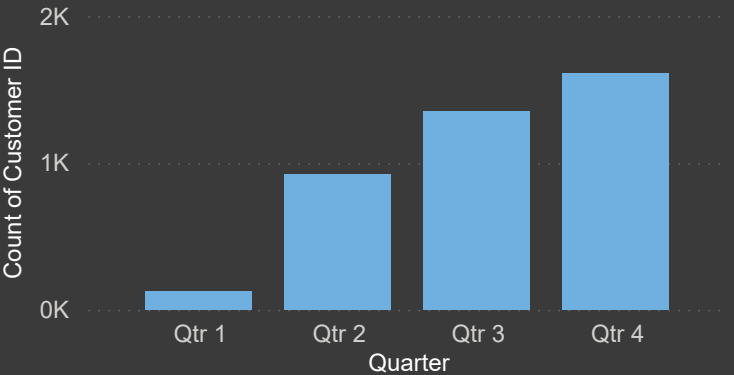
Count of Customer ID by Region



Sum of Balance by Region

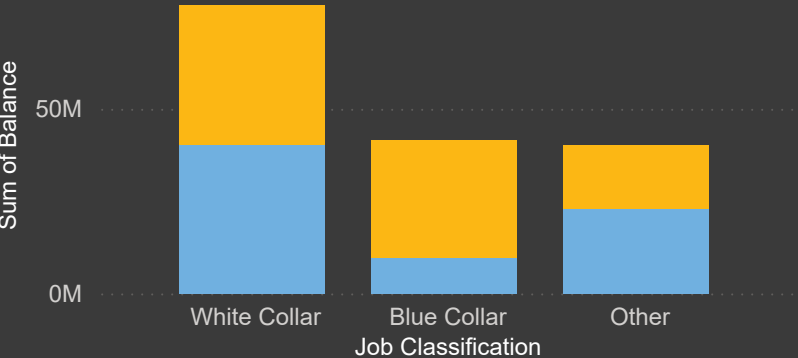


Count of Customer ID by Quarter



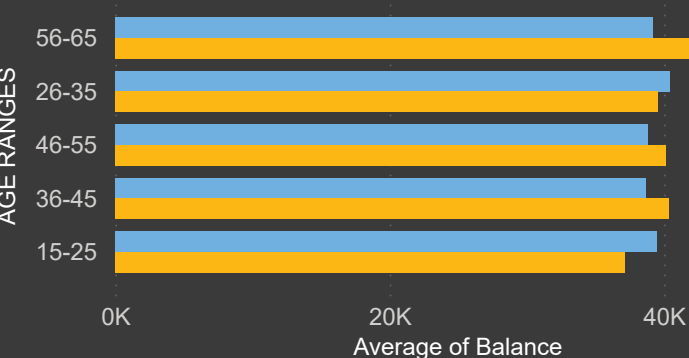
Sum of Balance by Job Classification and Gender

Gender Female Male

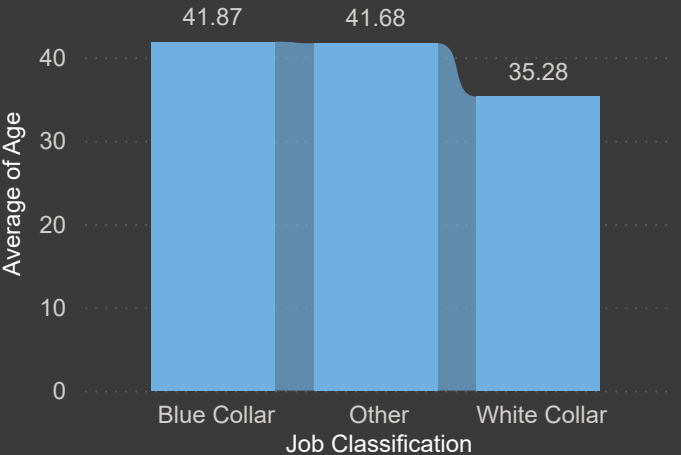


Average of Balance by AGE RANGES and Gender

Gender Female Male



Average of Age by Job Classification



Build visuals with your data

Select or drag fields from the **Data** pane onto the report canvas.

