

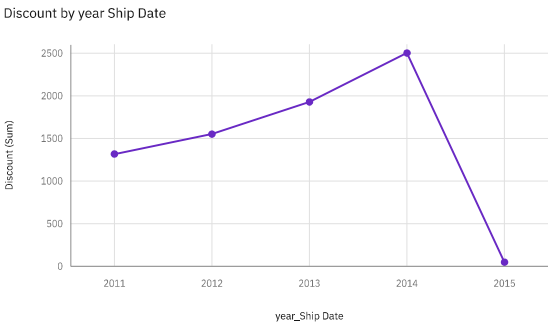


<div>Sales</div> <div>12.6M</div> <div>Sales</div>	<div>Product ID</div> <div>10.3K</div> <div>Product ID</div>
<div>Profit</div> <div>1.47M</div> <div>Profit</div>	<div>Country</div> <div>147</div> <div>Country</div>



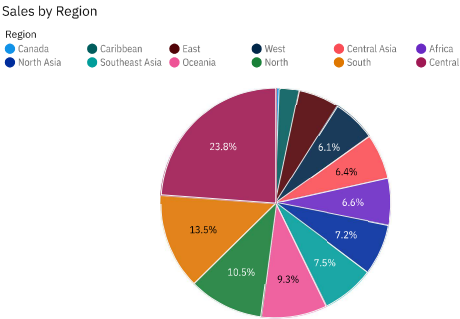
DISCOUNT BY YEAR SHIP DATE

- here discount is calculated by ship date
- the sum of diacount is 7500
- discount is more unusual when yearship date is 2015 and 14



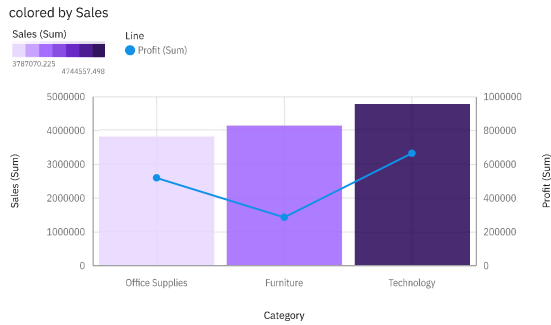
SALES BY

- here sales are calculated by regions
- the sum of sales is nearly 12m
- sales are usually high in cen



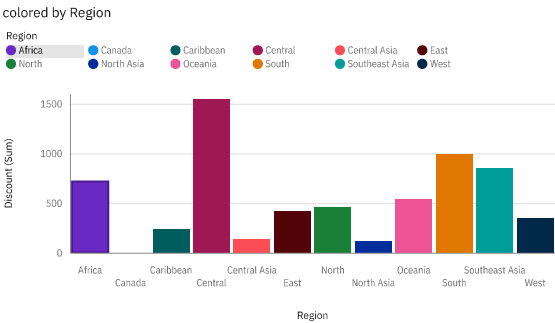
PROFIT AND SALES FOR CATEGORY

- here profit and sales are calculated for category
- the sum of sales is almost 13m
- the sum of profit is almost 1.5 m



DISCOUNT BY REGION

- here discount is calculated by region
- discount is unusually high in central
- the sum of discount is nearly 6500



SHIPPING COST

- here shipping cost is calculated by yearship date
- the sum of shipping cost is nearly 1.4m
- shipping cost is unusually high when yearship date is 2015 and 14

