

shopnest
— LOGISTICS —



- Rating Distribution
- Bottom 18 Product Categories
- Top 10 product categories
- State wise sales
- Product wise profit margin



- On time and late deliveries
- Monthly comparison between delivery status
- Payments Method
- Active sellers



Dec 16, 2024

SALES DASHBOARD

99.4K

Total Orders

17.1M

Total Sales

4.1

Average Review

Rating

1 5

Customer State

All

Product Na...

All

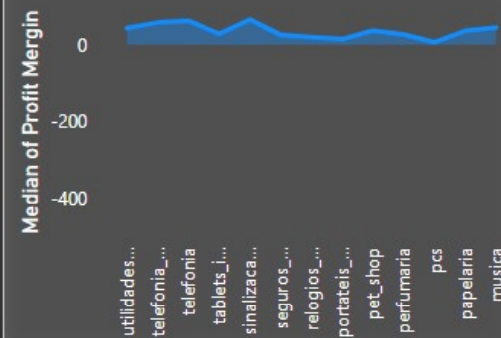
Rating Distribution



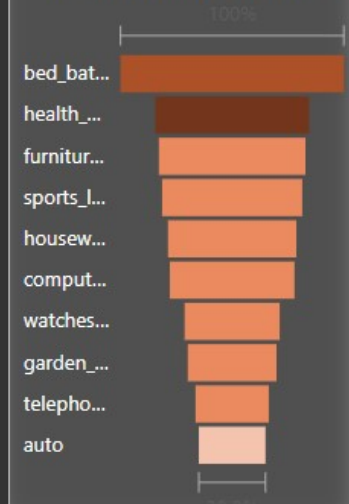
RatingCategory

- Excellent
- Very Good
- Very Bad
- Good
- Bad

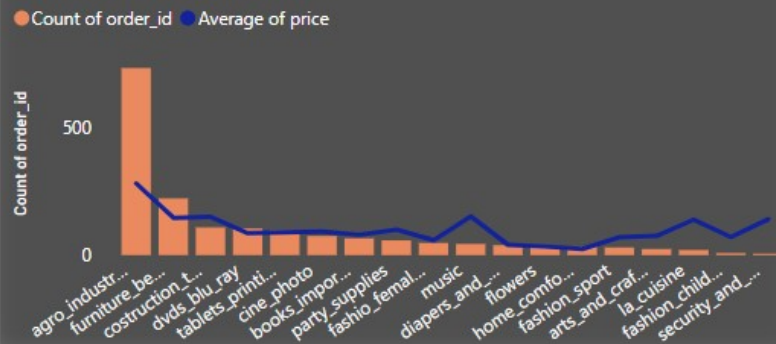
Product Category wise Profit Margin



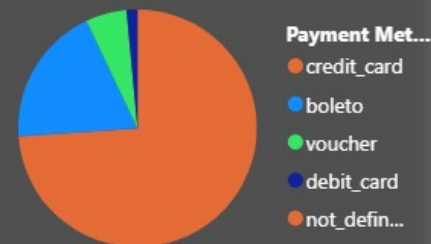
Top 10 product categories.



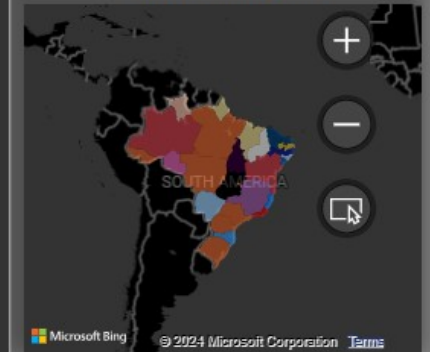
Bottom 18 Product Categories



Count of order_id by Payment Method



State-wise Sales



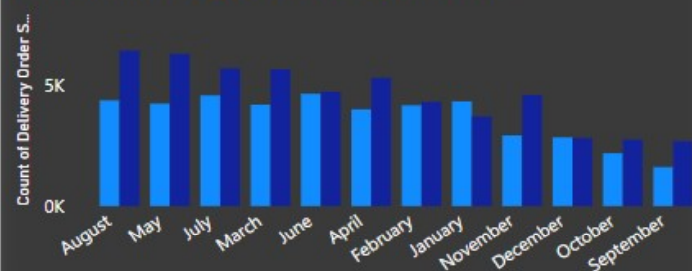
April	December	January	June	May	October
August	February	July	March	November	September

2016

2018

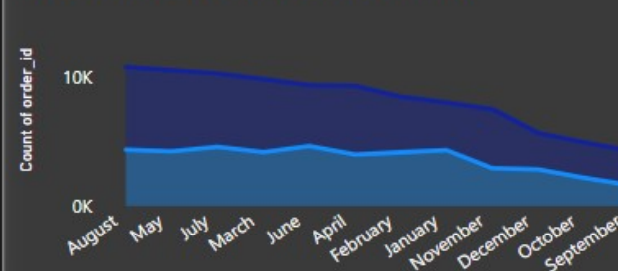
On time and Late deliveries

Delivery Order Stat... ● Delayed delivery ● Delivery in time



Monthly comparison between Delivery status

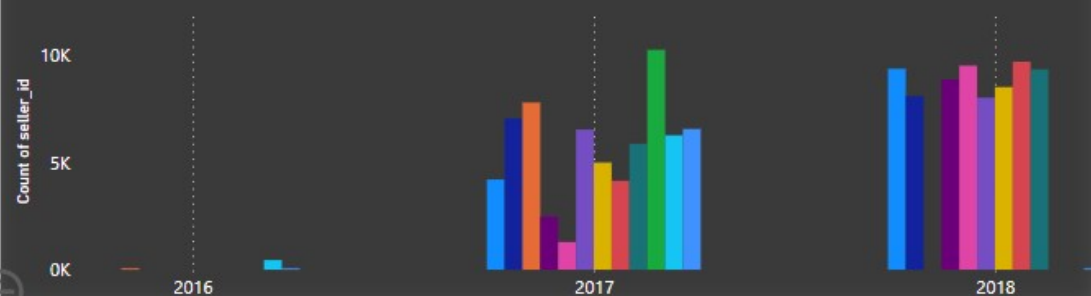
Delivery Order S... ● Delayed delivery ● Delivery in time



seller_city	seller_id
4482255	ceb7b4fb94047
abadia de goias	c8143b3069f0c
afonso claudio	2f4b9d112bfa8
aguas claras df	3a52d63a8f908
alambari	717b78b0950edc

Total number of the active sellers by Yearly & Monthly

MonthName ● April ● August ● December ● February ● January ● July ● June ● March ● May ● November ● October



Monthly Payments made by the customers using credit card

Year ● 2016 ● 2017 ● 2018

