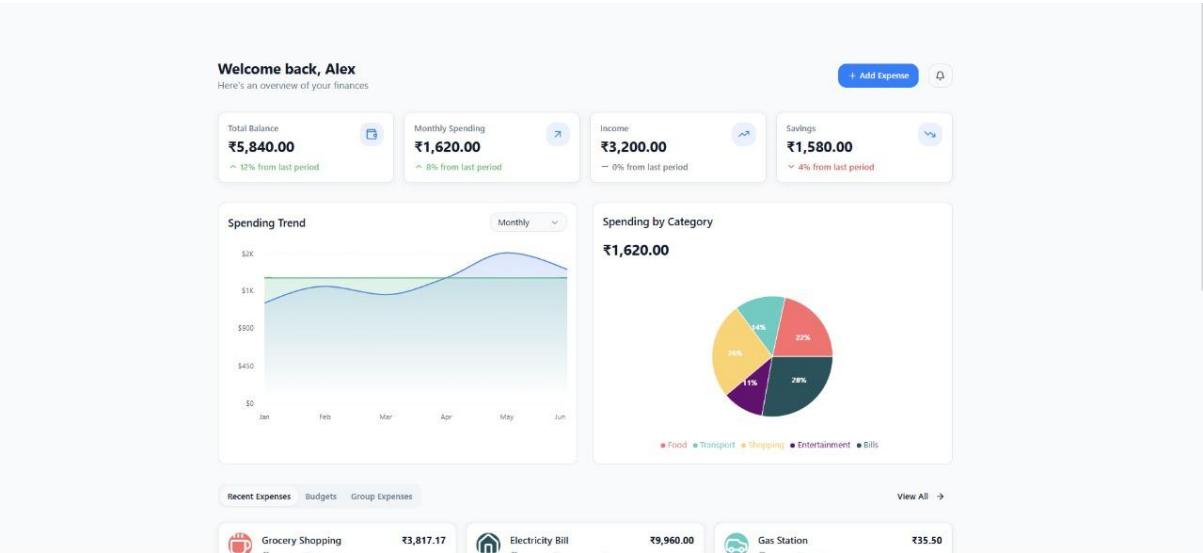


Hackthon Outputs :

SmartBudget

Dashboard



Create group (existing only users add in group)

The 'Create Group Expense' modal is designed to help users create a new group expense and split it among members. It includes fields for category, name, description, amount, and date, as well as a list of available users to add to the group.

Create Group Expense
Create a new group expense and split it among members.

Category: Trip

Name: Weekend Trip to Goa

Description: Hotel booking and activities

Amount (₹): ₹ 12000

Date: April 4th, 2025

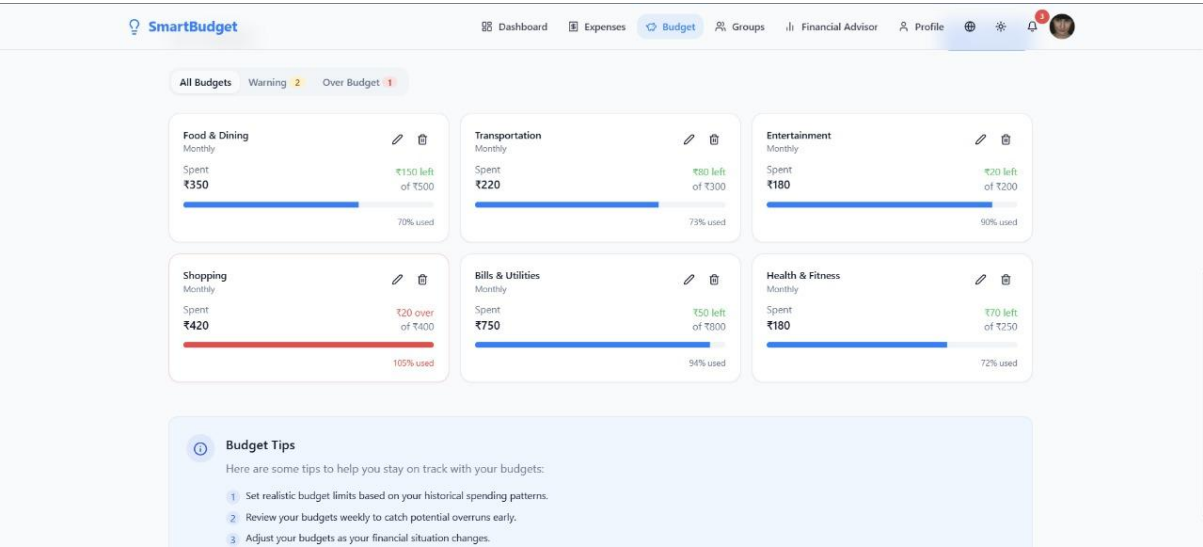
Members: Priya Sharma, Rahul Patel

Available Users:

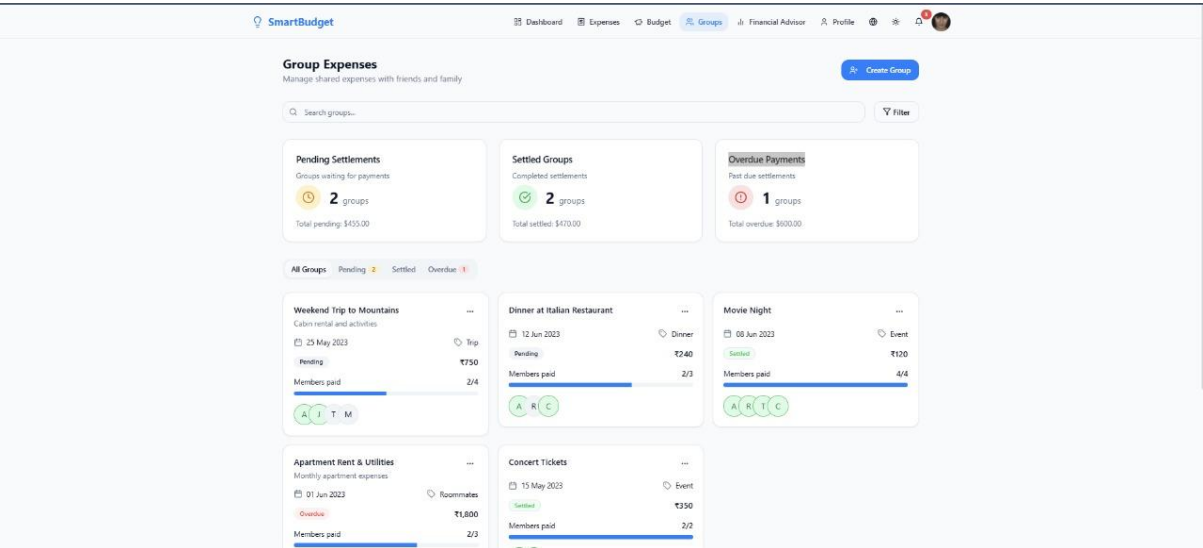
- Priya Sharma (priya@example.com)
- Rahul Patel (rahul@example.com)
- Ananya Singh

Create Group

Budget



All Groups



Smart tools Future scope(OSR)

Profile with translator (Parents who not able to understand English)

[illegible]

Real time stock analysis

The screenshot displays the 'Account Settings' page of the SmartBudget app. The top navigation bar includes links to Dashboard, Expenses, Budget, Groups, Financial Advisor, and Profile. The 'Account Settings' section on the left includes a profile card for Shinde Rudrani Sadashiv and a list of settings: Profile Information, Preferences, Notification Settings, Security Settings, Group Statistics, and Investment Dashboard. The main content area is titled 'Stock Market Dashboard' and features a 'Watchlist' tab. It shows a table of stock data with columns for Symbol, Name, Price (INR), and Change. The table lists Reliance, TCS, HDFC, and INFY. Below the table, there are 'Popular Stocks' with their respective price changes.

SYMBOL	NAME	PRICE (INR)	CHANGE
RELIANCE	Reliance Industries	₹2,850.75	↑ +34.23 (+1.21%)
TCS	Tata Consultancy Services	₹3,624.5	↓ -12.75 (-0.35%)
HDFC	HDFC Bank	₹1,675.25	↑ +22.80 (+1.37%)
INFY	Infosys	₹1,549.9	↓ -8.30 (-0.53%)

Popular Stocks:

- BAUHHARTL: ↑ +0.97%
- HCLTECH: ↑ +2.88%
- WIPRO: ↓ -0.02%
- IT: ↑ +1.76%

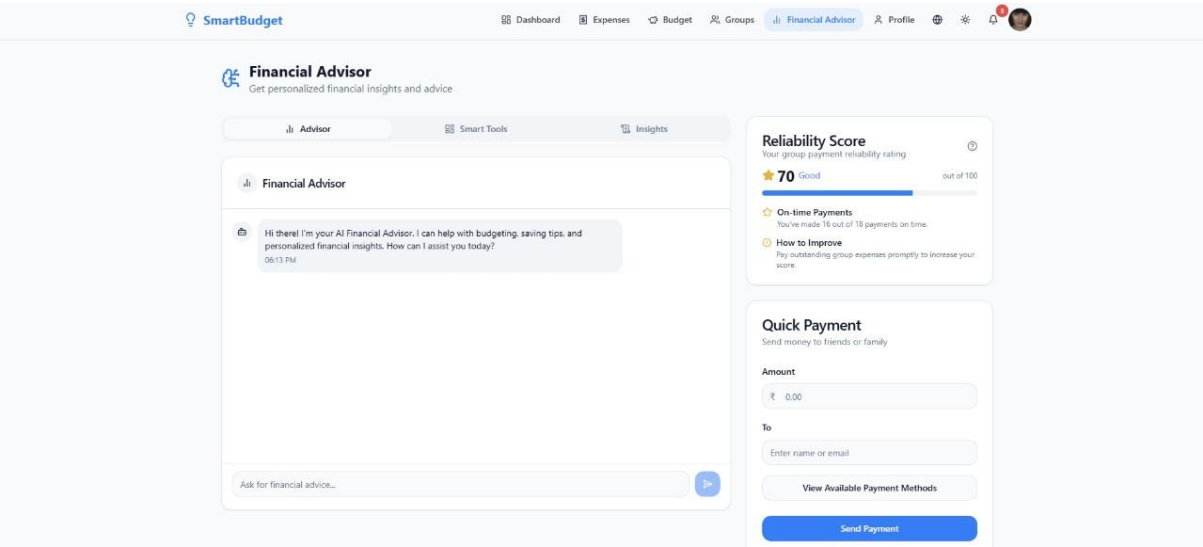
Notification

The screenshot displays the 'Profile Information' page of the SmartBudget app. The top navigation bar is the same as the previous screenshot. The 'Account Settings' section on the left is identical. The main content area is titled 'Profile Information' and includes a 'Profile Photo' section with 'Change Photo' and 'Remove' buttons. Below this are form fields for Full Name, Email Address, Phone Number, and Bio. A 'Save Changes' button is at the bottom. A 'Notifications' overlay is visible on the right side, showing three notifications: 'Welcome to SmartBudget', 'Budget Alert', and 'Payment Reminder'.

Notifications:

- Welcome to SmartBudget: Get started by adding your first expense or creating a budget. 8 minutes ago.
- Budget Alert: You've reached 80% of your Food budget for this month. 34 minutes ago.
- Payment Reminder: Aash has requested \$29 for Movie Nights. About 2 hours ago. Pay Now

Financial Advisor



Group Expense strategies

