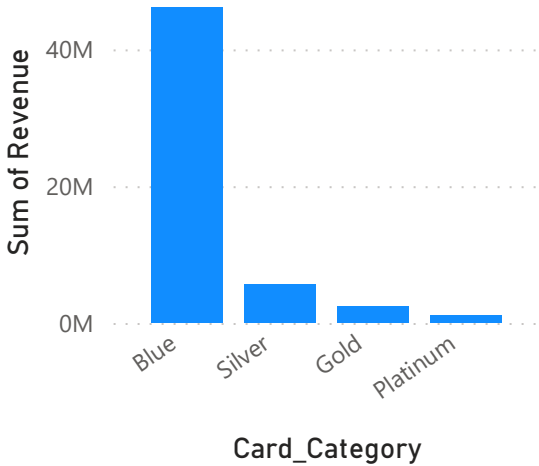
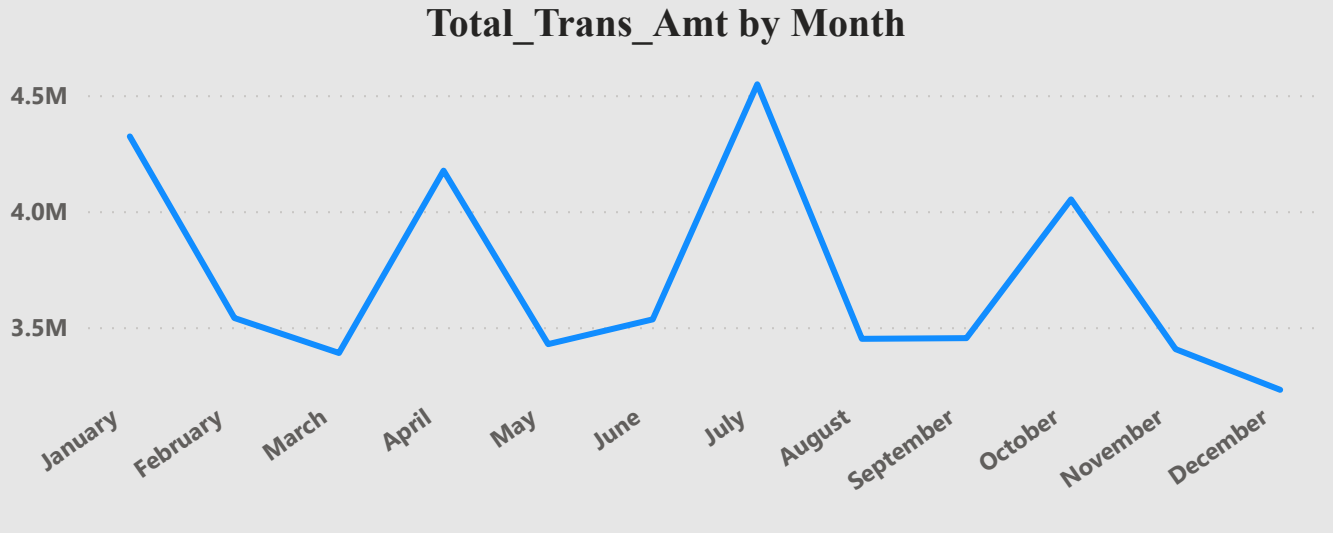


Sum of Revenue by Card_Category



Week_Num2	Current_Week_Revenue	Previous_Week_Revenue	WoW_Revenue
52	9,33,134.43	10,70,439.10	-12.8%
51	10,70,439.10	10,26,549.11	4.3%
50	10,26,549.11	9,80,152.37	4.7%
49	9,80,152.37	10,08,776.60	-2.8%
48	10,08,776.60	10,47,120.33	-3.7%
Total	9,33,134.43	10,70,439.10	-12.8%

Total_Trans_Amt by Month



Credit Card Transaction Report

Revenue

55M

Trans Amt

45M

Total Intrest

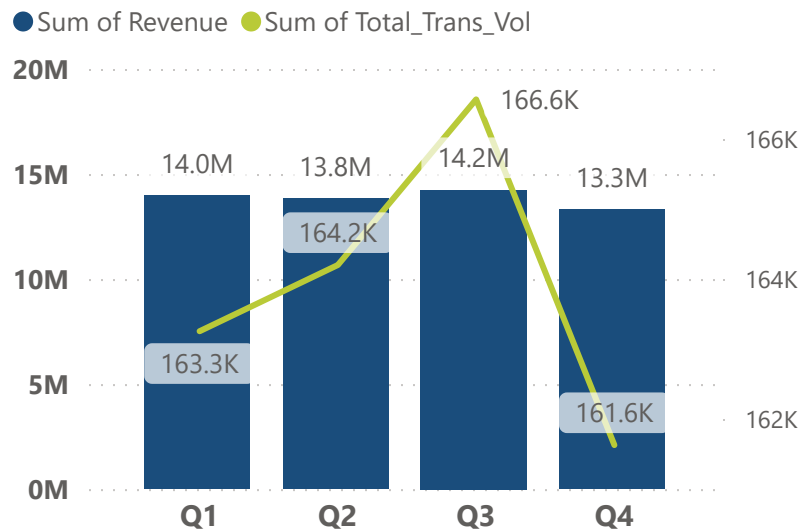
7.84M

Count

656K

Card_Category	Sum of Revenue	Sum of Total_Trans_Amt	Sum of
Blue	4,61,39,398	3,69,57,875	
Silver	55,86,332	45,86,746	
Gold	24,54,072	20,24,078	
Platinum	11,35,608	9,53,314	
Total	5,53,15,410	4,45,22,013	

QTR Revenue and Total Trans Count



Week_Start_Date

All

Q4

Q3

Q2

Q1

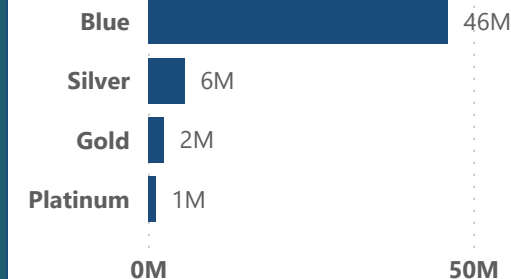
Silver

Blue

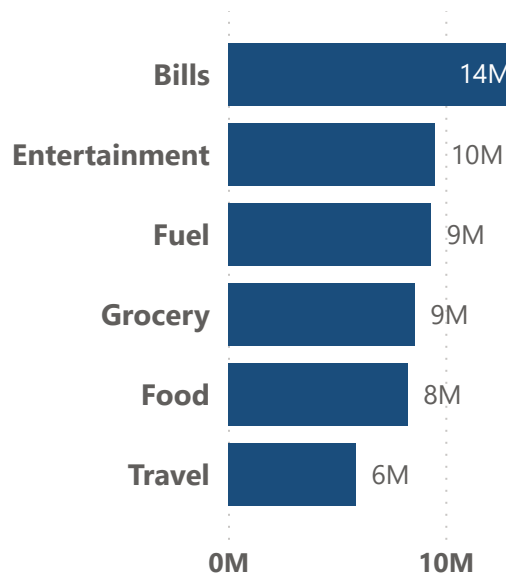
Gold

Platinum

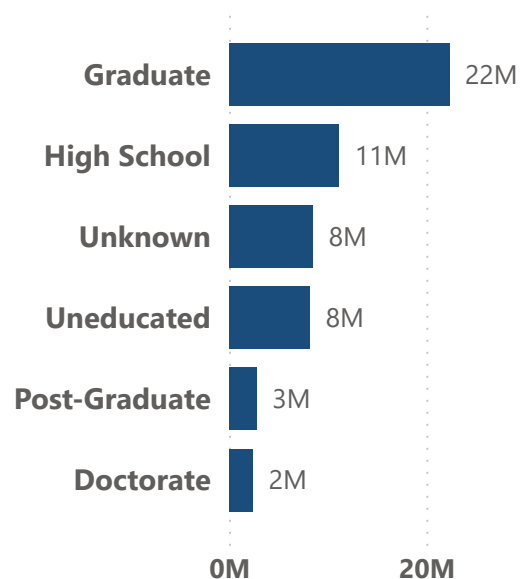
Customer Acq Cost



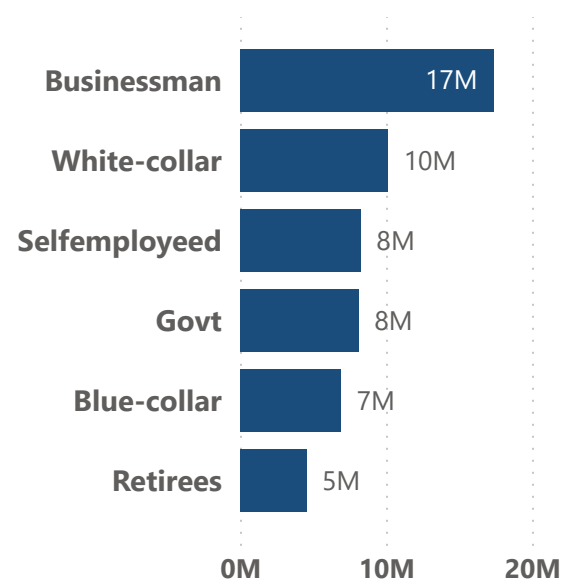
Revenue by Expenditure Type



Revenue by Education



Revenue by Customer Job



Revenue by Card Category

