



MOBILE SALES
DASHBOARD



Mobile Model

All

Brand

All

Payment Method

All

Total
data of
Mobile

Total_sales

474M



Total_Quantity

12K

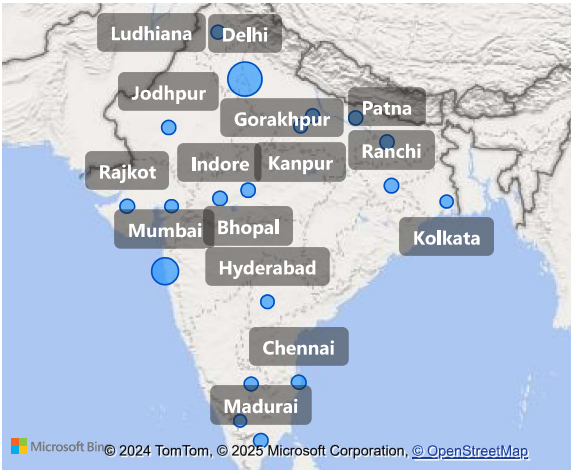


Transaction

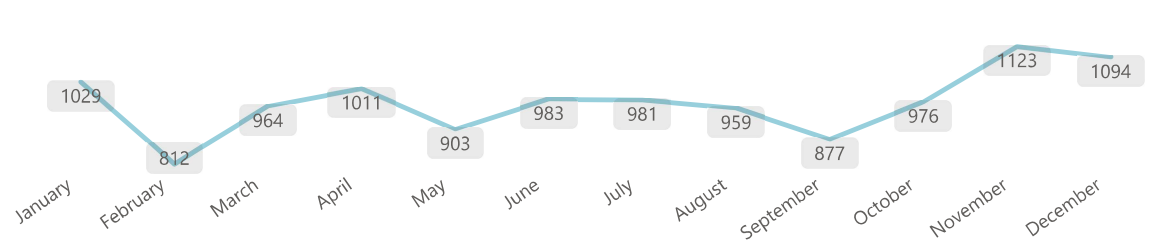
2K



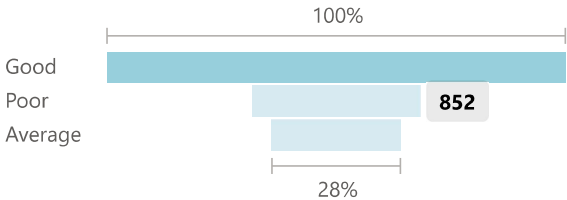
Total_sales by City



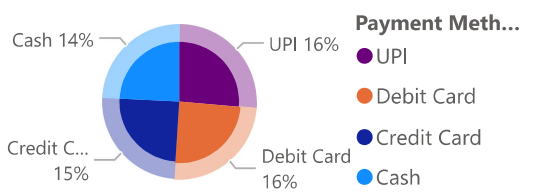
Total_Quantity by Month



Customer Ratings by Rating status

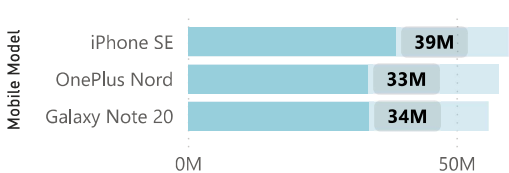


Transaction by Payment Method



Brand	Total_sales	Transaction	Total_Quantity
Apple	99455056	473	2385
OnePlus	94439810	467	2326
Samsung	101710614	479	2475
Vivo	88865903	461	2286
Xiaomi	89699268	451	2240
Total	474170650	2331	11712

Total_sales by Mobile Model



Total_sales by Day Name

