

# Uber





# Uber

Premier Sedan



**Completed**

Ride which  
Completed  
Successfully



**Cancelled**

Ride which  
is cancelled by  
any reason



**Incomplete**

Ride which  
are incomplete  
due to any reason



http...



http...



http...



http...



http...



http...



11K

Completed\_Book...



7K

Lost\_Bookings



6.28M

Revenue



302.94K

Total\_Distance



24.60

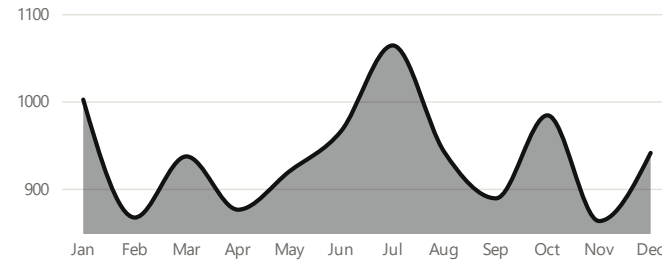
Average\_Distance

11K

Completed\_Booking

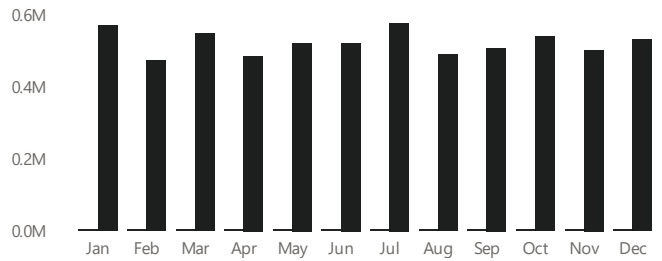
Month

Quarter



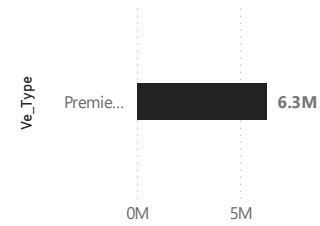
6.28M

Revenue



Revenue

By Vehicle type



Top pickup

Vaishali

84



Top Drop

Preet Vihar

89



4.40


Average of Customer Rating



4.23

Average of Driver Ratings





# Uber

Uber XL



**Completed**

Ride which  
Completed  
Successfully



**Cancelled**

Ride which  
is cancelled by  
any reason



**Incomplete**

Ride which  
are incomplete  
due to any reason



http...



http...



http...



http...



http...



http...



Completed\_Booking

3K



Lost\_Bookings

2K



1.53M

Revenue



Total\_Distance

74.31K



Average\_Distance

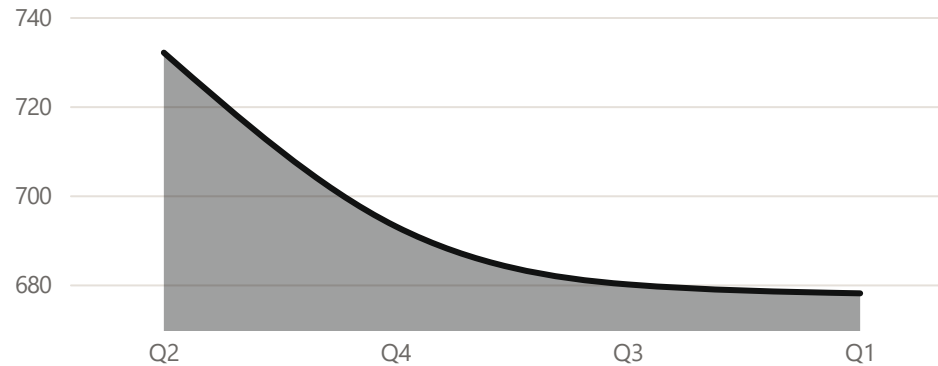
24.40

3K

Completed\_Booking

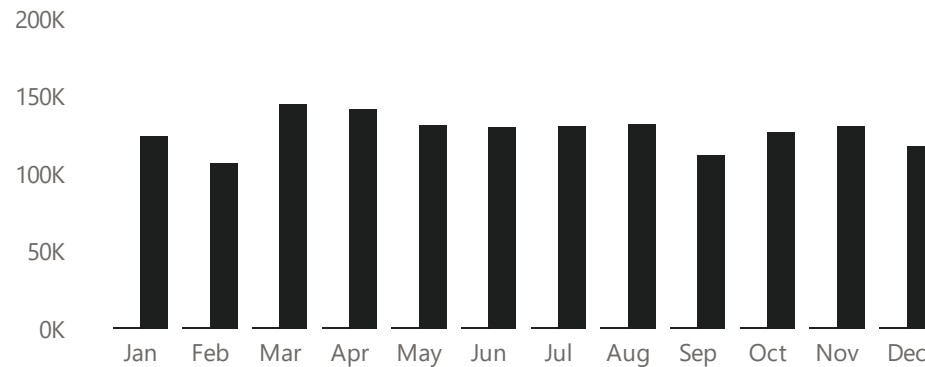
Month

Quarter



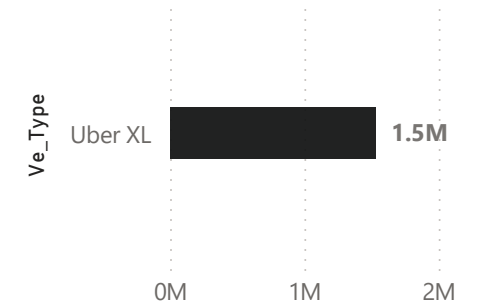
1.53M

Revenue



**Revenue**

By Vehicle type



**Top pickup**

Jhilmil

25



**Top Drop**

New Colony

27



4.40

Average of Customer Rating



4.24

Average of Driver Ratings





# Uber

Go Sedan



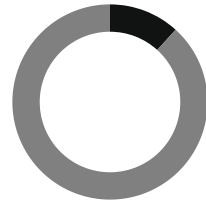
**Completed**

Ride which  
Completed  
Successfully



**Cancelled**

Ride which  
is cancelled by  
any reason



**Incomplete**

Ride which  
are incomplete  
due to any reason



http...



http...



http...



http...



http...



http...



17K

Completed\_Booking



10K

Lost\_Bookings



9.37M

Revenue



450.79K

Total\_Distance



24.61

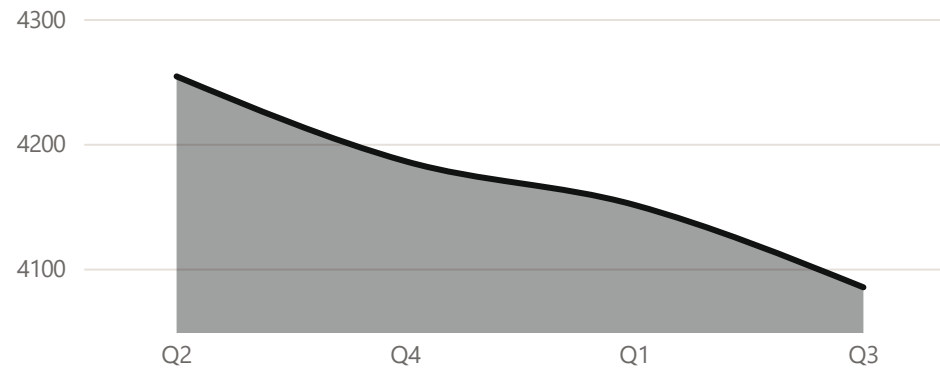
Average\_Distance

17K

Completed\_Booking

Month

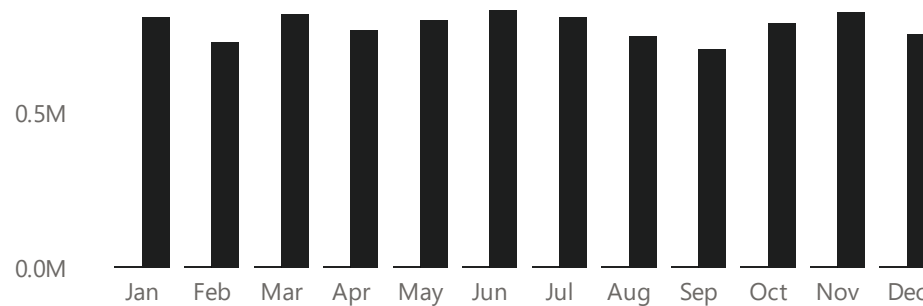
Quarter



9.37M

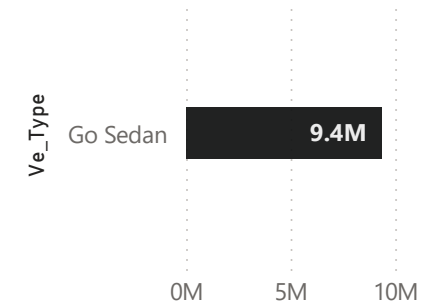
Revenue

1.0M



**Revenue**

By Vehicle type



**Top pickup**

Ashram

117



**Top Drop**

Narsinghpur

126



4.41


Average of Customer Rating



4.23

Average of Driver Ratings





# Uber

Go Mini



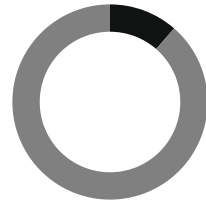
**Completed**

Ride which  
Completed  
Successfully



**Cancelled**

Ride which  
is cancelled by  
any reason



**Incomplete**

Ride which  
are incomplete  
due to any reason



http...



http...



http...



http...



http...



http...



19K

Completed\_Booking



11K

Lost\_Bookings



10.34M

Revenue



501.20K

Total\_Distance



24.61

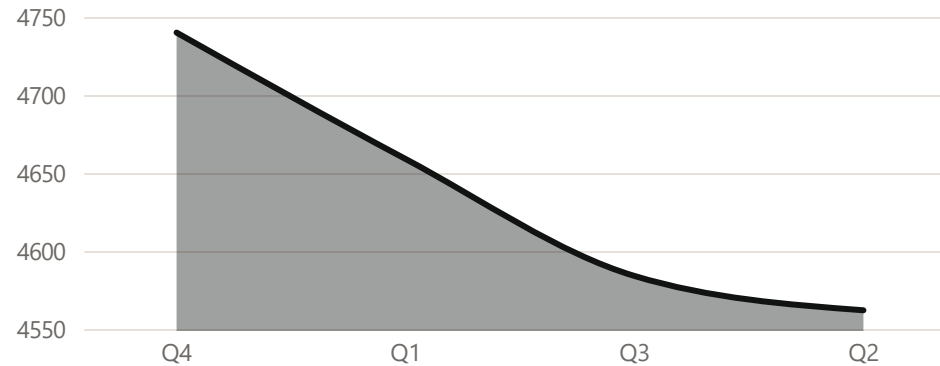
Average\_Distance

19K

Completed\_Booking

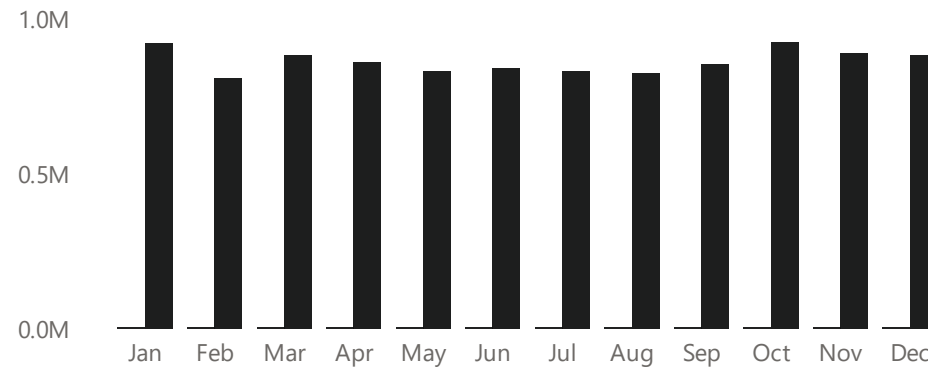
Month

Quarter



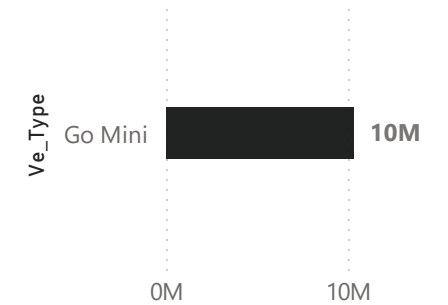
10.34M

Revenue



Revenue

By Vehicle type



Top pickup

Jasola

134



Top Drop

Kashmere Gate ISBT

139



4.40

Average of Customer Rating



4.23

Average of Driver Ratings





# Uber

Auto



**Completed**

Ride which  
Completed  
Successfully



**Cancelled**

Ride which  
is cancelled by  
any reason



**Incomplete**

Ride which  
are incomplete  
due to any reason



http...



http...



http...



http...



http...



http...



23K

Completed\_Booking



14K

Lost\_Bookings



12.88M

Revenue



625.62K

Total\_Distance



24.62

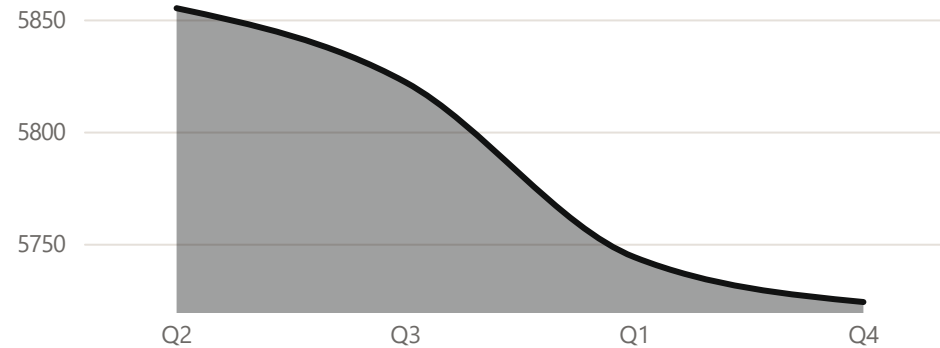
Average\_Distance

23K

Completed\_Booking

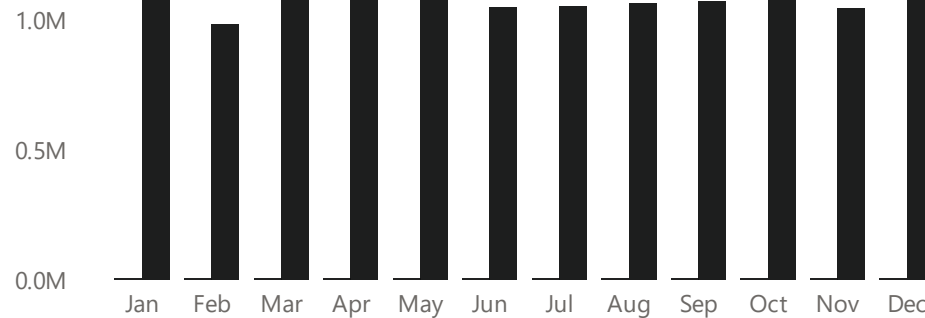
Month

Quarter



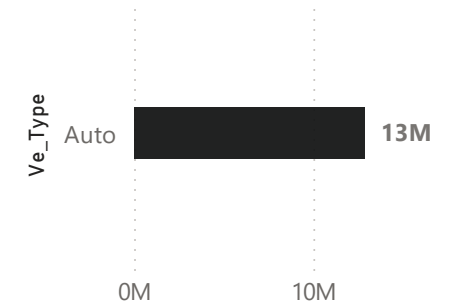
12.88M

Revenue



**Revenue**

By Vehicle type



**Top pickup**

Badarpur

163



**Top Drop**

New Colony

164



4.40

Average of Customer Rating



4.23

Average of Driver Ratings

