

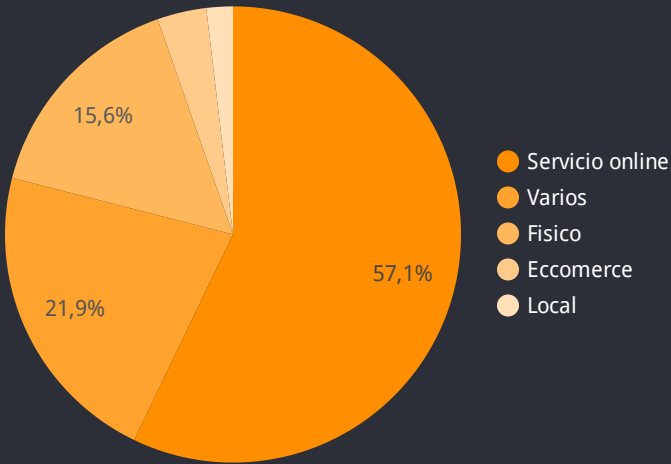
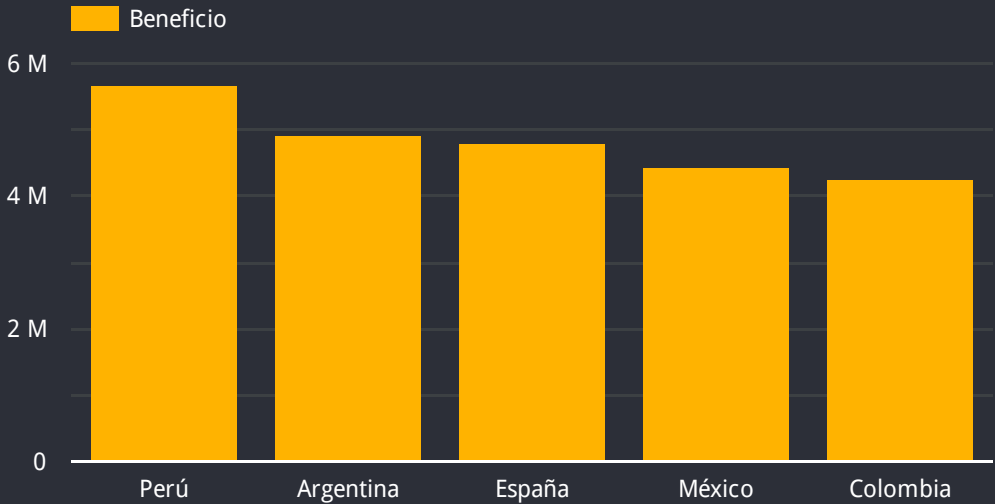
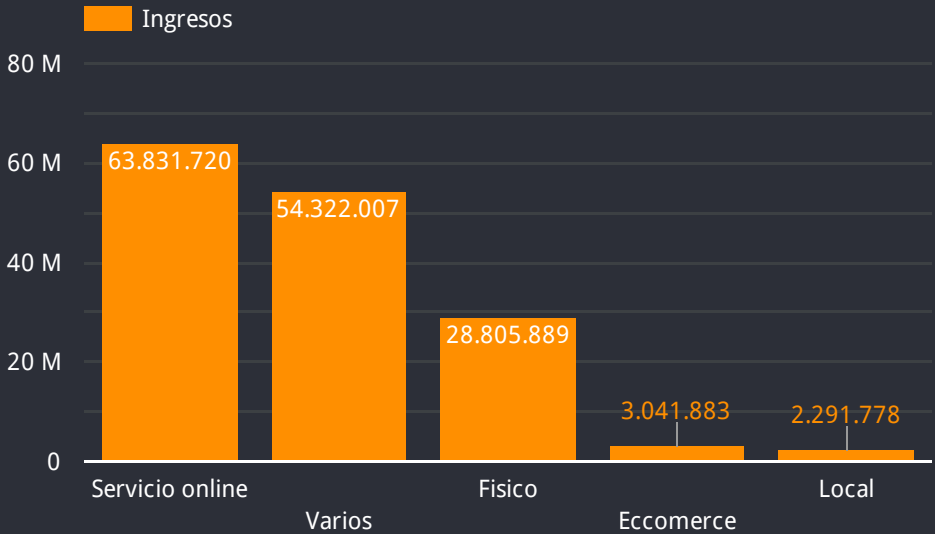
DASHBOARD
ECONOMICO
INTERNACIONAL

Ingresos
152,3 M

Gastos
128,2 M

Beneficio
24,0 M

País



País / Ingresos					
Marca	Perú	Colombia	España	Argentina	México
Lastra	5.473.311	6.738.079	11.228.025	9.520.593	7.659.270
Water	6.427.414	10.125.887	7.814.412	4.063.121	5.196.280
Bipower	8.719.772	5.647.296	4.652.249	6.311.657	5.482.844
Deck	6.876.065	4.688.575	4.567.742	5.150.865	6.297.352
Excelfreack	5.209.585	4.581.808	2.803.190	3.412.484	3.645.401