

Credit Card Transaction Report

Q4

Q3

Q2

Q1

Week_Start_Date

All

Revenue
56.5M

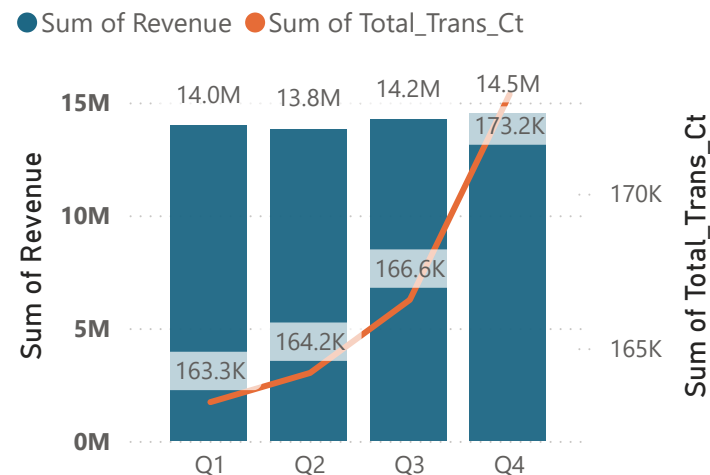
Total Interest
8.0M

Trans Amt
45.5M

Trans Count
667.2K

| Card_Category | Sum of Revenue | Sum of Total_Trans_Amt | Sum of Interest_Earned |
|---------------|-----------------|------------------------|------------------------|
| Platinum | 1135608 | 953314 | 161629 |
| Gold | 2533682 | 2091362 | 384755 |
| Silver | 5659109 | 4647596 | 821923 |
| Blue | 47188612 | 37840749 | 6614173 |
| Total | 56517011 | 45533021 | 7982480 |

QTR Revenue and total trans count



Gold

Silver

Blue

Platinum

Low

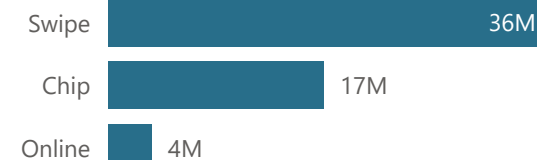
Med

High

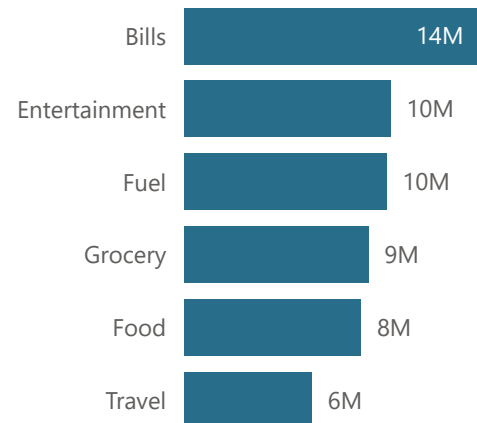
F

M

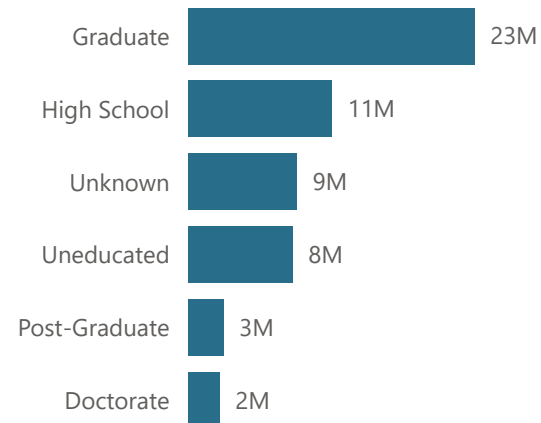
Revenue by Use Chip



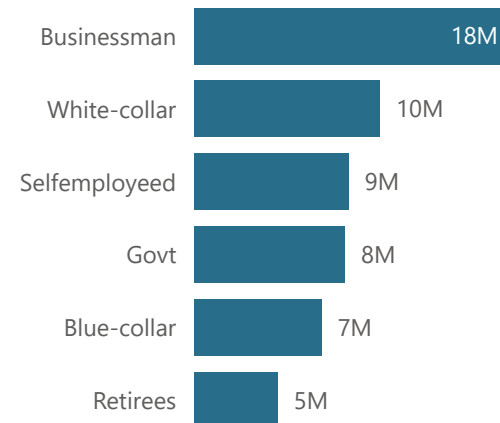
Revenue by ExpenditureType



Revenue by Education level



Revenue by Customer job



Revenue by Card Category

