



AtliQ Presence Insights

Apr 22

May 22

Jun 22

91.83% 10.00% 1.10%

Presence %

WFH %

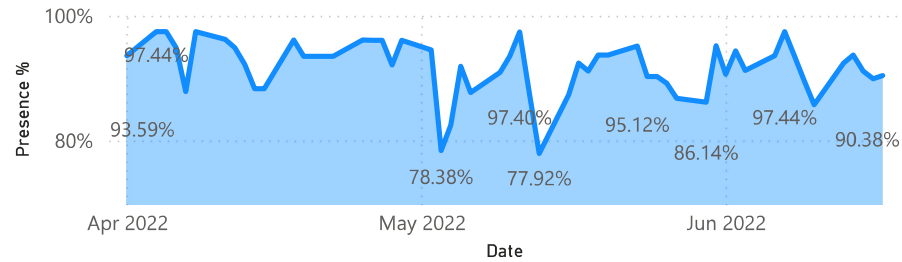
SL %

Name	Presence %	WFH %	SL %
Gregory Carr	52.38%	100.00%	0.00%
Ayanna Atkins	58.93%	9.09%	10.71%
Kaylah Schultz	69.64%	25.64%	0.00%
Roman Colon	71.43%	20.00%	0.00%
Trystan Ortega	72.22%	0.00%	1.85%
Madelynn Gray	75.00%	11.11%	5.21%
Ana Little	76.36%	0.00%	1.82%
Zaiden Wheeler	80.00%	100.00%	0.00%
Finnegan Gilbert	81.40%	8.57%	0.00%
Emma Freeman	82.14%	8.70%	6.25%
Miya Hampton	83.04%	3.23%	1.79%
Bo Cordova	83.93%	23.40%	1.79%
Miley Combs	83.93%	0.00%	0.00%
Nick Orozco	83.93%	12.77%	0.00%
Total	91.83%	10.00%	1.10%

Name	01 April 2022	04 April 2022	05
Aditya Walls			
Adriel Pace	P	P	P
Adyson Moyer	P	P	P
Alexander Davenport			
Alyson Huber			
Total	HML	HPL	HPI

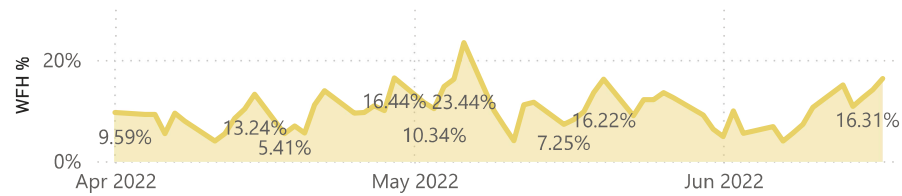
SL - Sick Leave, WFH - Work From Home

Presence % by Date



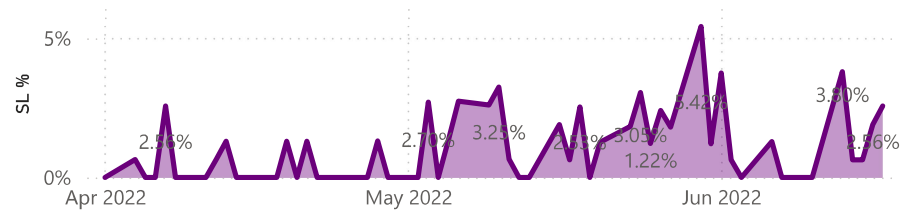
Day of week	Presence %
Wed	92.11%
Tue	93.03%
Thu	90.72%
Mon	93.21%
Fri	90.19%
Total	91.83%

WFH % by Date



Day of week	WFH %
Wed	8.43%
Tue	8.11%
Thu	11.51%
Mon	8.77%
Fri	13.01%
Total	10.00%

SL % by Date



Day of week	SL %
Wed	0.93%
Tue	1.22%
Thu	1.05%
Mon	1.62%
Fri	0.70%
Total	1.10%