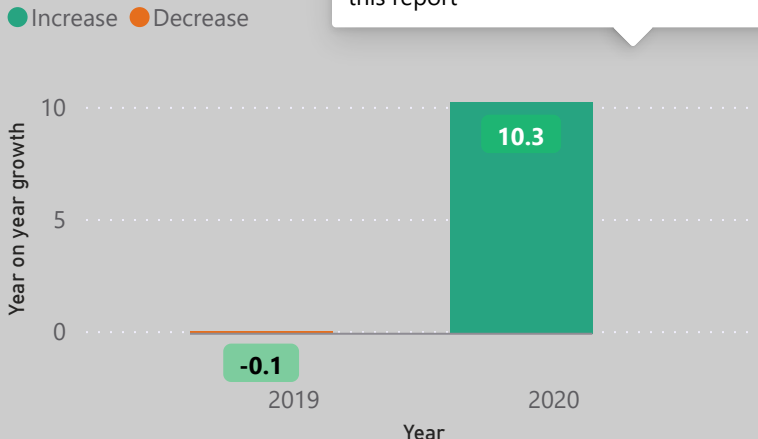


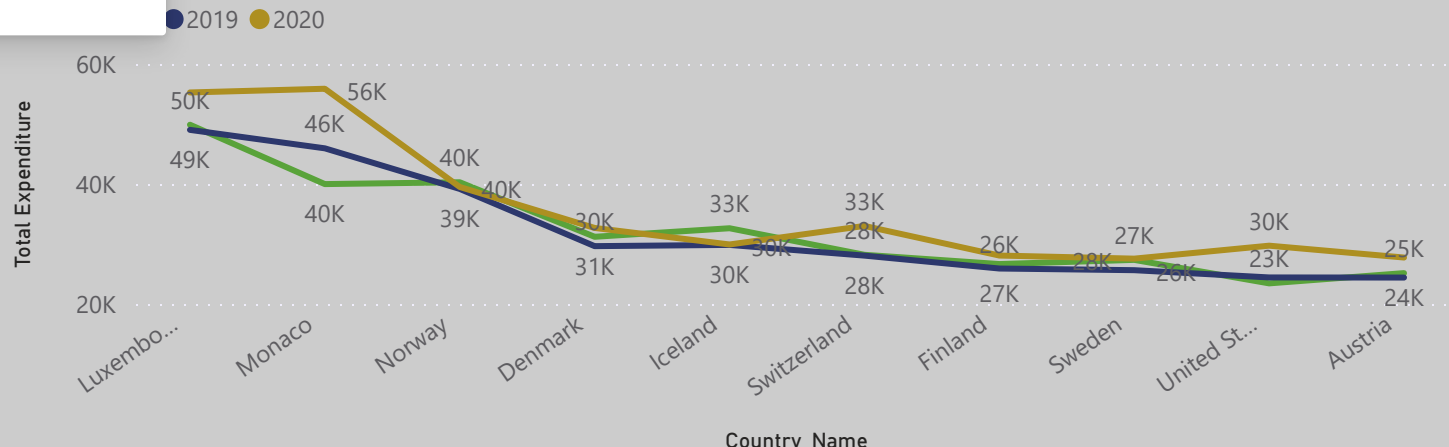
# GLOBAL HEALTH EXPENDITURE ANALYSIS

## Year on year


CTRL+click here to go back to the previous page in this report



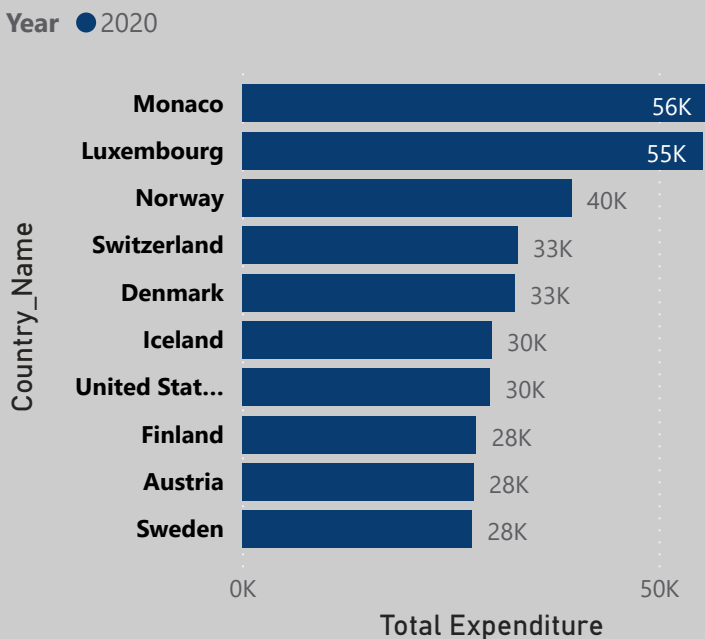
## Total Expenditure by Country\_Name and Year



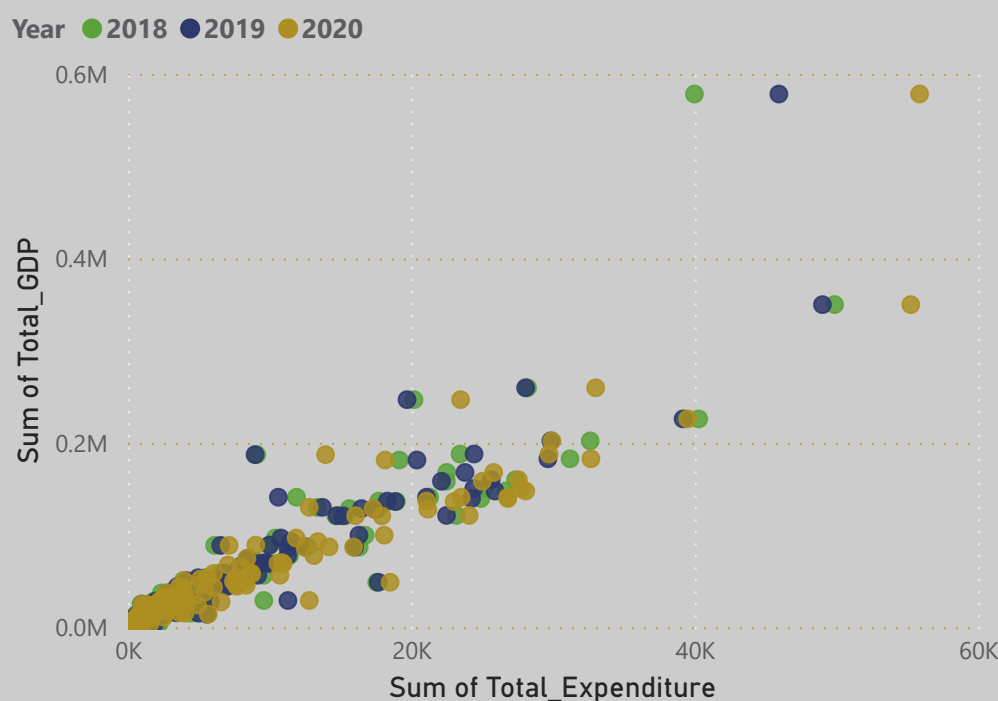
## Year



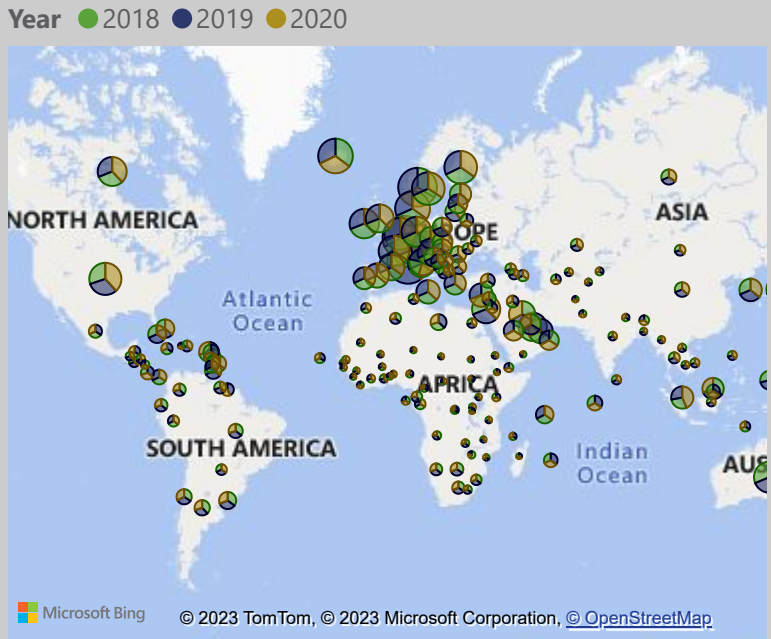
## Total Expenditure by Country\_Name and Year



## Sum of Total\_Expenditure and Sum of Total\_GDP by Country\_Name and Year



## Sum of Total\_Expenditure by Country\_Name and Year



# DAX Results

Monaco

Highest Expenditure Country

Democratic Republic of the Congo

Lowest Expenditure Country

26M

TOTAL GDP

5.09

Average Annual growth

42.35K

Sum of expenditure per capita

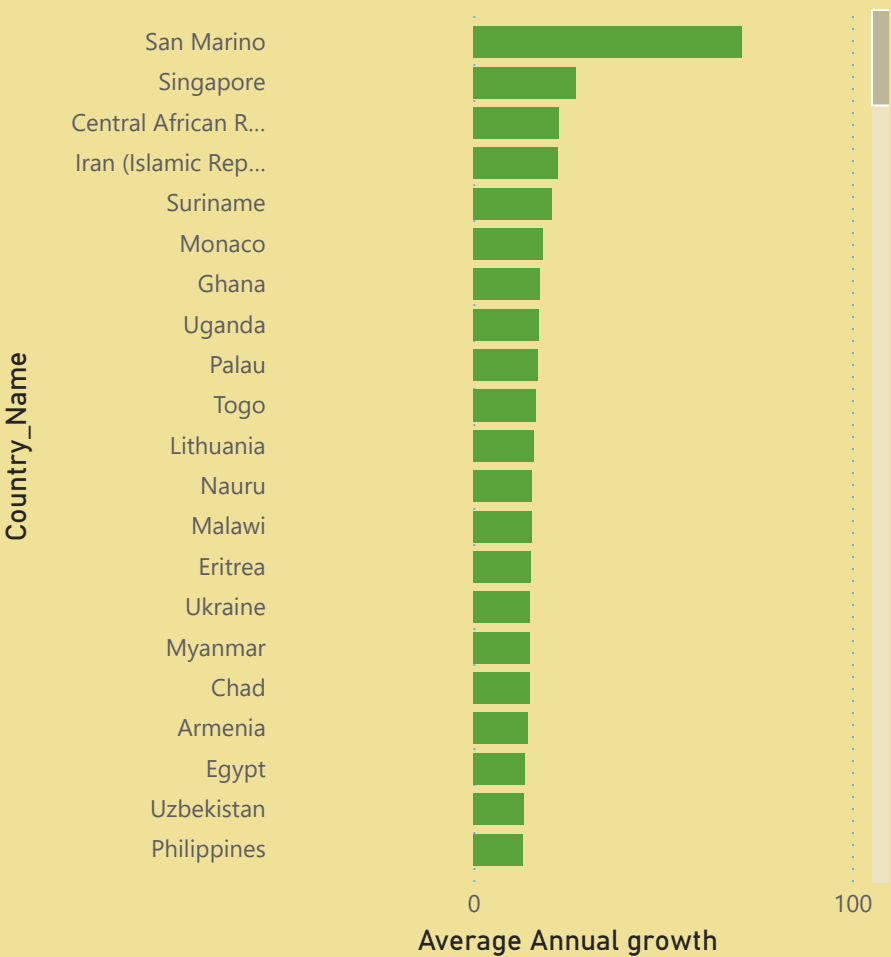
12.98

Gdp\_Share

3.4M

Total Expenditure

Average Annual growth by Country\_Name



Key influencers Top segments



What influences Total\_GDP to  ?



## INSIGHTS & SUMMARY

- . TOTAL GDP IS "26 MILLION"
- . HIGHEST EXPENDITURE COUNTRY IS "MONACCO"
- . LOWEST EXPENDITURE COUNTRY IS " DEMOCRATIC REPUBLIC OF THE CONGO"
- . TOTAL EXPENDITURE IS "3.4 MILLION"
- . THE HIGHEST EXPENDITURE IS MADE BY "MONACCO" AND 2ND HIGHEST CITY IS "LEXEMBOURGH" IN YEAR OF "2020"
- . IN YEAR OF 2020 YEAR ON YEAR GROWTH IS "10.30"
- . Monaco in Year 2020 made up 5.55% of Total Expenditure
- . 2020 had the highest average Total Expenditure at 35,933.90, followed by 2018 at 32,477.20 and 2019 at 32,207.80
- . Most Country\_Name were below 5855 in Sum of Total\_Expenditure and below 45120 in Sum of Total\_GDP.
- . ACROSS ALL 191 COUNTRIES AVERAGE ANNUAL GROWTH RANGED FROM "-46.25" TO "70.92"
- . At 70.92, San Marino had the highest Average Annual growth and was 253.33% higher than Yemen, which had the lowest Average Annual growth at -46.25.