



INSTITUTO FEDERAL DE
TELECOMUNICACIONES

BIENVENIDO al

Banco de Información de Telecomunicaciones



Informe Interactivo

Lorem ipsum dolor sit
amet, consectetur
adipiscing elit, sed do
eiusmod tempor



Análisis Gráfico

Lorem ipsum dolor sit
amet, consectetur
adipiscing elit, sed do
eiusmod tempor



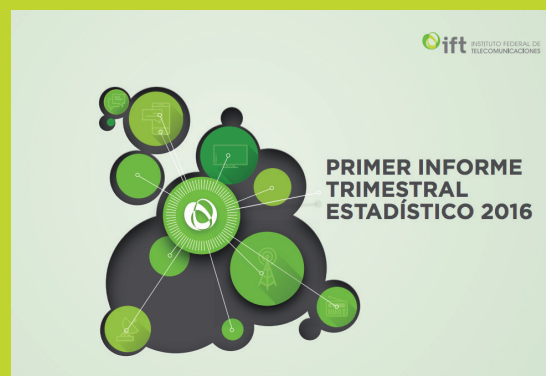
Consulta de Datos

Lorem ipsum dolor sit
amet, consectetur
adipiscing elit, sed do
eiusmod tempor



Informe Interactivo

Lorem ipsum dolor sit
amet, consectetur
adipiscing elit, sed do
eiusmod tempor



REPORTE 01



REPORTE 03



REPORTE 02

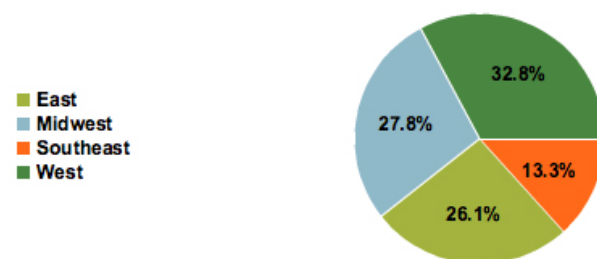
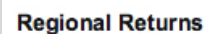


REPORTE 04

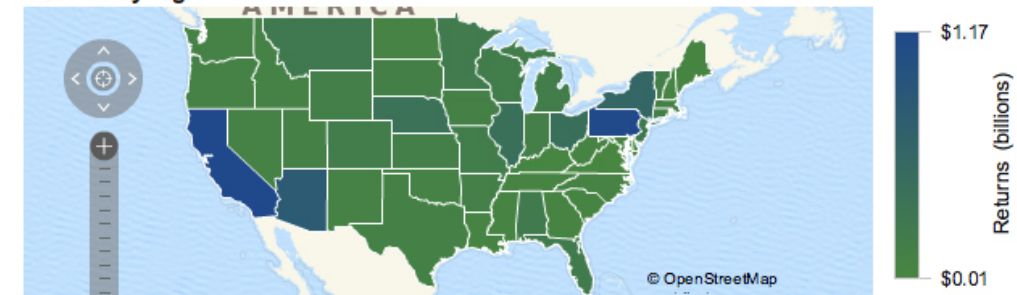
Reportes Histórico ● ● ● >



TÍTULO ▶
TÍTULO ▶
TÍTULO ▶
TÍTULO ▶
TÍTULO ▶
TÍTULO ▶
TÍTULO ▶

[illegible]

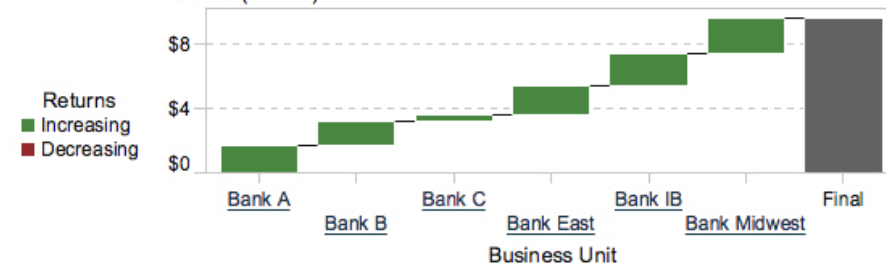
Returns by region



Industry Breakdown

Industry	RAR...	Exposure	Capital Used	Default_r...	
Finance Insurance	90%	\$15,890,241,488	\$2,201,753,434	0.00%	\$1,724,...
Retail Lending	54%	\$21,122,899,664	\$4,204,254,276	2.81%	\$2,191,...
Energy	54%	\$11,403,115,689	\$1,769,719,348	0.71%	\$965,...
Construction	46%	\$8,672,042,544	\$1,535,386,124	0.50%	\$653,...
Agriculture	46%	\$8,520,634,360	\$1,544,322,465	0.50%	\$649,...
Wholesale trade	46%	\$8,558,817,006	\$1,560,204,013	0.51%	\$674,...

Returns (billions)



Returns (millions)

