


Movies Data Dashboard



Overall

Movie Type

Country

Ratings

Global Boxoffice Collection

\$27.21T

Opening Day Collection

\$2.99T

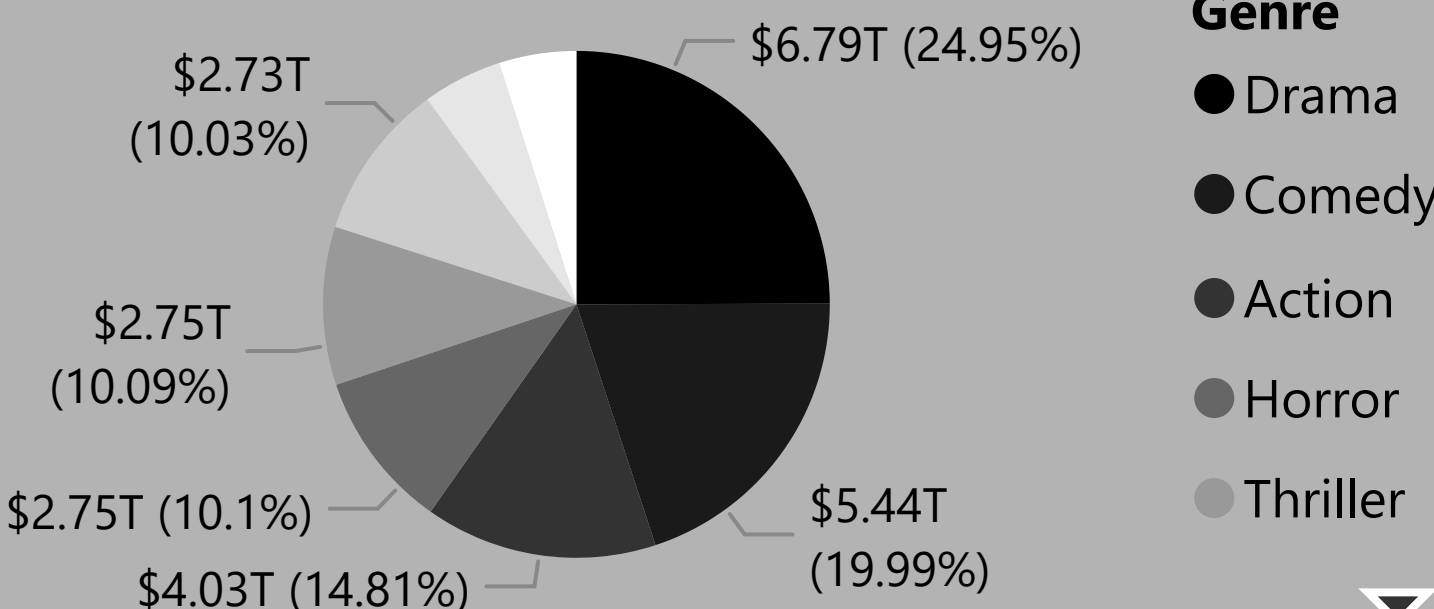
One Week Collection

\$7.48T

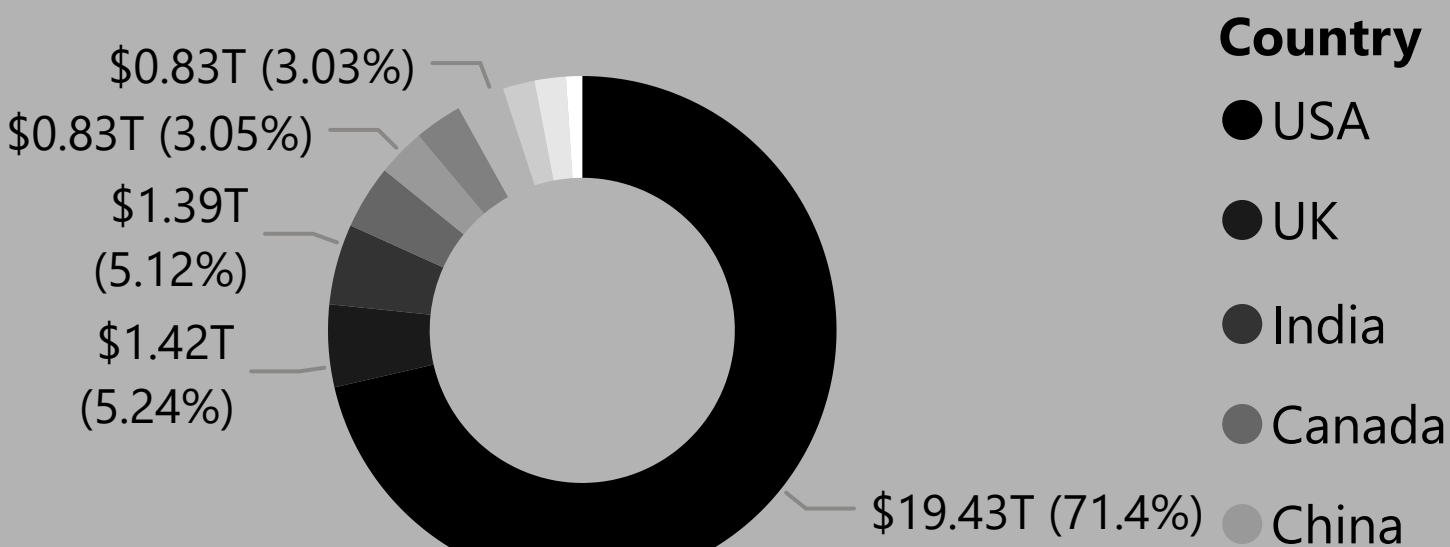
US Boxoffice Collection

\$14.96T

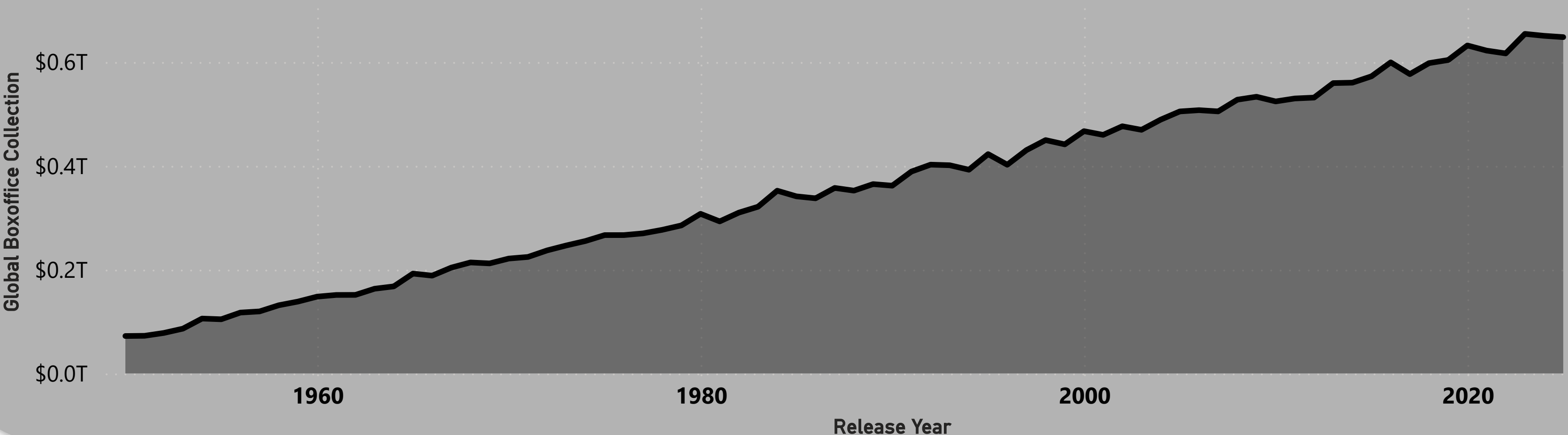
Global_BoxOffice Collection by Genre




Global Boxoffice Collection by country



Global_BoxOffice Collection by ReleaseYear





Overall

Movie Type

Country

Ratings

| Movie Type | Global Box Office Collection | Opening Day Collection | One Week Collection | US Box Office Collection |
|-------------------------------------------------------------------------------------------------|------------------------------|------------------------|---------------------|--------------------------|
|  Drama | \$6.79T | \$746.49bn | \$7.48T | \$3.73T |
|  Comedy | \$5.44T | \$596.96bn | \$1.5T | \$2.99T |
|  Thriller | \$2.75T | \$302.89bn | \$755.27bn | \$1.51T |
|  Romance | \$2.73T | \$300.26bn | \$750.14bn | \$1.5T |
|  Action | \$4.03T | \$444.02bn | \$1.11T | \$2.22T |
|  Horror | \$2.75T | \$303.01bn | \$757.89bn | \$1.51T |
|  Documentary | \$1.38T | \$151.43bn | \$380.01bn | \$759.47bn |
|  Sci-Fi | \$1.34T | \$147.68bn | \$369.86bn | \$739.25bn |













Overall

Movie Type

Country

Ratings

| Country | Global Box Office Collection | Opening Day Collection | One Week Collection | US Box Office Collection |
|-------------------------------------------------------------------------------------------------|------------------------------|------------------------|---------------------|--------------------------|
|  Australia | \$827.73bn | \$92.1bn | \$228.69bn | \$457.22bn |
|  Canada | \$1.11T | \$121.7bn | \$304.03bn | \$608.21bn |
|  France | \$825.32bn | \$90.68bn | \$226.64bn | \$453.24bn |
|  China | \$830.15bn | \$91.82bn | \$229.34bn | \$457.43bn |
|  Germany | \$550.74bn | \$60.76bn | \$151.66bn | \$303.39bn |
|  India | \$1.39T | \$152.04bn | \$383.48bn | \$765.35bn |
|  Japan | \$543.16bn | \$59.71bn | \$149.86bn | \$298.95bn |
|  South Korea | \$278.03bn | \$30.38bn | \$76.09bn | \$152.48bn |
|  UK | \$1.42T | \$155.3bn | \$389.68bn | \$781.19bn |
|  USA | \$19.43T | \$2.14T | \$5.34T | \$10.68T |



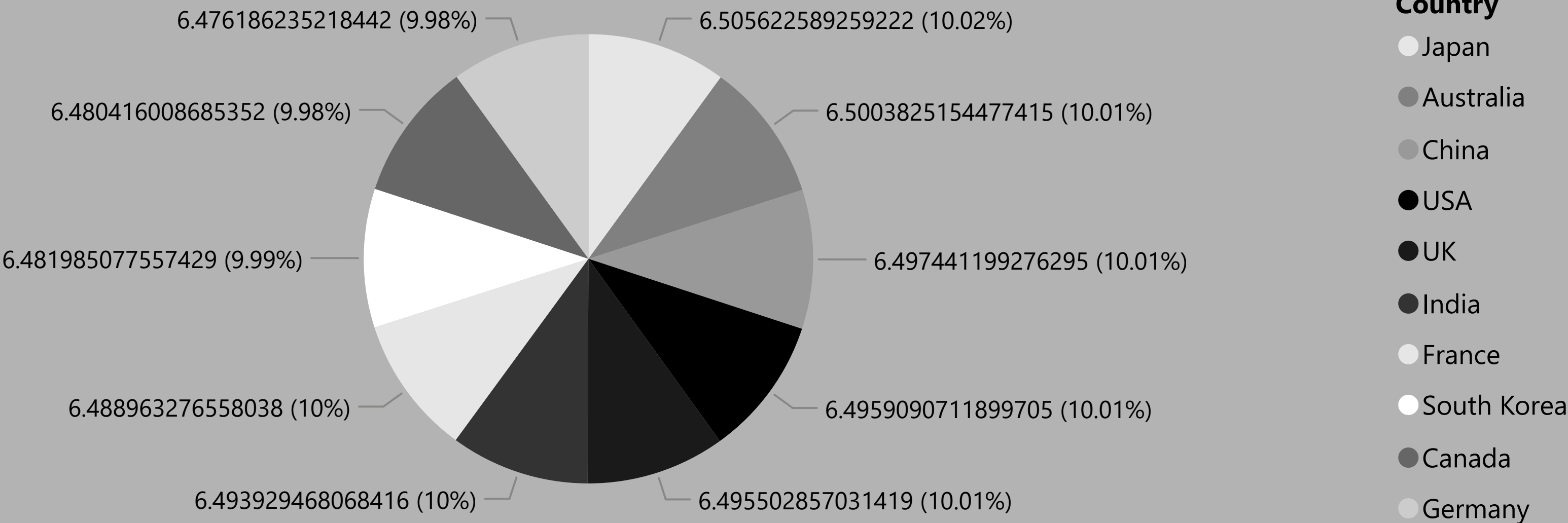
Overall

Movie Type

Country

Ratings

Average IMDbRating by Country



Average IMDbRating by Genre

