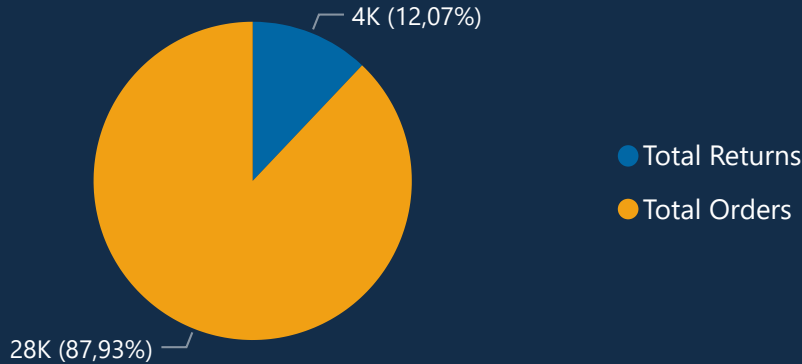


Adventure Works Cycle

Total Returns and Total Orders



Summary

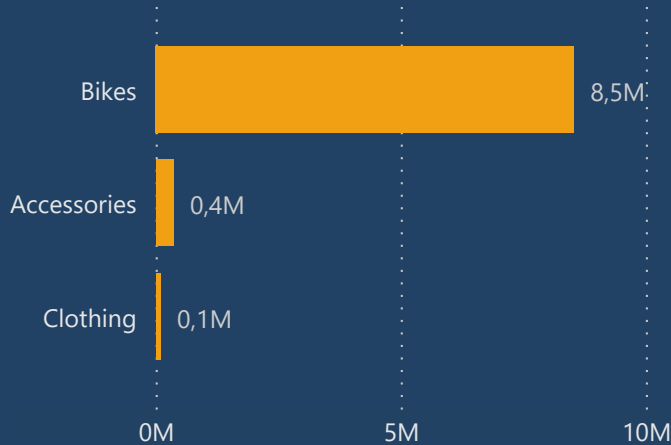
Customers

Product Detail

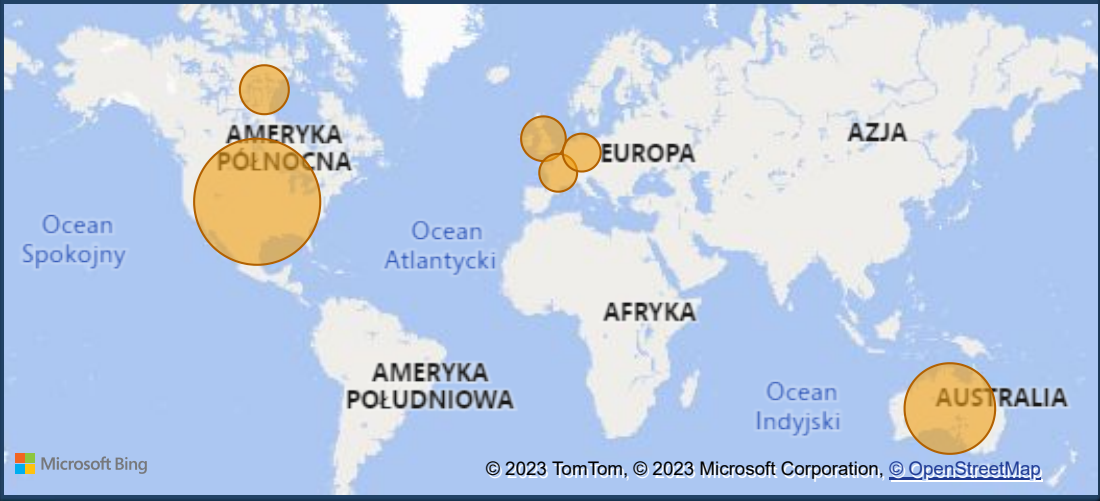
Matrix

Forecast

Total Profit by Category

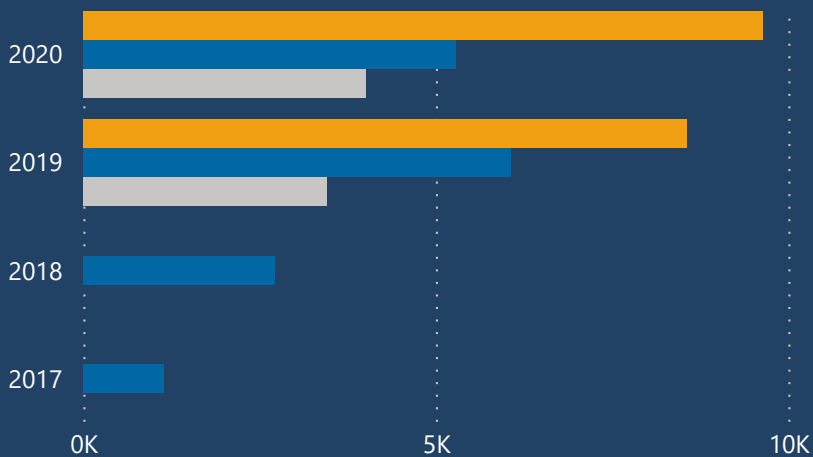


Total Orders and Total Profit by SalesTerritoryCountry



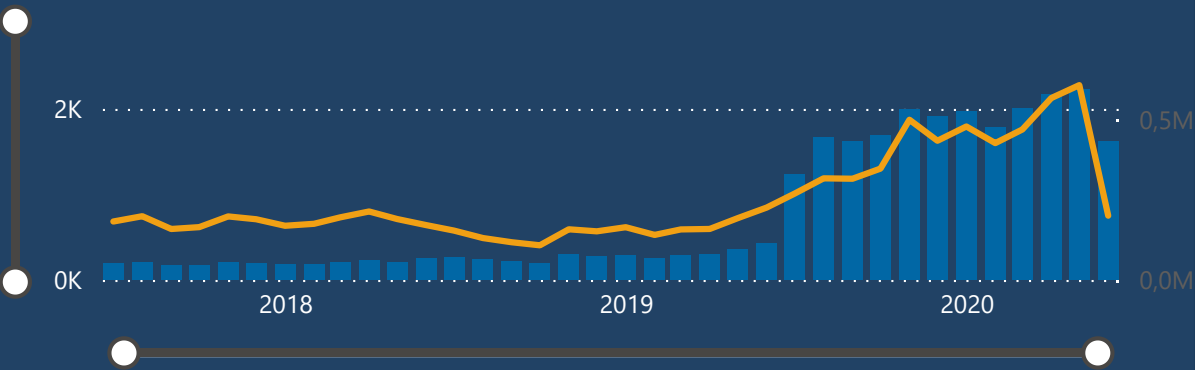
Total Orders by CalendarYear and EnglishProductCategoryName

Accessories Bikes Clothing



Total Orders and Total Profit by StartOfMonth

Total Orders Total Profit



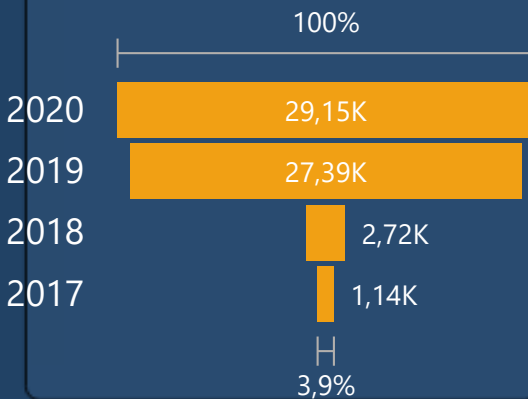
60K

No.of Products

3796

Total Returns

Count of Products by Calendar Year

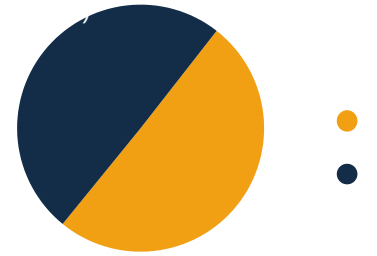


Summary

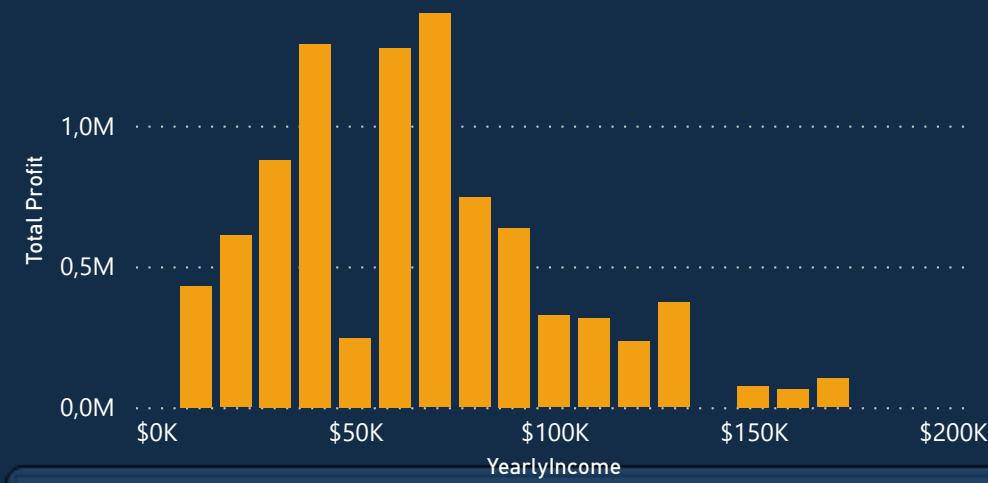
Product Detail

Matrix

Forecast



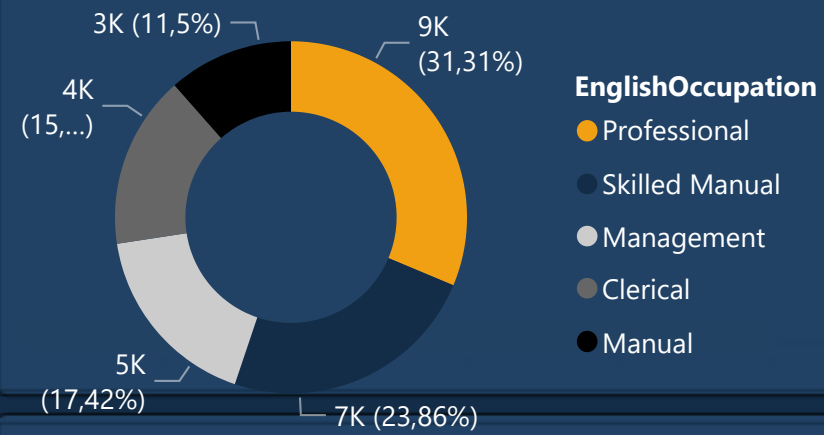
Total Profit by YearlyIncome



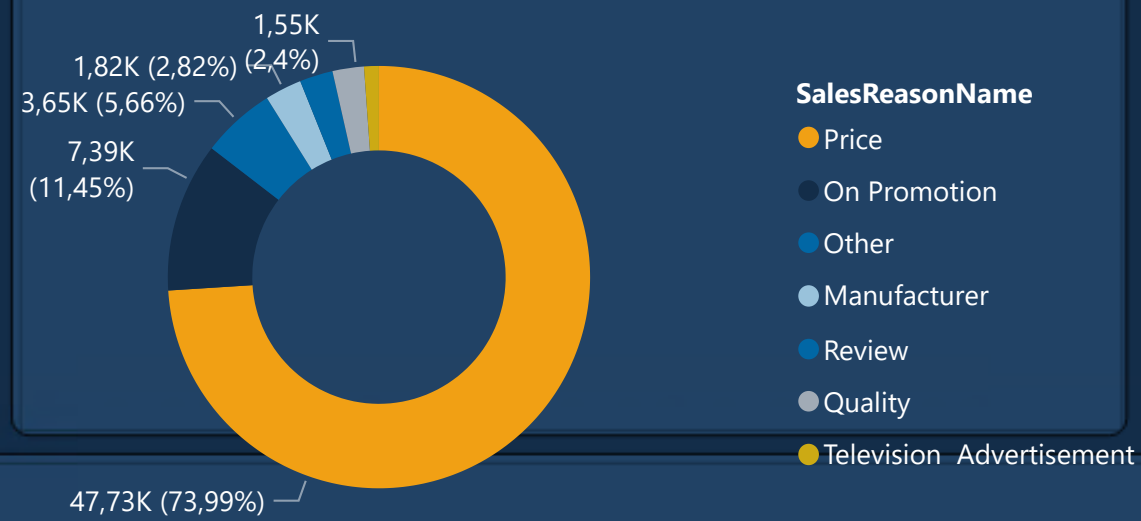
Total Profit by MaritalStatus



Total Orders by Occupation



Count of SalesReasonKey by SalesReasonName



3796
Total Returns

9,00M
Total Profit

Summary

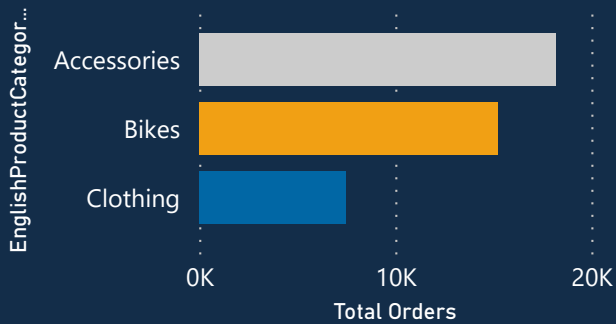
Customers

Matrix

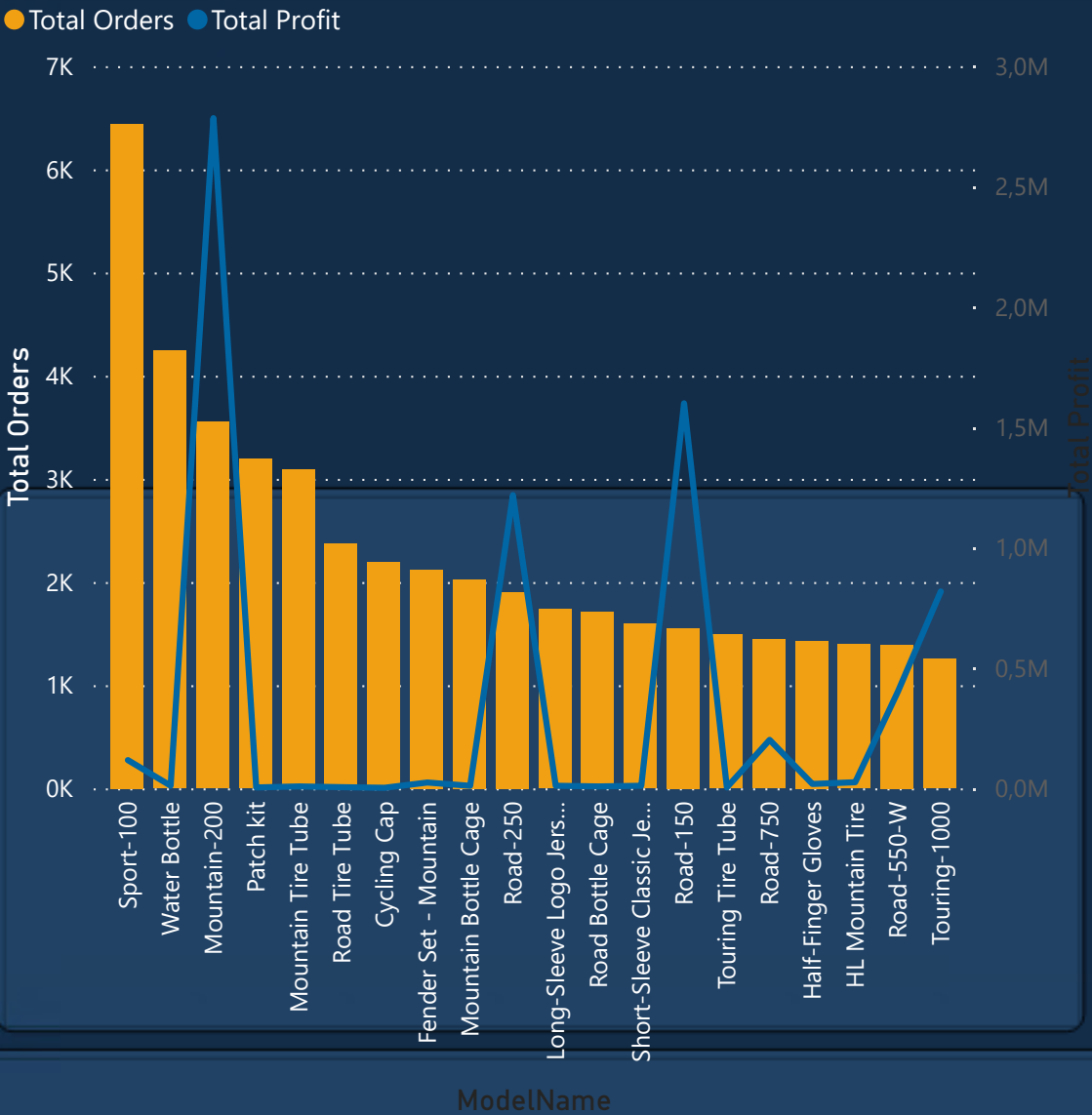
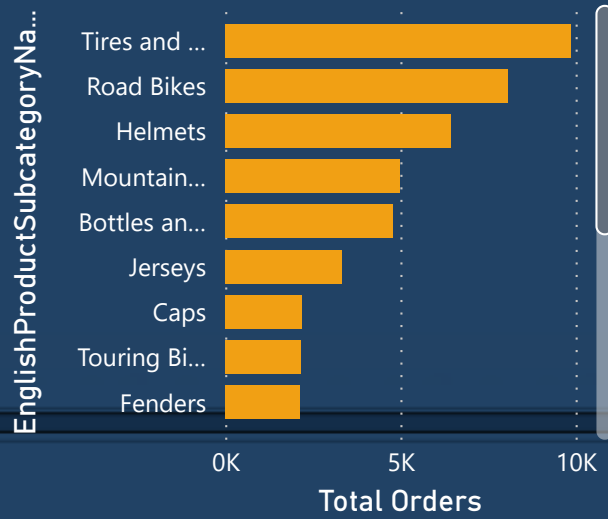
Forecast

Total Profit

Total Orders by EnglishProductCategoryName

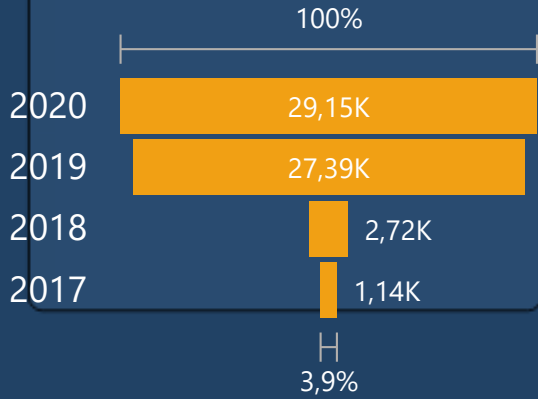


Total Orders by EnglishProductSubcategoryName



3796
Total Returns

Count of Products by Calendar Year



CalendarYear		2017		2018		2019		2020		Total	
EnglishProductCategoryName	EnglishProductSubcategoryName	Total Orders	Total Profit	Total Orders	Total Profit	Total Orders	Total Profit	Total Orders	Total Profit	Total Orders	Total Profit
+ Accessories		8567		172 743,14		9641		192 350,07		18208	365 093,22
Bikes	Mountain Bikes	198	223 057,52	660	561 109,93	2208	1 471 981,67	1904	1 212 434,96	4970	3 468 584,09
	Road Bikes	942	869 105,61	2059	1 372 728,66	2902	1 082 311,27	2165	688 492,47	8068	4 012 638,00
	Touring Bikes					952	448 461,30	1215	602 707,18	2167	1 051 168,48
	Total	1140	1 092 163,13	2719	1 933 838,59	6062	3 002 754,25	5284	2 503 634,60	15205	8 532 390,57
Clothing	Caps					1010	1 134,94	1180	1 325,97	2190	2 460,90
	Gloves					656	8 370,04	774	9 875,62	1430	18 245,66
	Jerseys					1567	10 179,71	1765	11 438,96	3332	21 618,67
	Shorts					499	18 195,89	520	18 961,64	1019	37 157,53
	Socks					280	1 311,44	288	1 348,91	568	2 660,34
	Vests					241	7 973,12	321	10 619,80	562	18 592,93
	Total					3453	47 165,13	4008	53 570,90	7461	100 736,03
Total		1140	1 092 163,13	2719	1 933 838,59	12012	3 222 662,52	11788	2 749 555,57	27659	8 998 219,81



Total Profit by StartOfMonth

