

Test Case Specification

General | Test Plans

←

🌐

F

FF

▲

▼

≡

≡

✖

↺

↻

Steps	Procedures	Expected Results
1. Sign up Page	Click 'Sign Up' at the top of the page	Brings user to the sign up page
2. Account Details	Enter account details	When user enters in the details that are required they go to the database

Reset

OK

Cancel

Apply

Help

a

<<requirement>>

Cancel Bookings

Text = "Cancels a reservation for a hotel"

ID = "RE Q007"

source = "Interview"

kind = "Functional"

verifyMethod = "Test"

risk = "High"

status = "Proposed"

a

<<requirement>>

Queued Booking

Text = "In queue for a booked room that if canceled the queued customer would get."

ID = "RE Q008"

source = "Interview"

kind = "Functional"

verifyMethod = "Test"

risk = "Medium"

status = "Proposed"

<<testCase>>

Cancel Test

<<verify>>

Test Case Specification

General

Test Plans

←

🌐

F

FF

▲

▼

≡

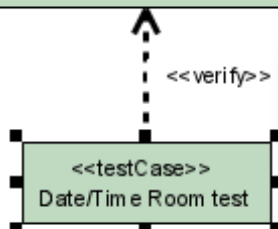
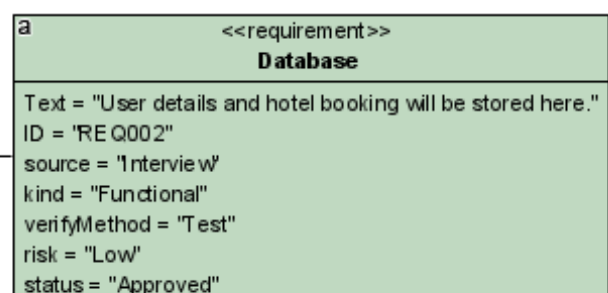
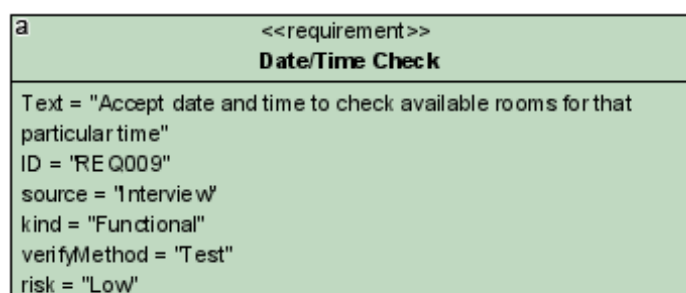
≡

↶

↷

↺

Steps	Procedures	Expected Results
1. Current Booking Page	Go to "Current Booking"	Takes user to the booking page
2. Choose the correct booking	Select the reservation that needs to be canceled	The booking that needs to be canceled is there
3. Cancel booking	Cancel booking by clicking "Cancel"	Booking is canceled and hotel is notified



Test Case Specification

General

Test Plans



Steps	Procedures	Expected Results
1. Find Room Search	Go to "Find Room" to get to the page needed to enter date	Open the Find Room page to the user
2. Enter date/time	Enter the date in the space provided	Date entered is valid and shows user rooms that are available
3. Choose the best room	Choose the best room for the desired date	Room is now able to be booked

