

Credit Card Transaction Report

Week_Start_Date

All

Average of Client_Num by Qtr

Q4

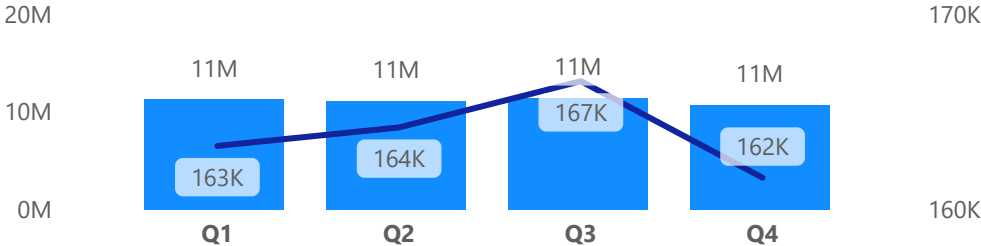
Q3

Q2

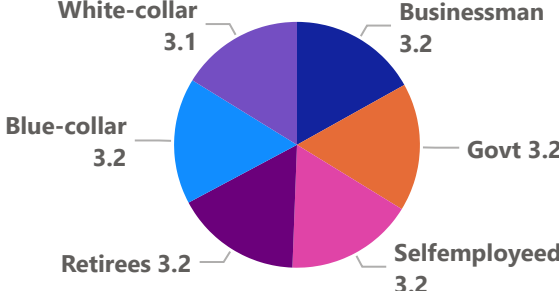
Q1

Transaction Amount and Total Transactions

Sum of Total_Trans_Amt Sum of Total_Trans_Vol



Customer Satisfaction Score



Average Count of the Customers

F

739M

M

739M

Average count of the customers

Silver

Gold

Blue

Platinum

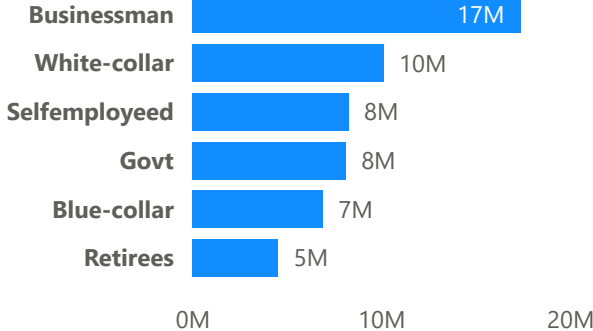
Revenue

55M

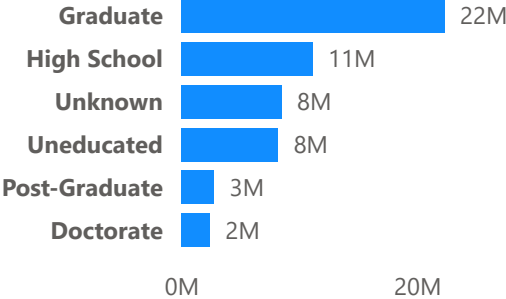
Transactions Amount

45M

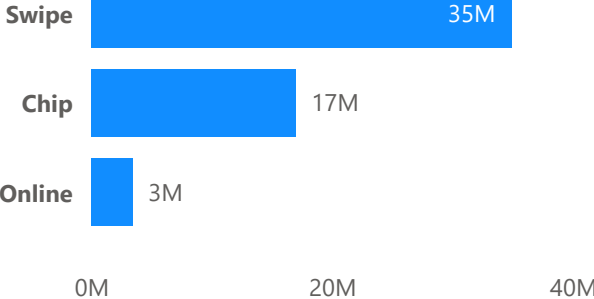
Revenue basis on Customer_Job



Revenue basis on Customer Education



Revenue basis on transaction



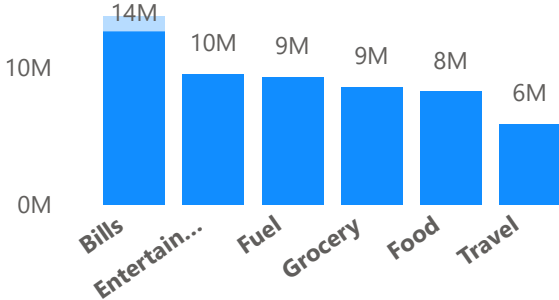
Transactions Count

656K

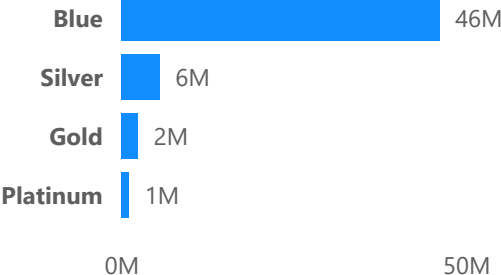
Total Interest

8M

Revenue basis on the expenditure



Revenue basis on the type of card



Card_Category Sum of Revenue Sum of Total_Trans_Amt Sum of Interest_Earned

Blue	46139397.7	36957875	6495887.7
Gold	2454072.2	2024078	373784.2
Platinum	1135608.1	953314	161629.1
Silver	5586332.3	4586746	812081.3
Total	55315410.2	44522013	7843382.2