

Case_Type

All

Archive_Date

31/01/2018

31/03/2021

Specialty_Name

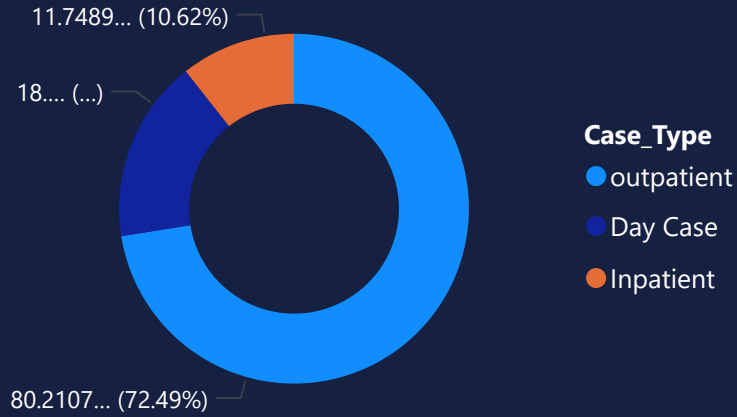
All

key indicator patient waitlist
(average)

Average

Median

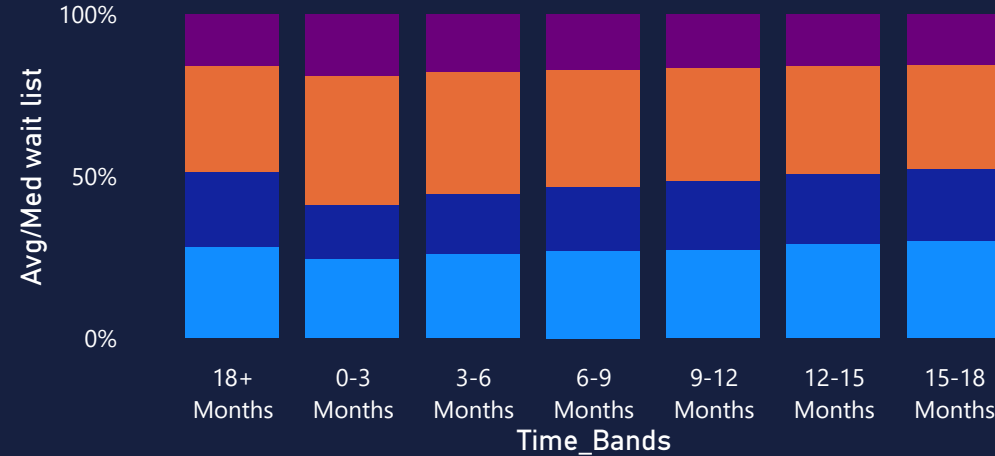
Avg/Med wait list by Case_Type



Avg/Med wait list by Time_Bands and Age_Profile

Age_Profile

- 0-15
- 0-15
- 16-64
- 65+



(Blank)

80.21

Avg/Med wait list

Paediatric Respiratory Medicine

36.19

Avg/Med wait list

Ophthalmology

36.02

Avg/Med wait list

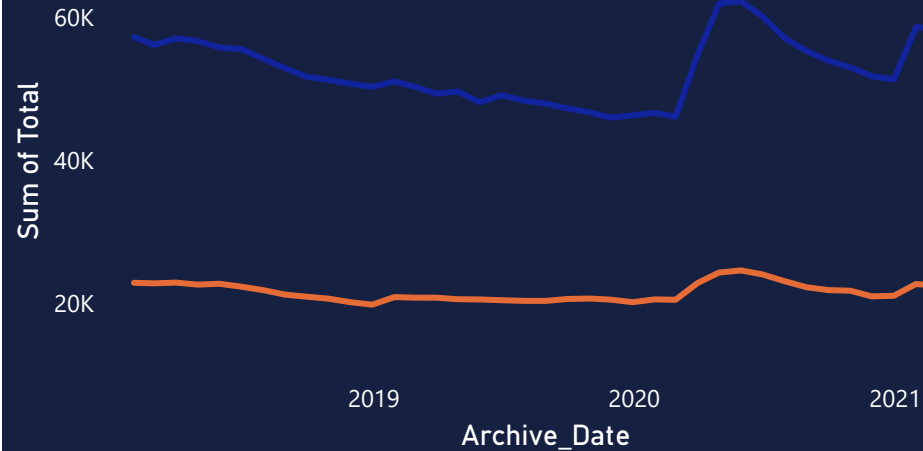
Paed Orthopaedic

34.50

Sum of Total by Archive_Date and Case_Type

Case_Type

- Day Case
- Inpatient



640K

PY latest month waitlist

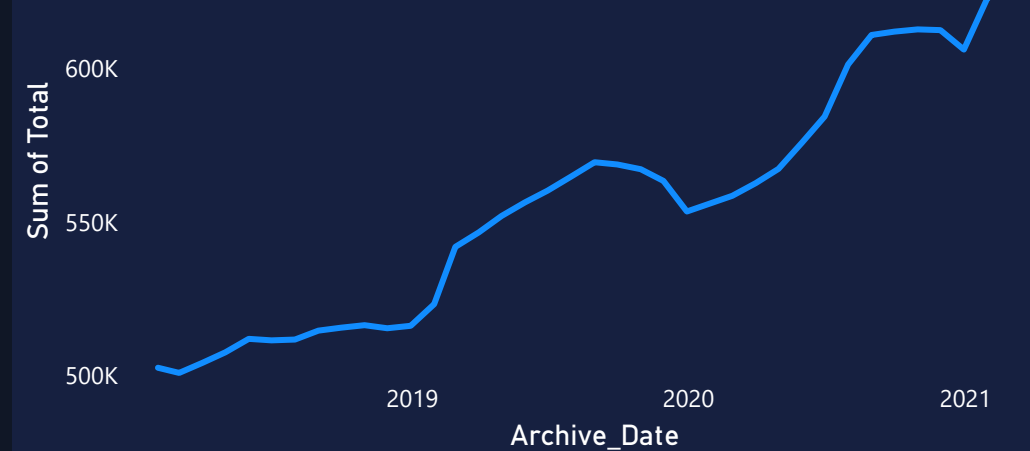
709K

Latest month waitlist

Sum of Total by Archive_Date and Case_Type

Case_Type

- outpatient



Case_Type



All



Archive_Date



31/01/2018



31/03/2021



Specialty_Name



All



Age_Profile



All



Time_Bands



All



Archive_Date

Day Case

Inpatient

outpatient

Total



28 February 2018

56180

22859

500800

579839

31 January 2018

57267

22937

502482

582686

31 March 2018

57095

22963

504111

584169

30 November 2018

50760

20229

515360

586349

31 December 2018

50324

19880

516162

586366

30 April 2018

56731

22683

507507

586921

31 July 2018

54244

21912

511675

587831

30 September 2018

51725

20993

515547

588265

31 October 2018

51287

20714

516363

588364

31 August 2018

52911

21278

514585

588774

30 June 2018

55617

22397

511415

589429

31 May 2018

55795

22801

511904

590500

31 January 2019

51087

20940

523225

595252

28 February 2019

50345

20860

541899

613104

31 March 2019

49367

20852

546630

616849

31 December 2019

46339

20224

553434

619997

30 April 2019

49655

20640

551965

622260

31 January 2020

46687

20616

556770

624073

31 May 2019

48156

20609

556411

625176

29 February 2020

46142

20563

558554

625259

30 June 2019

49168

20503

560251

629922

30 November 2019

46010

20584

563410

630004

31 July 2019

48395

20412

564829

633636

31 October 2019

46771

20740

567221

634732

30 September 2019

47314

20671

568769

636754

31 August 2019

47984

20406

569498

637888

31 March 2020

54848

22900

562693

640441

30 April 2020

61974

24369

567329

653672

31 May 2020

62283

24663

575863

662809

Total

2059882

845348

21735739

24640969