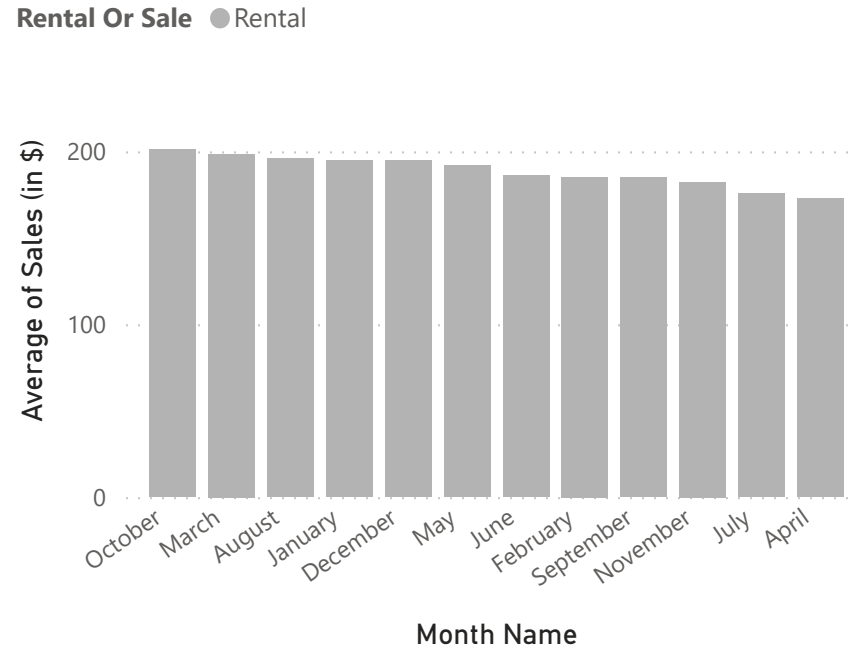


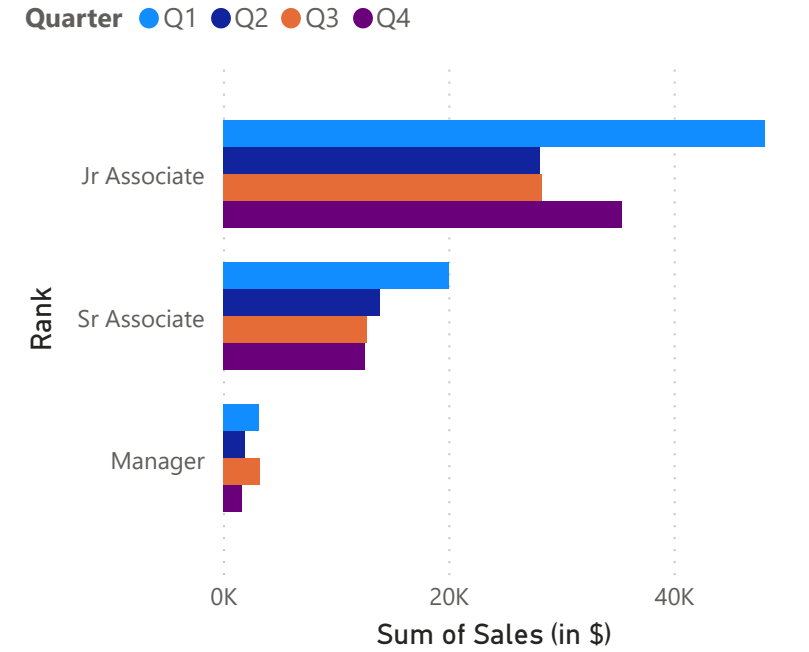
Average Sales Based On Rank



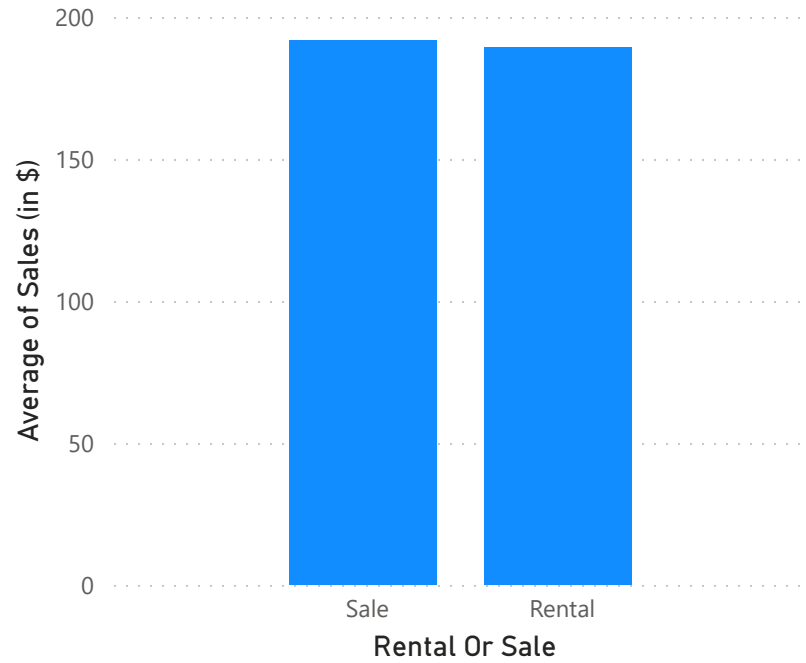
Average of Sales by Monthly Rentals



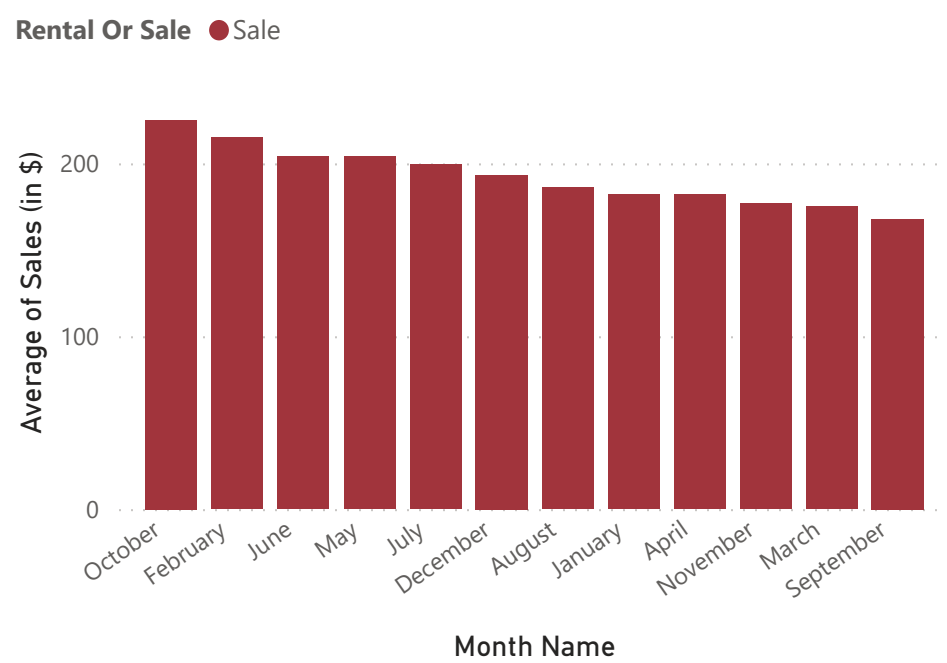
Total Sales by Employee Rank Per Financial Quarter



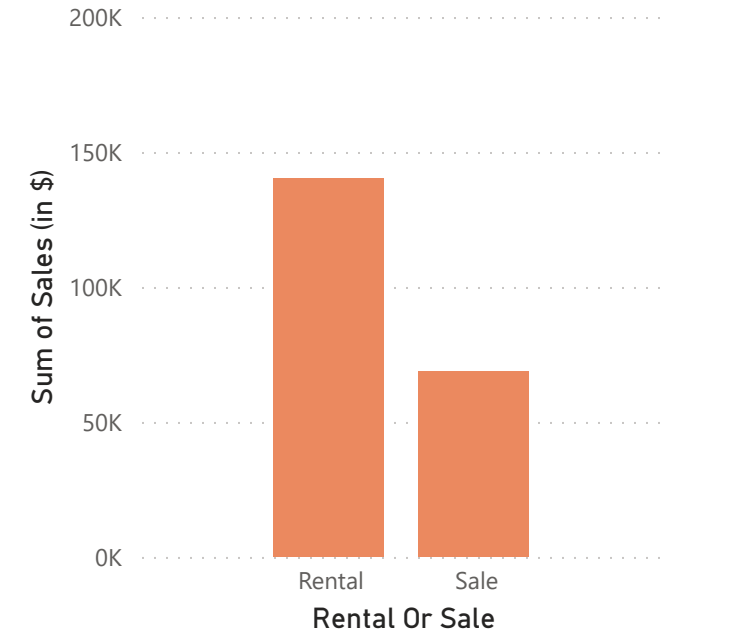
Average Sales Per Transaction by Rental Or Sale



Average of Sales by Month Sales



Total Sales by Rental or Sales



Rental Or Sale	Air compressor	Angle grinder	Bandsaw	Belt Sander	Biscuit Joiner	Chainsaw	Chop Saw	Circular Saw	Disc Sander	Drills	Hammer Drill	Heat Gun	Impact Driver	Impact Wrench
<input type="checkbox"/> Rental	215.13	195.45	177.36	189.77	187.54	193.79	161.52	206.04	202.47	181.96	174.74	202.15	202.52	199.25
April	235.67	159.00	200.00	156.56	214.00		114.00	189.67	131.67	154.00	91.00	230.00	110.00	
August	243.00	165.00	73.00	176.00	223.00	280.50		233.00	72.00	230.67	202.50	263.50	148.50	
December	230.00		119.00	200.58	164.50	107.00	93.00	151.50	229.00		180.00	162.00		
February	135.00	313.00	285.00	188.17	293.00	233.00	261.00	329.00	318.33	103.50	77.00	176.25	80.00	
January	192.17	176.20	193.25	205.12	194.00	176.20	191.33		348.00	139.67	189.60	154.00	184.00	
July			42.00	250.43	334.00	153.00	56.00	202.25	195.00	139.00		265.00	208.50	
June	225.00	279.00	87.00	163.25	137.50	139.00	151.50		160.00	249.33	202.50	216.00	332.00	
March	227.75	121.00	251.00	149.88	223.50	310.00	57.00		212.00	224.00		208.00	346.00	
May	325.00	293.50	88.00	199.17	149.00	102.00	204.33	166.00	304.00	310.00	173.00	69.00	186.00	
November	172.50	105.67	248.50	188.33	190.33	330.50	190.50	273.50	211.25	140.50		213.00	213.67	
October		252.33	188.00	240.40	170.00	66.00		272.00	53.00	244.00	222.00	248.00	155.00	
September	201.50		210.00	167.43	105.00	207.00	169.33	158.00	79.00	129.67	170.00	224.50	280.00	
<input type="checkbox"/> Sale	213.67	175.00	209.19	221.50	188.10	200.33	188.22	177.73	193.13	218.55	180.57	184.75	217.29	199.25
April		196.00	266.00	257.50			138.50	142.56	145.00	246.00				
August	177.00	142.00	237.00	185.00	197.00		47.00	198.00					148.00	
December			285.00		246.00			104.33	228.00	202.00	236.33	242.00		
February	320.00	244.33	271.00			286.00		250.86	183.20	336.00	183.00		258.00	
January	128.00	221.00	278.67	174.00	159.00		198.50	143.64	217.20	210.00			215.50	
July	210.00	142.25	178.00	177.50	244.50			263.00	208.83	271.00		222.50		
June		84.00		265.00				183.40	344.00	278.00				
March	98.00	142.00	130.00	201.67	154.00	203.00		164.00	128.00	181.50	163.00	52.00	340.00	
May			192.67	97.00	129.00		259.00	192.67	121.67	196.00	133.00			
November	276.00		144.50		312.00	112.00		195.14	250.00	100.00	76.00		206.00	
October	296.00		261.00	257.50			302.00	250.33	233.50					
September			168.50	277.67	41.00		153.00	145.67					138.00	
Total	214.73	187.03	194.60	193.97	187.69	194.52	169.53	185.04	196.76	193.79	176.31	199.25	206.21	199.25