

## CLASS EIGHT MID TERM III 3RD EXAMINATION DATA REPRESENTATION LOG

## GRADING SYSTEM

% Range	Grade	# of students
80 - 100	A	1
75 - 79	A-	3
70 - 74	B+	3
65 - 69	B	3
60 - 64	B-	3
55 - 59	C+	2
45 - 54	C	6
40 - 44	C-	1
35 - 39	D+	0
0 - 34	D	0

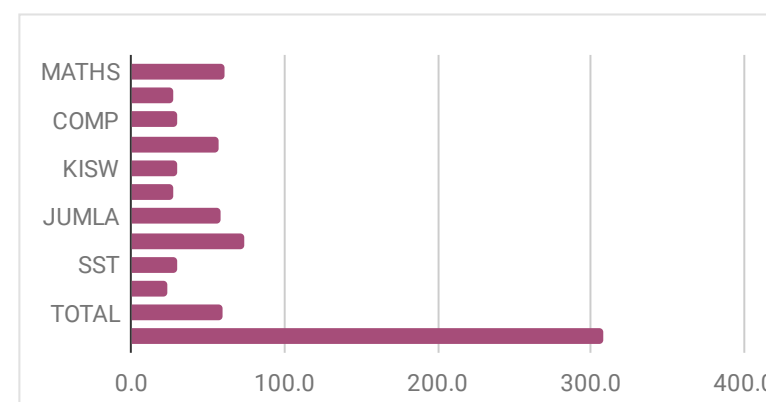
## GRADE DISTRIBUTION

based on class avg.






## AVERAGE SCORES

Per Learning Areas



LEVEL CLASS EIGHT  
CLASS OF 2021

COMPILED BY MR :ODUOR

CLASS EIGHT RESULTS			DISTINCTION MID TERM III 3RD EXAMINATION RESULTS										JAMILO SCHOOL	
REGULAR PAPERS			MATHS	ENG	COMP	TOTAL	KISW	INSHA	JUMLA	SCI	SST	CRE	TOTAL	MARKS
CLASS TEACHER:MR VINCENT			100	60	40	100	60	40	100	100	60	30	100	500
CLASS AVERAGE	B-	61%	61.2	27.9	29.2	57.1	29.8	27.8	57.6	73.3	29.8	23.5	59.1	308.3
1 IDAH MICHELE	A	80%	94	36	35	71	41	30	71	94	38	26	71	401
2 RYAN OBANGE	A-	78%	80	38	34	72	36	31	67	90	43	30	81	390
3 BRITON ONYANGO	A-	75%	80	32	31	63	40	31	71	84	43	26	77	375
4 JULIUS AYIETA	A-	74%	88	37	32	69	36	29	65	80	36	26	69	371
5 VICKLINE ATIENO	B+	73%	76	30	33	63	37	30	67	82	40	29	77	365
6 FAIZA AKINYI	B+	72%	76	24	30	54	34	33	67	92	38	25	70	359
7 FRANCIS ODHIAMBO	B+	70%	82	28	33	61	30	31	61	80	36	25	68	352
8 GEORGE JEFF	B	66%	70	29	31	60	42	30	72	76	28	21	54	332
9 LAUREN OTIENO	B	66%	70	28	30	58	29	28	57	80	35	23	64	329
10 GEORGE CHARLES	B	66%	48	34	31	65	42	33	75	72	38	23	68	328
11 ROGUS OTIENO	B-	60%	78	24	25	49	25	26	51	72	23	24	52	302
12 DEBRA PLAVIA	B-	60%	52	28	29	57	35	27	62	76	24	25	54	301
13 MITCHELLE STACY	B-	60%	54	29	31	60	25	28	53	72	31	22	59	298
14 MAXMILLA ANYANGO	C+	59%	54	29	32	61	29	28	57	70	25	23	53	295
15 EMMY AKETCH	C+	56%	58	29	31	60	25	25	50	60	24	25	54	282
16 BRIAN OTIENO	C	53%	56	20	25	45	21	27	48	72	19	20	43	264
17 JENIPHER AKINYI	C	51%	36	22	29	51	34	26	60	62	24	19	48	257
18 NICHOLAS OPIYO	C	51%	42	25	27	52	17	26	43	64	26	23	54	255
19 SHERYL ANYANGO	C	51%	38	24	28	52	23	27	50	64	23	22	50	254
20 CHRISTIAN WAGA	C	47%	50	22	19	41	18	21	39	62	19	19	42	234
21 TEDDY OPIYO	C	46%	30	23	24	47	23	23	46	52	24	24	53	228
22 WINSTON OCHIENG	C-	42%	34	23	23	46	14	21	35	56	18	18	40	211
SUMMATIONS			1346	614	643	1257	656	611	1267	1612	655	518	1301	6783
MEAN			61.2			57.1			57.6	73.3			59.1	308.3
SUBJECT POSITION			2			5			4	1			3	
: CLASS TEACHER SIGN					: HEAD TEACHER SIGN:						COMPILED BY : MR ODUOR			

## INDIVIDUAL REPORT FOR

DISTINCTION MID - TERM III 3RD EXAMINATION RESULTS 2022

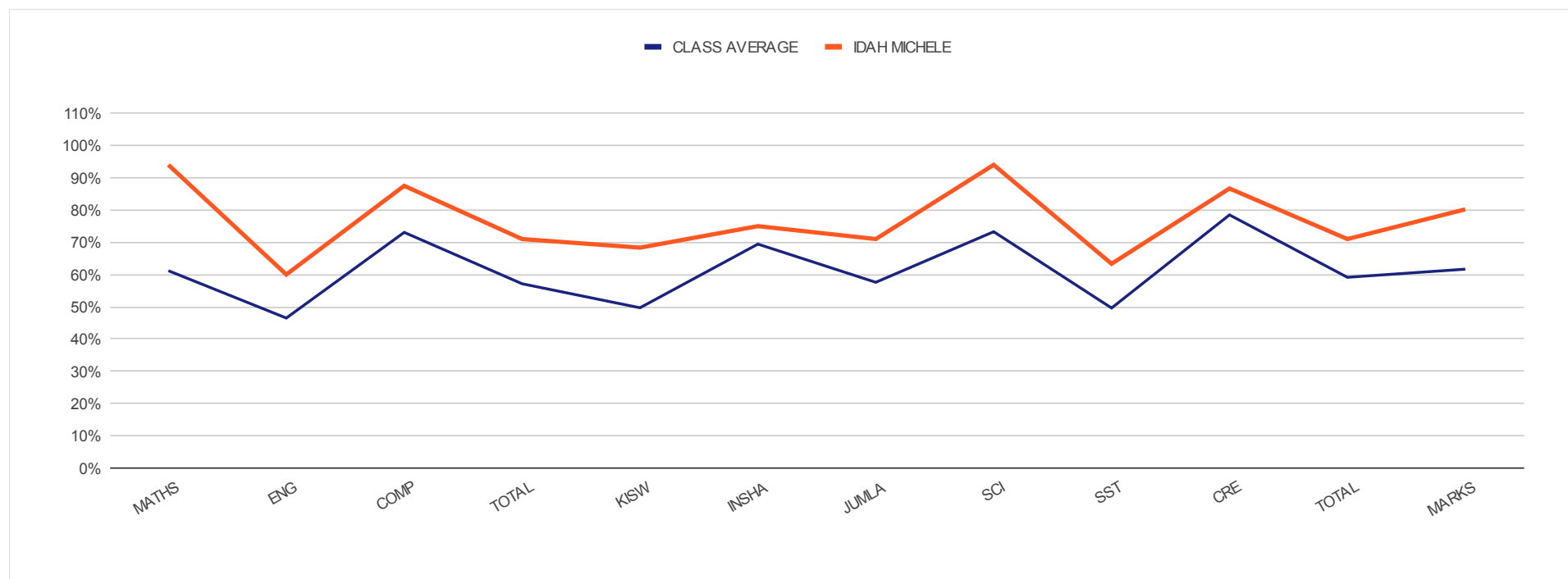
IDAH MICHELE

CLASS OF 2020

LEVEL : CLASS EIGHT



			MATHS	ENG	COMP	TOTAL	KISW	INSHA	JUMLA	SCI	SST	CRE	TOTAL MARKS	
CLASS AVERAGE	B-	61%	61%	47%	73%	57%	50%	69%	58%	73%	50%	78%	59%	62%
IDAH MICHELE	A	80%	94%	60%	88%	71%	68%	75%	71%	94%	63%	87%	71%	80%



## INDIVIDUAL REPORT FOR

DISTINCTION MID - TERM III 3RD EXAMINATION RESULTS 2022

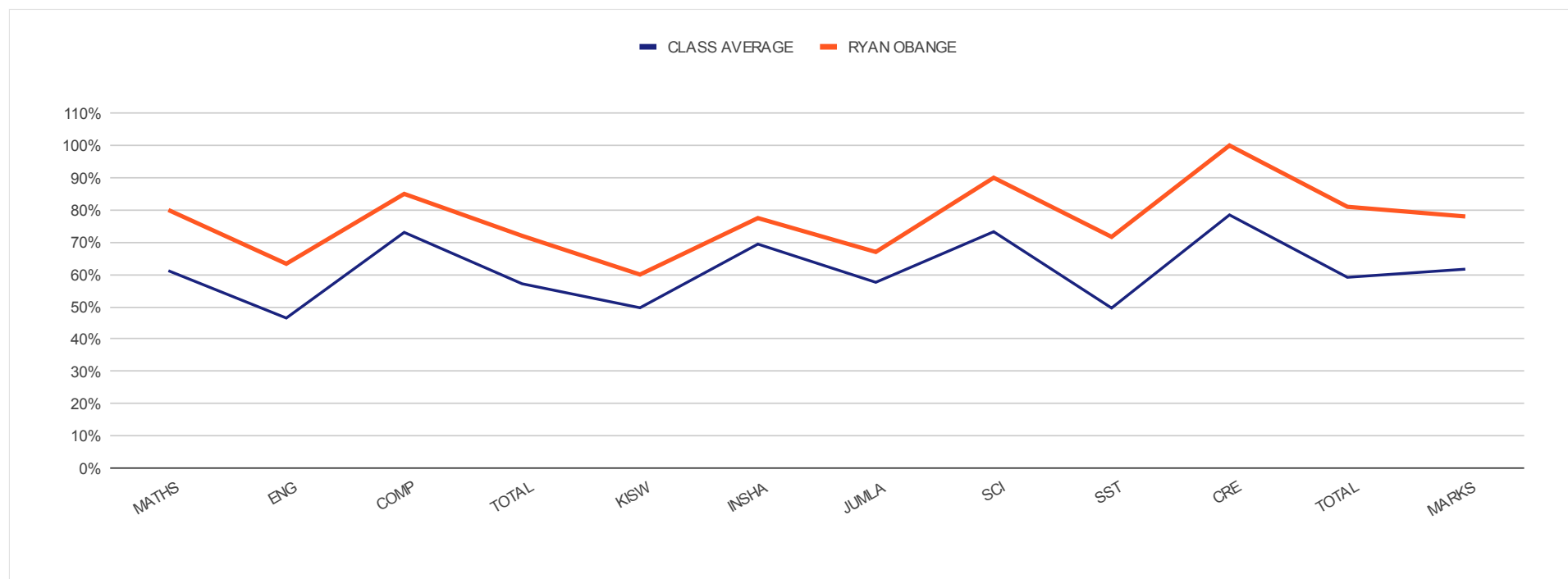
RYAN OBANGE

CLASS OF 2020

LEVEL : CLASS EIGHT



			MATHS	ENG	COMP	TOTAL	KISW	INSHA	JUMLA	SCI	SST	CRE	TOTAL MARKS	
CLASS AVERAGE	B-	61%	61%	47%	73%	57%	50%	69%	58%	73%	50%	78%	59%	62%
RYAN OBANGE	A-	78%	80%	63%	85%	72%	60%	78%	67%	90%	72%	100%	81%	78%



# FROM THE OFFICE OF ACADEMICS

# JAMILO SCHOOL

## INDIVIDUAL REPORT FOR

**BRITON ONYANGO**

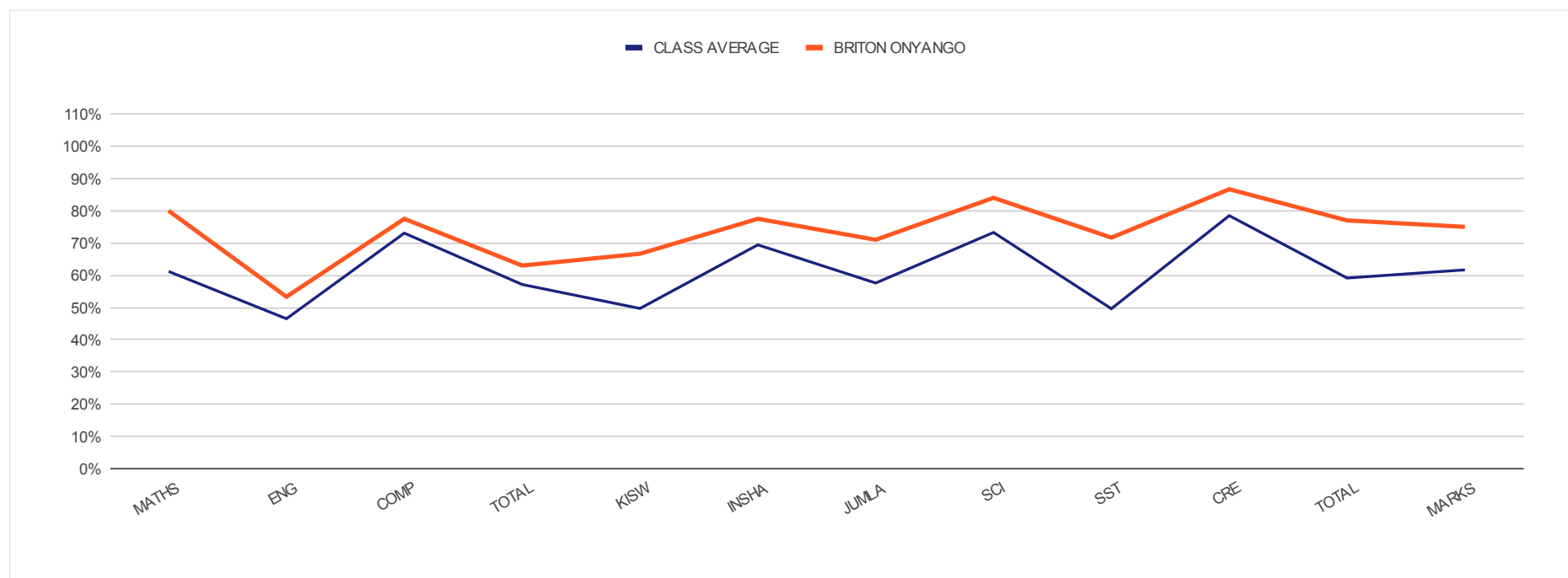
**DISTINCTION MID - TERM III 3RD EXAMINATION RESULTS 2022**

**CLASS OF 2020**

**LEVEL : CLASS EIGHT**



			MATHS	ENG	COMP	TOTAL	KISW	INSHA	JUMLA	SCI	SST	CRE	TOTAL	MARKS
CLASS AVERAGE	B-	61%	61%	47%	73%	57%	50%	69%	58%	73%	50%	78%	59%	62%
BRITON ONYANGO	A-	75%	80%	53%	78%	63%	67%	78%	71%	84%	72%	87%	77%	75%



## INDIVIDUAL REPORT FOR

DISTINCTION MID - TERM III 3RD EXAMINATION RESULTS 2022

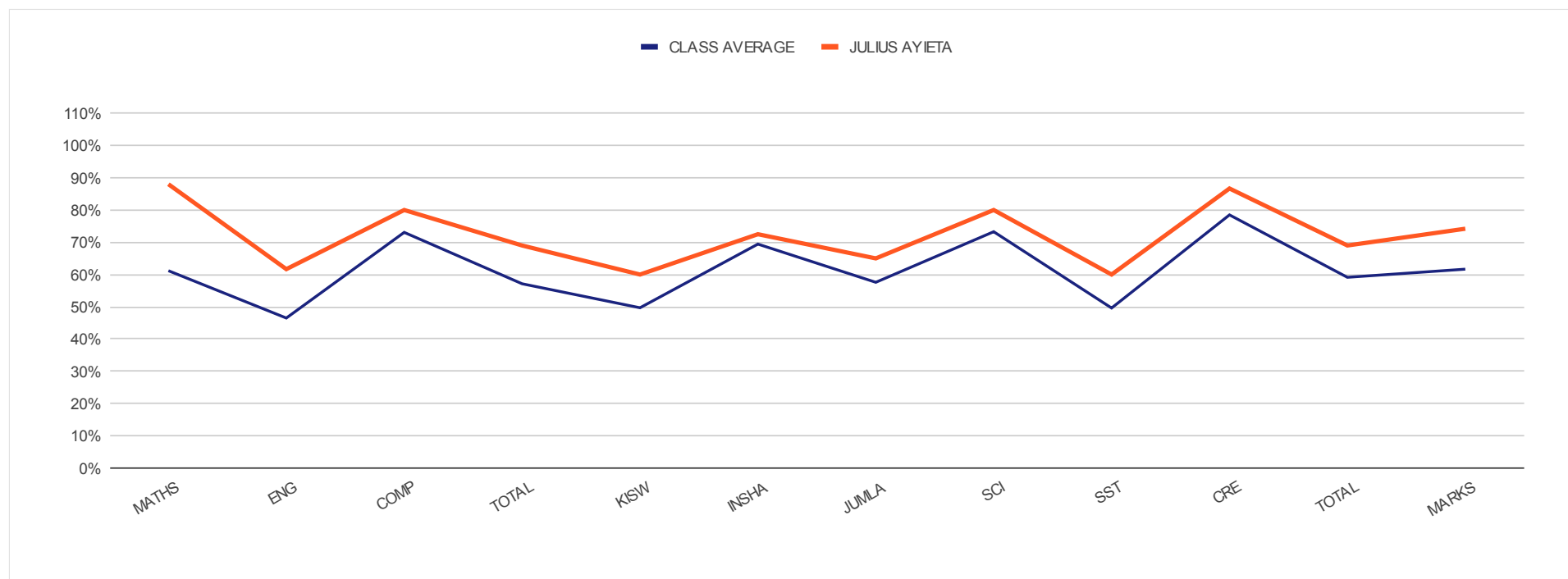
JULIUS AYIETA

CLASS OF 2020

LEVEL : CLASS EIGHT



			MATHS	ENG	COMP	TOTAL	KISW	INSHA	JUMLA	SCI	SST	CRE	TOTAL	MARKS
CLASS AVERAGE	B-	61%	61%	47%	73%	57%	50%	69%	58%	73%	50%	78%	59%	62%
JULIUS AYIETA	A-	74%	88%	62%	80%	69%	60%	73%	65%	80%	60%	87%	69%	74%



## INDIVIDUAL REPORT FOR

DISTINCTION MID - TERM III 3RD EXAMINATION RESULTS 2022

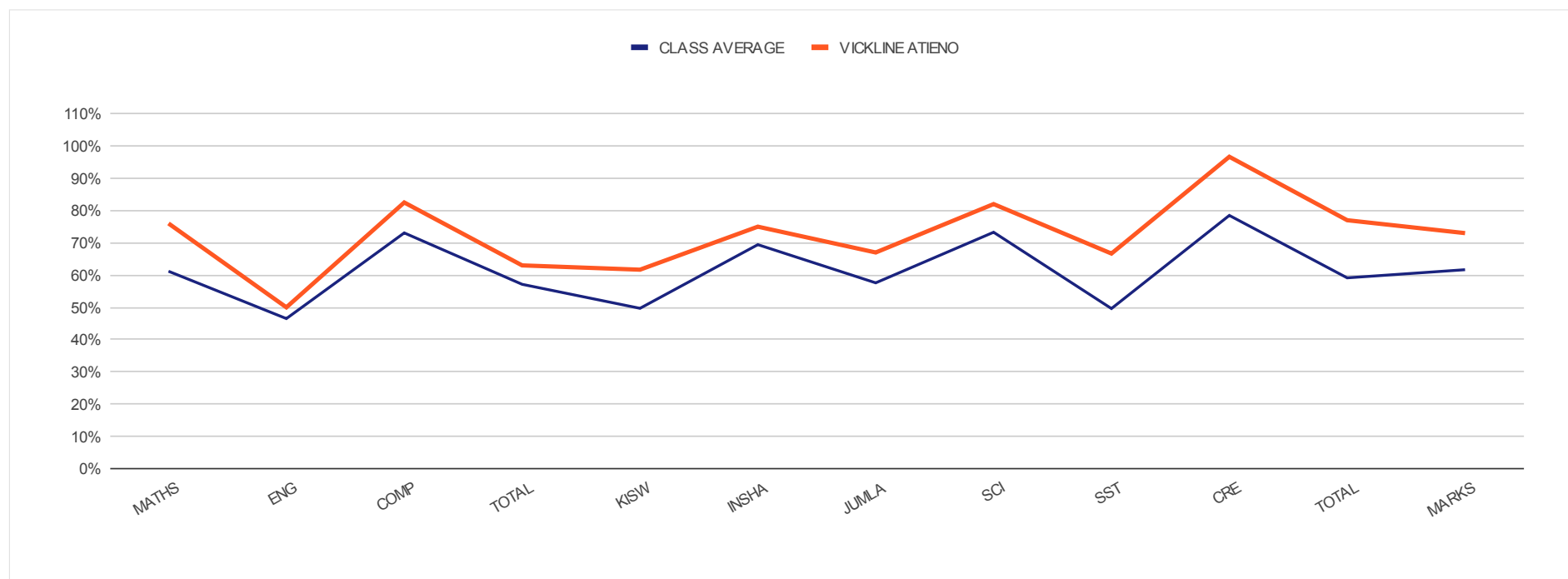
VICKLINE ATIENO

CLASS OF 2020

LEVEL : CLASS EIGHT



			MATHS	ENG	COMP	TOTAL	KISW	INSHA	JUMLA	SCI	SST	CRE	TOTAL	MARKS
<b>CLASS AVERAGE</b>	<b>B-</b>	<b>61%</b>	<b>61%</b>	<b>47%</b>	<b>73%</b>	<b>57%</b>	<b>50%</b>	<b>69%</b>	<b>58%</b>	<b>73%</b>	<b>50%</b>	<b>78%</b>	<b>59%</b>	<b>62%</b>
<b>VICKLINE ATIENO</b>	<b>B+</b>	<b>73%</b>	<b>76%</b>	<b>50%</b>	<b>83%</b>	<b>63%</b>	<b>62%</b>	<b>75%</b>	<b>67%</b>	<b>82%</b>	<b>67%</b>	<b>97%</b>	<b>77%</b>	<b>73%</b>



## INDIVIDUAL REPORT FOR

DISTINCTION MID - TERM III 3RD EXAMINATION RESULTS 2022

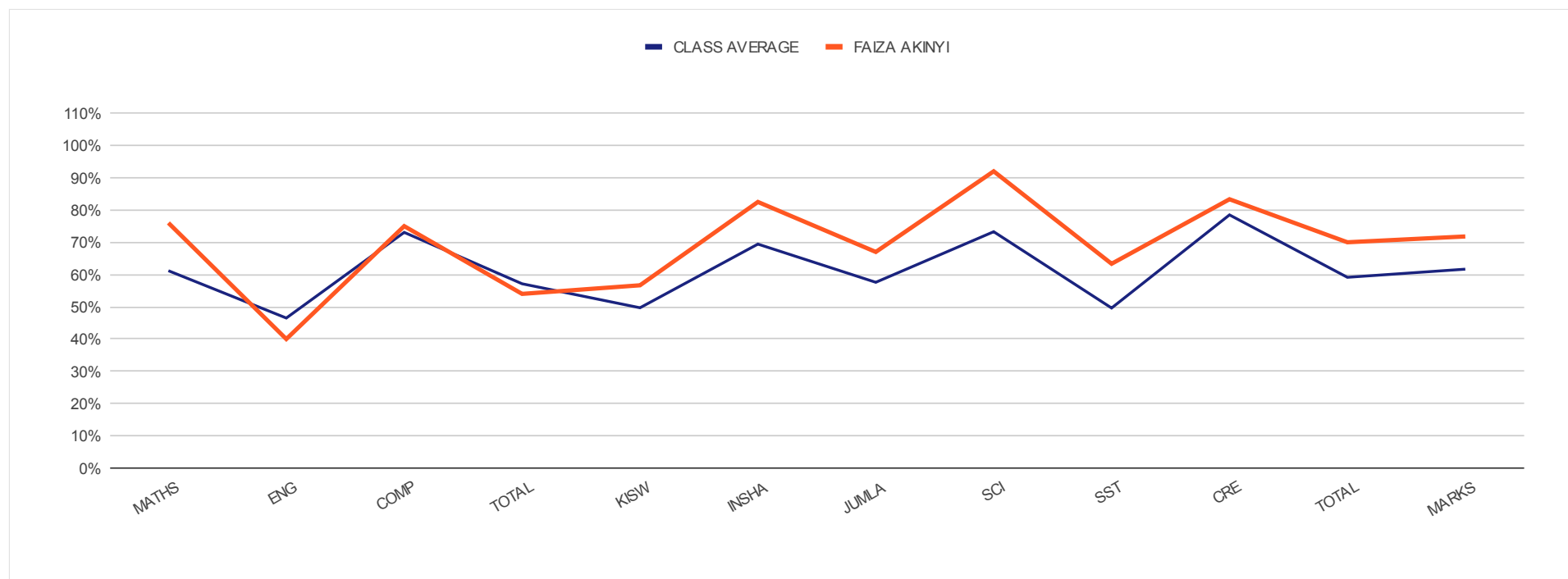
FAIZA AKINYI

CLASS OF 2020

LEVEL : CLASS EIGHT



			MATHS	ENG	COMP	TOTAL	KISW	INSHA	JUMLA	SCI	SST	CRE	TOTAL MARKS	
CLASS AVERAGE	B-	61%	61%	47%	73%	57%	50%	69%	58%	73%	50%	78%	59%	62%
FAIZA AKINYI	B+	72%	76%	40%	75%	54%	57%	83%	67%	92%	63%	83%	70%	72%





# FROM THE OFFICE OF ACADEMICS

# JAMILO SCHOOL

## INDIVIDUAL REPORT FOR

**FRANCIS ODHIAMBO**

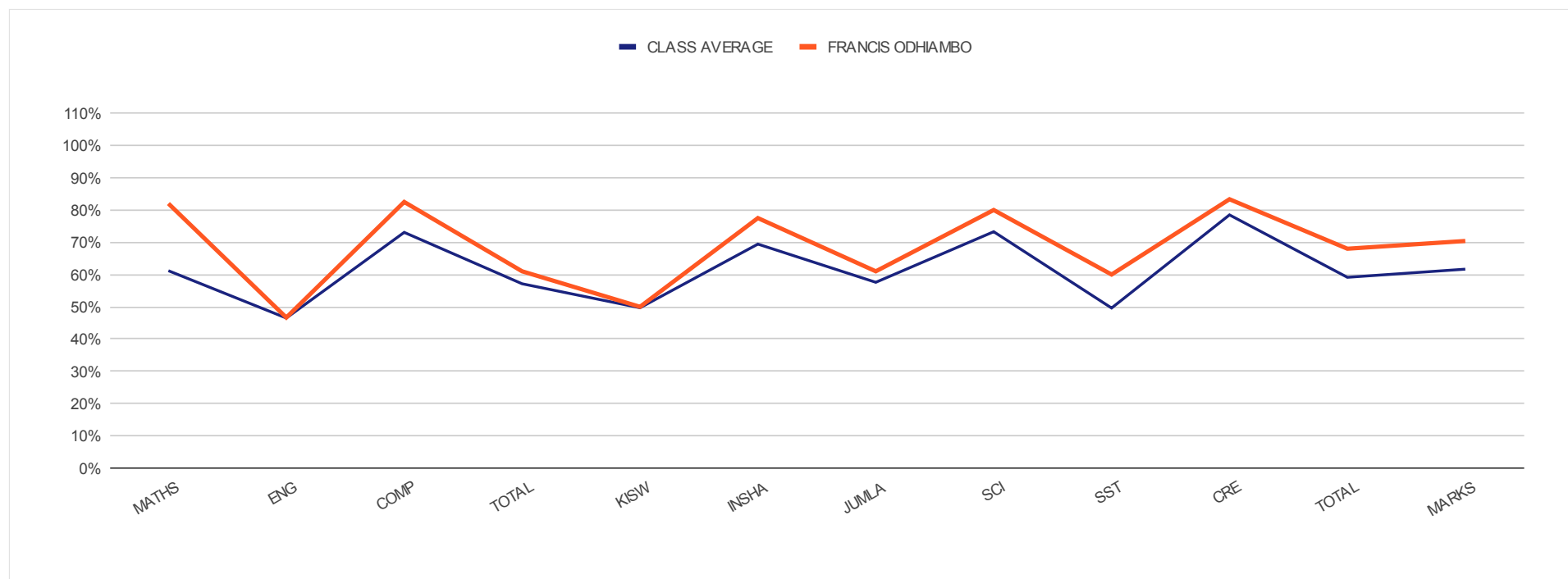
**DISTINCTION MID - TERM III 3RD EXAMINATION RESULTS 2022**

**CLASS OF 2020**

**LEVEL : CLASS EIGHT**



			MATHS	ENG	COMP	TOTAL	KISW	INSHA	JUMLA	SCI	SST	CRE	TOTAL MARKS	
CLASS AVERAGE	B-	61%	61%	47%	73%	57%	50%	69%	58%	73%	50%	78%	59%	62%
FRANCIS ODHIAMBO	B+	70%	82%	47%	83%	61%	50%	78%	61%	80%	60%	83%	68%	70%



## INDIVIDUAL REPORT FOR

DISTINCTION MID - TERM III 3RD EXAMINATION RESULTS 2022

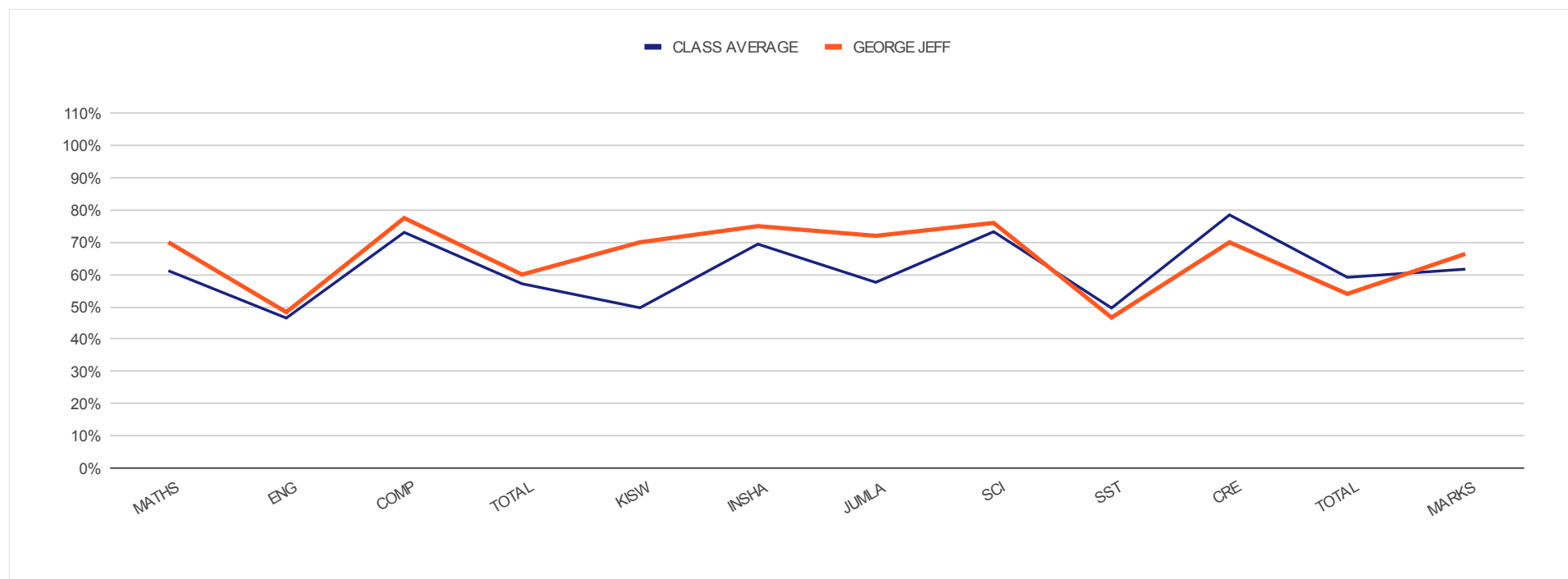
GEORGE JEFF

CLASS OF 2020

LEVEL : CLASS EIGHT



			MATHS	ENG	COMP	TOTAL	KISW	INSHA	JUMLA	SCI	SST	CRE	TOTAL MARKS	
CLASS AVERAGE	B-	61%	61%	47%	73%	57%	50%	69%	58%	73%	50%	78%	59%	62%
GEORGE JEFF	B	66%	70%	48%	78%	60%	70%	75%	72%	76%	47%	70%	54%	66%



## INDIVIDUAL REPORT FOR

DISTINCTION MID - TERM III 3RD EXAMINATION RESULTS 2022

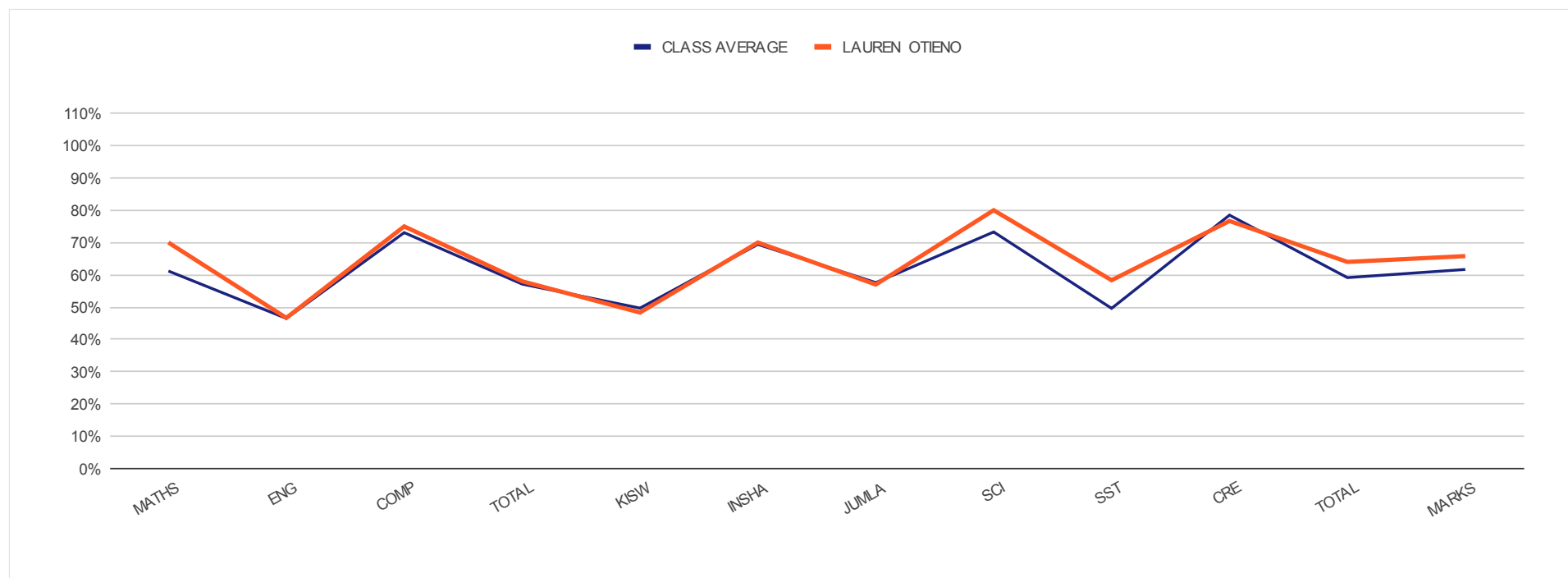
LAUREN OTIENO

CLASS OF 2020

LEVEL : CLASS EIGHT



			MATHS	ENG	COMP	TOTAL	KISW	INSHA	JUMLA	SCI	SST	CRE	TOTAL MARKS	
CLASS AVERAGE	B-	61%	61%	47%	73%	57%	50%	69%	58%	73%	50%	78%	59%	62%
LAUREN OTIENO	B	66%	70%	47%	75%	58%	48%	70%	57%	80%	58%	77%	64%	66%



## INDIVIDUAL REPORT FOR

DISTINCTION MID - TERM III 3RD EXAMINATION RESULTS 2022

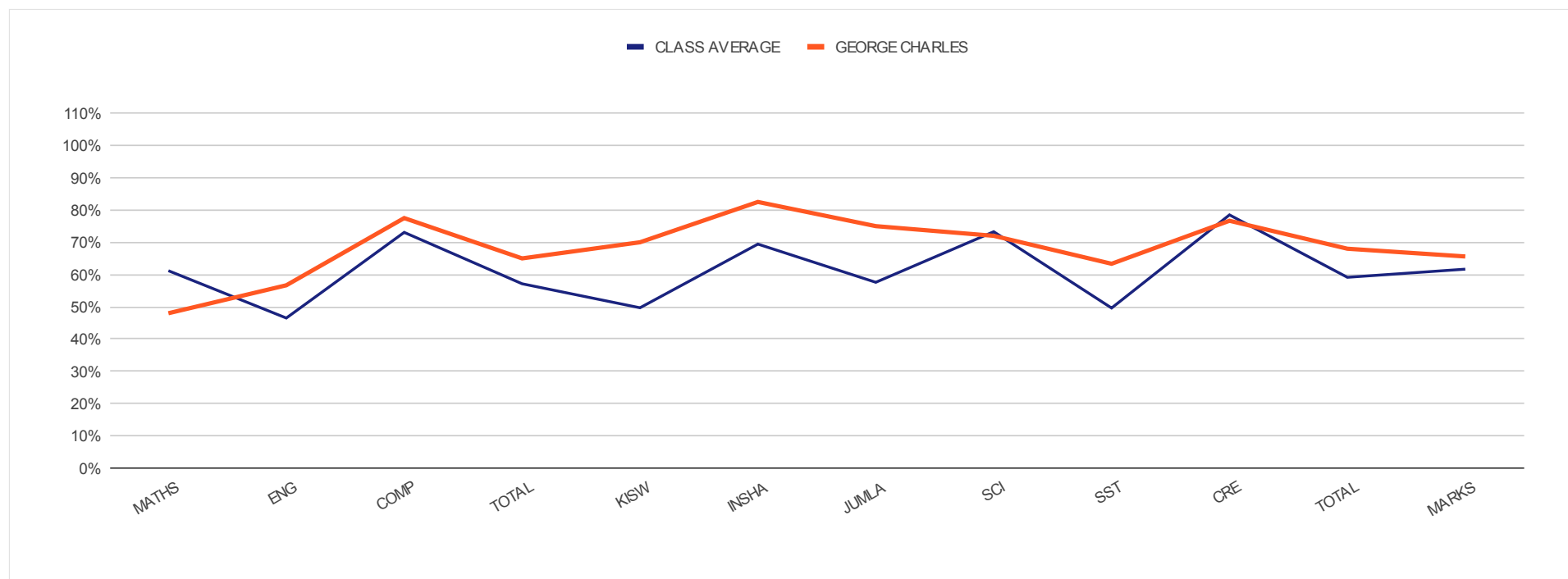
GEORGE CHARLES

CLASS OF 2020

LEVEL : CLASS EIGHT



			MATHS	ENG	COMP	TOTAL	KISW	INSHA	JUMLA	SCI	SST	CRE	TOTAL MARKS	
CLASS AVERAGE	B-	61%	61%	47%	73%	57%	50%	69%	58%	73%	50%	78%	59%	62%
GEORGE CHARLES B		66%	48%	57%	78%	65%	70%	83%	75%	72%	63%	77%	68%	66%



## INDIVIDUAL REPORT FOR

DISTINCTION MID - TERM III 3RD EXAMINATION RESULTS 2022

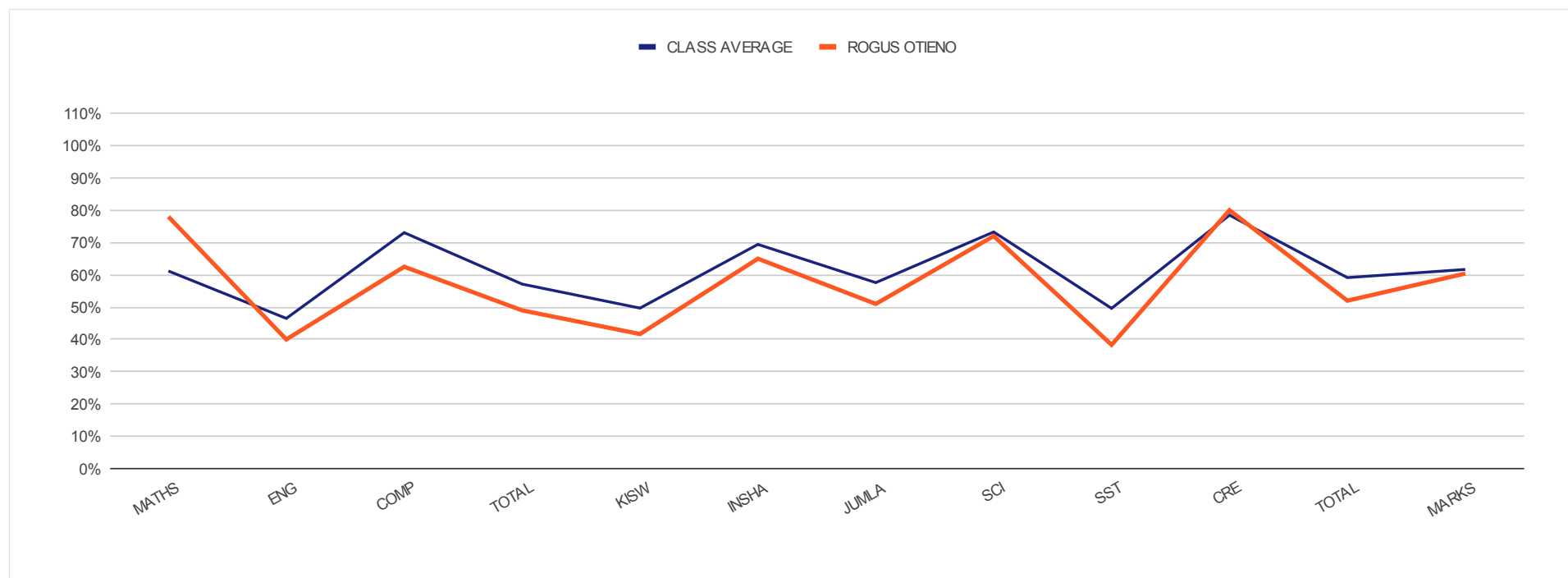
ROGUS OTIENO

CLASS OF 2020

LEVEL : CLASS EIGHT



			MATHS	ENG	COMP	TOTAL	KISW	INSHA	JUMLA	SCI	SST	CRE	TOTAL MARKS	
CLASS AVERAGE	B-	61%	61%	47%	73%	57%	50%	69%	58%	73%	50%	78%	59%	62%
ROGUS OTIENO	B-	60%	78%	40%	63%	49%	42%	65%	51%	72%	38%	80%	52%	60%



## INDIVIDUAL REPORT FOR

DISTINCTION MID - TERM III 3RD EXAMINATION RESULTS 2022

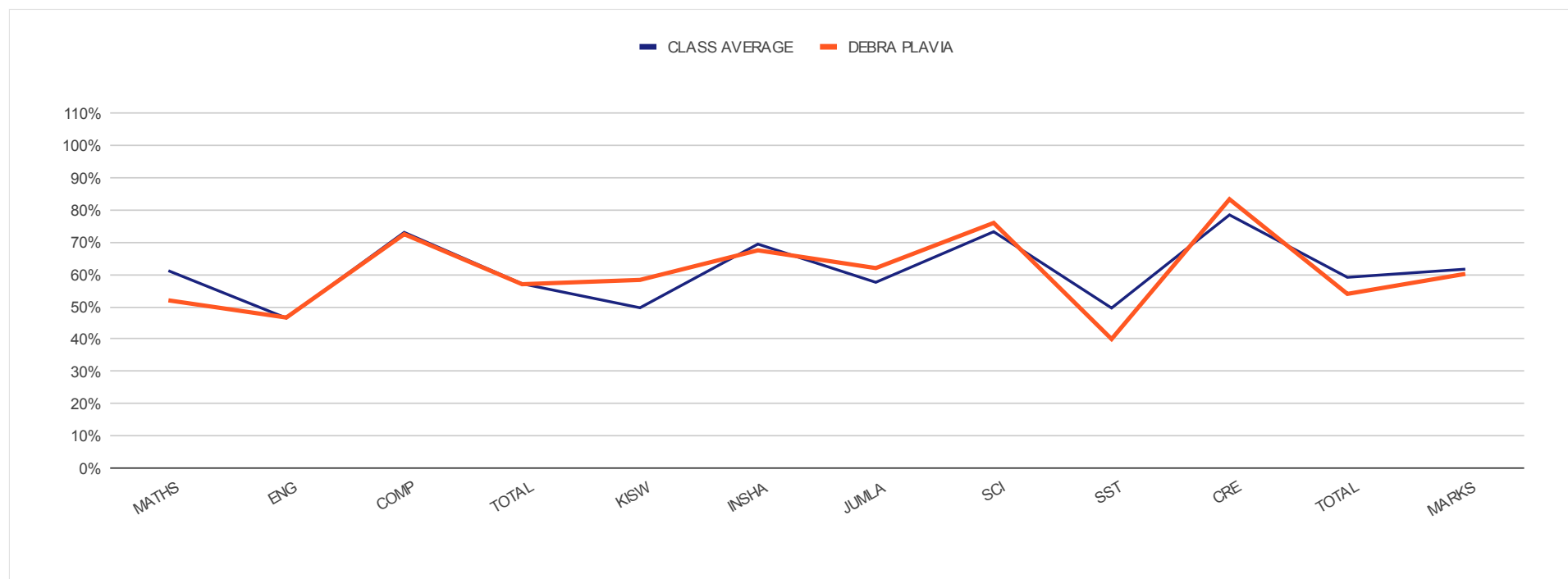
DEBRA PLAVIA

CLASS OF 2020

LEVEL : CLASS EIGHT



			MATHS	ENG	COMP	TOTAL	KISW	INSHA	JUMLA	SCI	SST	CRE	TOTAL MARKS	
CLASS AVERAGE	B-	61%	61%	47%	73%	57%	50%	69%	58%	73%	50%	78%	59%	62%
DEBRA PLAVIA	B-	60%	52%	47%	73%	57%	58%	68%	62%	76%	40%	83%	54%	60%



## INDIVIDUAL REPORT FOR

DISTINCTION MID - TERM III 3RD EXAMINATION RESULTS 2022

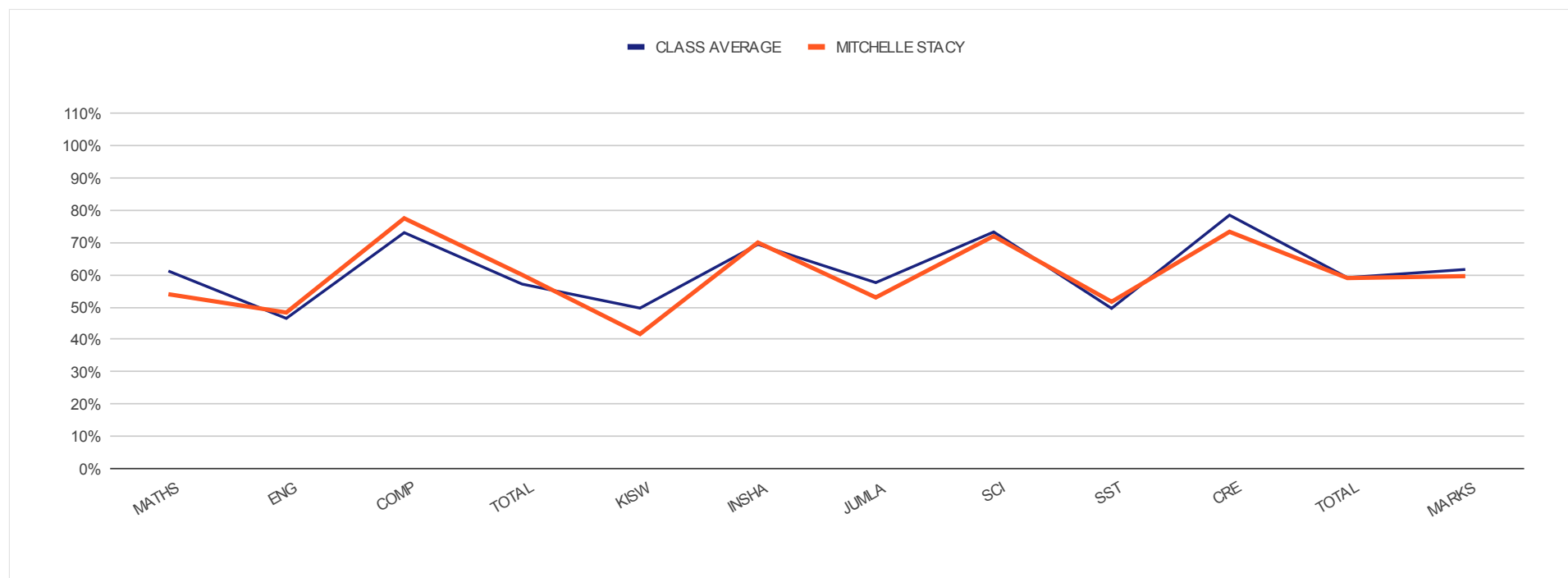
MITCHELLE STACY

CLASS OF 2020

LEVEL : CLASS EIGHT



			MATHS	ENG	COMP	TOTAL	KISW	INSHA	JUMLA	SCI	SST	CRE	TOTAL MARKS	
CLASS AVERAGE	B-	61%	61%	47%	73%	57%	50%	69%	58%	73%	50%	78%	59%	62%
MITCHELLE STACY	B-	60%	54%	48%	78%	60%	42%	70%	53%	72%	52%	73%	59%	60%



# FROM THE OFFICE OF ACADEMICS

# JAMILO SCHOOL

## INDIVIDUAL REPORT FOR

**MAXMILLA ANYANGO**

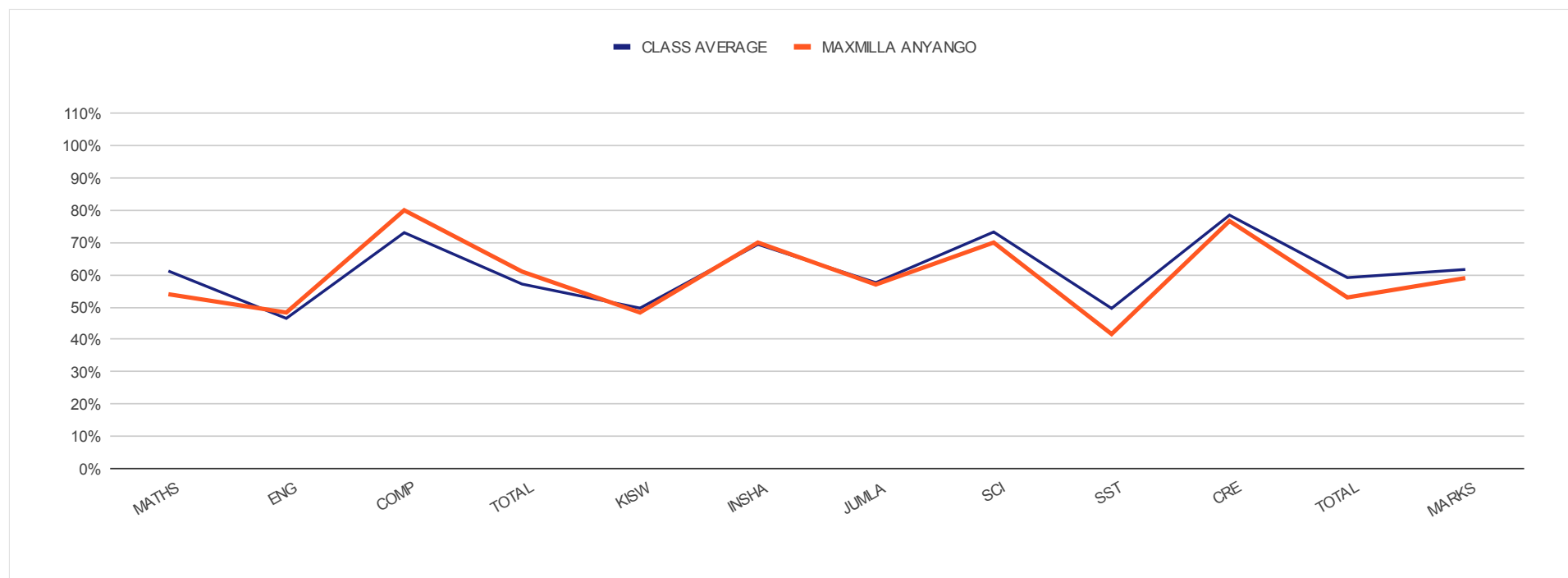
**DISTINCTION MID - TERM III 3RD EXAMINATION RESULTS 2022**

**CLASS OF 2020**

**LEVEL : CLASS EIGHT**



			MATHS	ENG	COMP	TOTAL	KISW	INSHA	JUMLA	SCI	SST	CRE	TOTAL MARKS	
CLASS AVERAGE	B-	61%	61%	47%	73%	57%	50%	69%	58%	73%	50%	78%	59%	62%
MAXMILLA ANYANGO	C+	59%	54%	48%	80%	61%	48%	70%	57%	70%	42%	77%	53%	59%





## INDIVIDUAL REPORT FOR

DISTINCTION MID - TERM III 3RD EXAMINATION RESULTS 2022

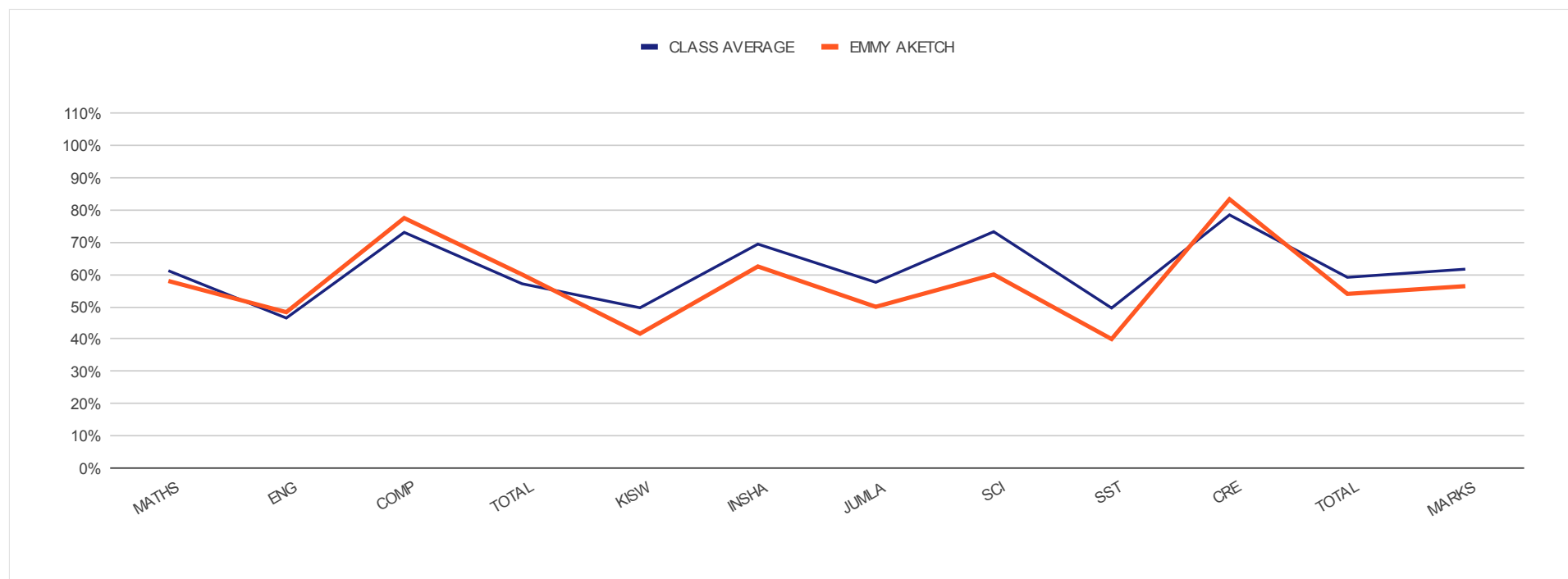
EMMY AKETCH

CLASS OF 2020

LEVEL : CLASS EIGHT



			MATHS	ENG	COMP	TOTAL	KISW	INSHA	JUMLA	SCI	SST	CRE	TOTAL MARKS	
CLASS AVERAGE	B-	61%	61%	47%	73%	57%	50%	69%	58%	73%	50%	78%	59%	62%
EMMY AKETCH	C+	56%	58%	48%	78%	60%	42%	63%	50%	60%	40%	83%	54%	56%



## INDIVIDUAL REPORT FOR

DISTINCTION MID - TERM III 3RD EXAMINATION RESULTS 2022

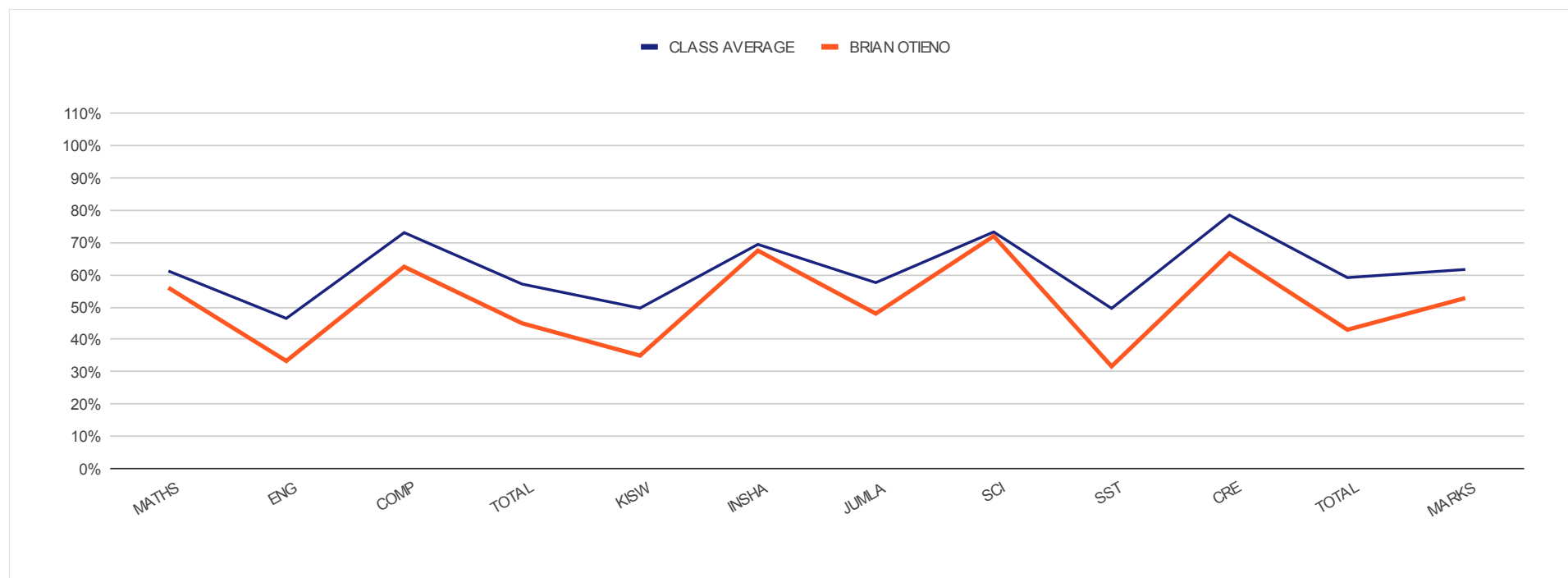
BRIAN OTIENO

CLASS OF 2020

LEVEL : CLASS EIGHT



			MATHS	ENG	COMP	TOTAL	KISW	INSHA	JUMLA	SCI	SST	CRE	TOTAL MARKS	
CLASS AVERAGE	B-	61%	61%	47%	73%	57%	50%	69%	58%	73%	50%	78%	59%	62%
BRIAN OTIENO	C	53%	56%	33%	63%	45%	35%	68%	48%	72%	32%	67%	43%	53%



## INDIVIDUAL REPORT FOR

DISTINCTION MID - TERM III 3RD EXAMINATION RESULTS 2022

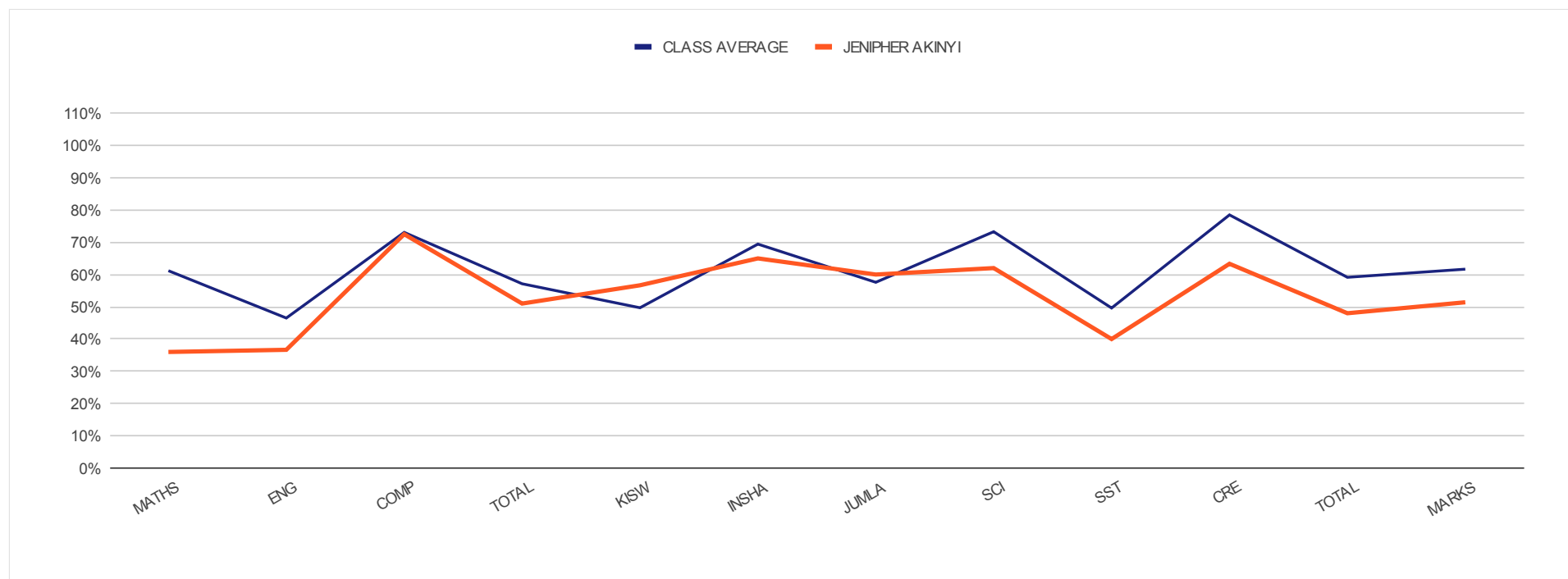
JENIPHER AKINYI

CLASS OF 2020

LEVEL : CLASS EIGHT



			MATHS	ENG	COMP	TOTAL	KISW	INSHA	JUMLA	SCI	SST	CRE	TOTAL MARKS	
CLASS AVERAGE	B-	61%	61%	47%	73%	57%	50%	69%	58%	73%	50%	78%	59%	62%
JENIPHER AKINYI	C	51%	36%	37%	73%	51%	57%	65%	60%	62%	40%	63%	48%	51%



## INDIVIDUAL REPORT FOR

DISTINCTION MID - TERM III 3RD EXAMINATION RESULTS 2022

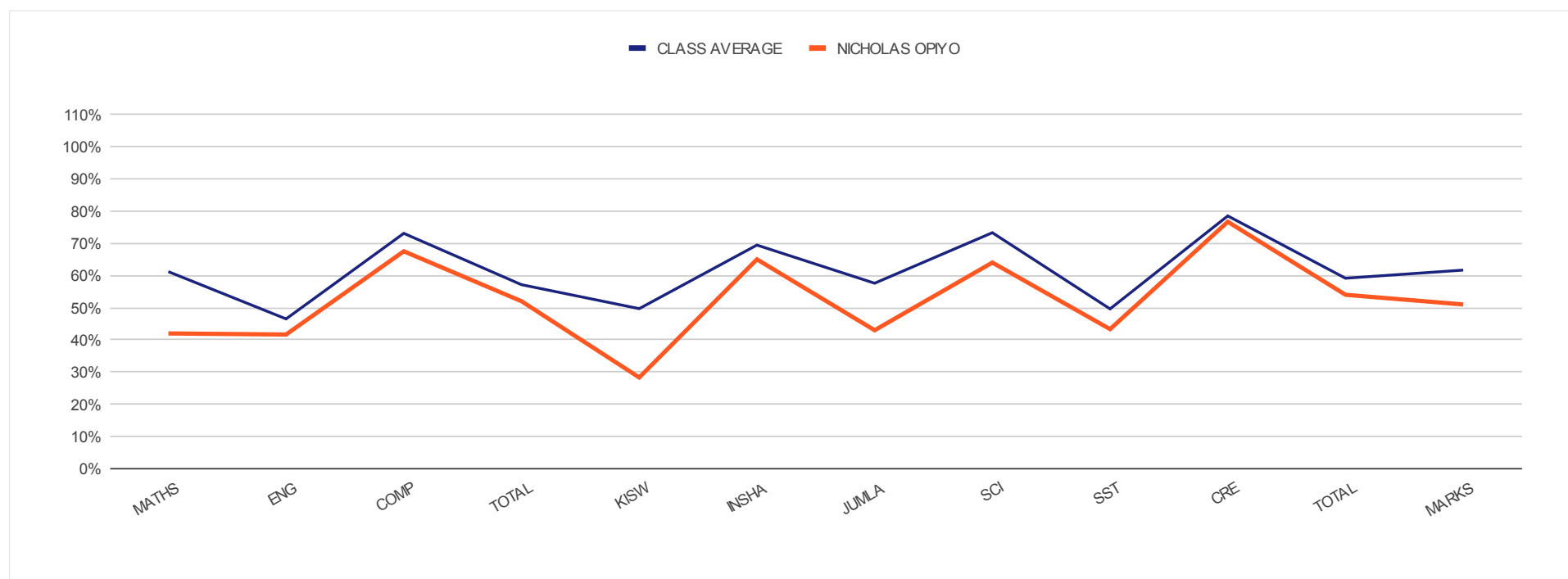
NICHOLAS OPIYO

CLASS OF 2020

LEVEL : CLASS EIGHT



			MATHS	ENG	COMP	TOTAL	KISW	INSHA	JUMLA	SCI	SST	CRE	TOTAL MARKS	
CLASS AVERAGE	B-	61%	61%	47%	73%	57%	50%	69%	58%	73%	50%	78%	59%	62%
NICHOLAS OPIYO	C	51%	42%	42%	68%	52%	28%	65%	43%	64%	43%	77%	54%	51%



## INDIVIDUAL REPORT FOR

DISTINCTION MID - TERM III 3RD EXAMINATION RESULTS 2022

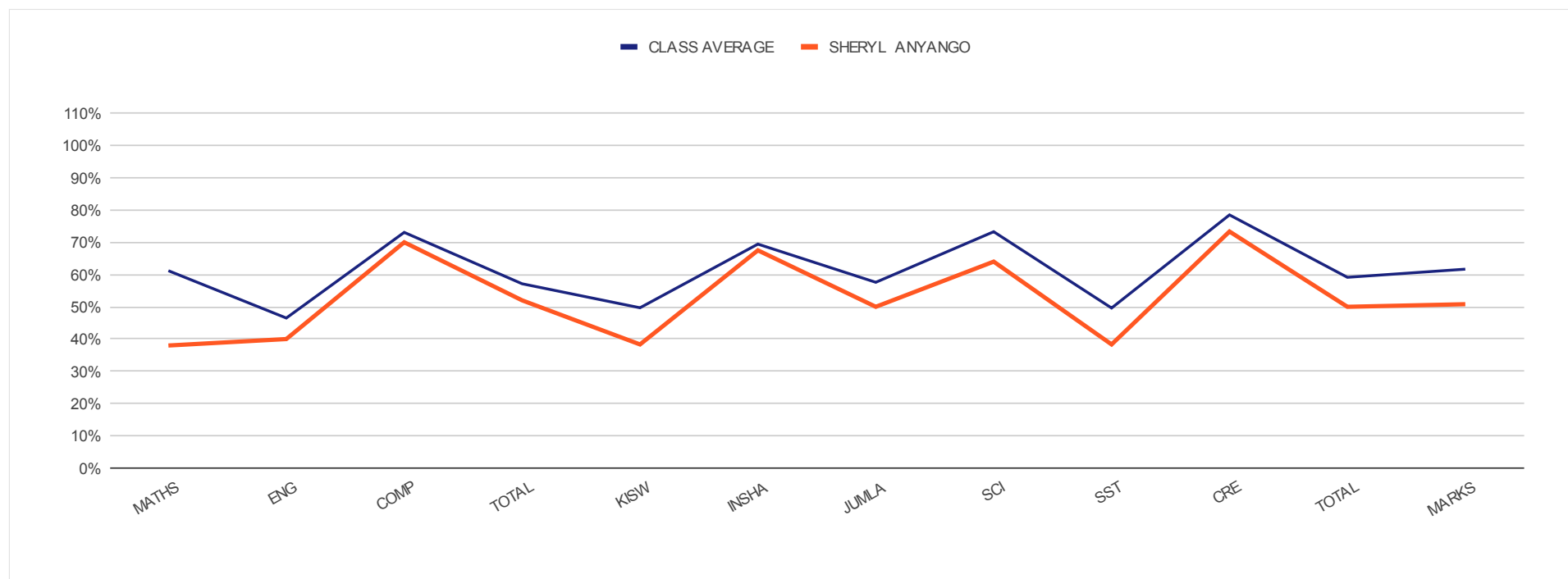
SHERYL ANYANGO

CLASS OF 2020

LEVEL : CLASS EIGHT



			MATHS	ENG	COMP	TOTAL	KISW	INSHA	JUMLA	SCI	SST	CRE	TOTAL MARKS	
CLASS AVERAGE	B-	61%	61%	47%	73%	57%	50%	69%	58%	73%	50%	78%	59%	62%
SHERYL ANYANGO	C	51%	38%	40%	70%	52%	38%	68%	50%	64%	38%	73%	50%	51%



## INDIVIDUAL REPORT FOR

DISTINCTION MID - TERM III 3RD EXAMINATION RESULTS 2022

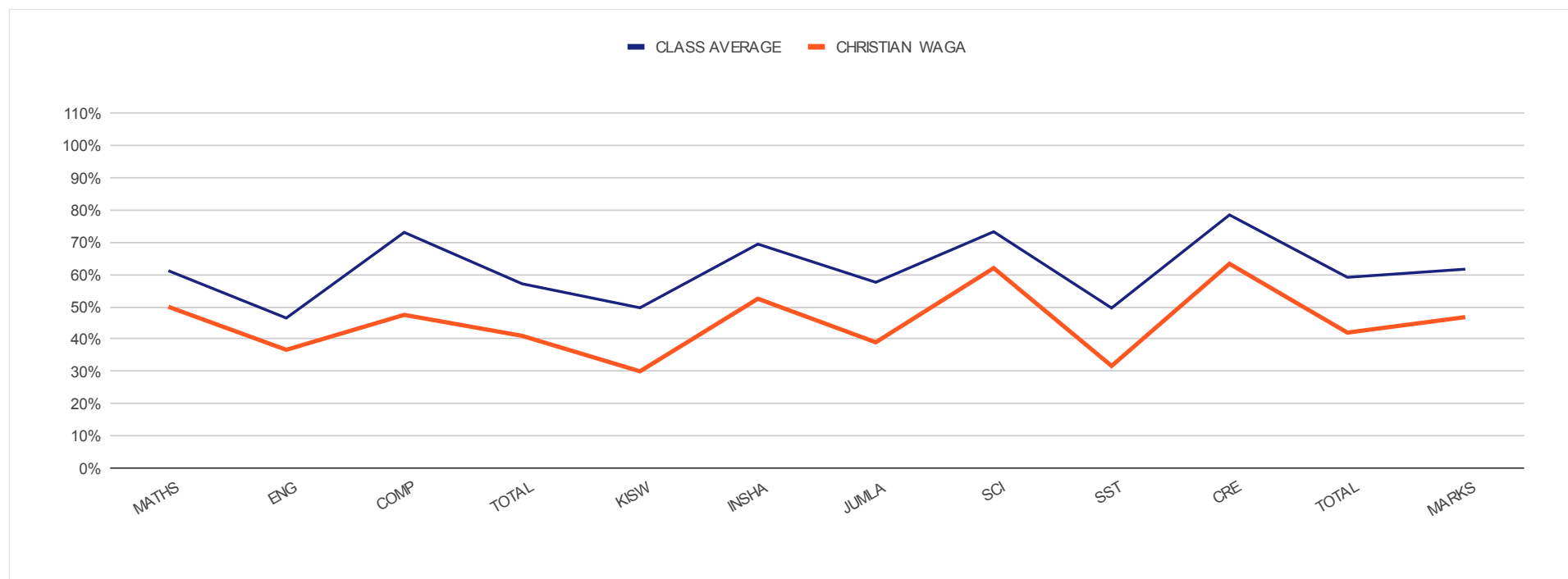
CHRISTIAN WAGA

CLASS OF 2020

LEVEL : CLASS EIGHT



			MATHS	ENG	COMP	TOTAL	KISW	INSHA	JUMLA	SCI	SST	CRE	TOTAL	MARKS
CLASS AVERAGE	B-	61%	61%	47%	73%	57%	50%	69%	58%	73%	50%	78%	59%	62%
CHRISTIAN WAGA	C	47%	50%	37%	48%	41%	30%	53%	39%	62%	32%	63%	42%	47%



## INDIVIDUAL REPORT FOR

DISTINCTION MID - TERM III 3RD EXAMINATION RESULTS 2022

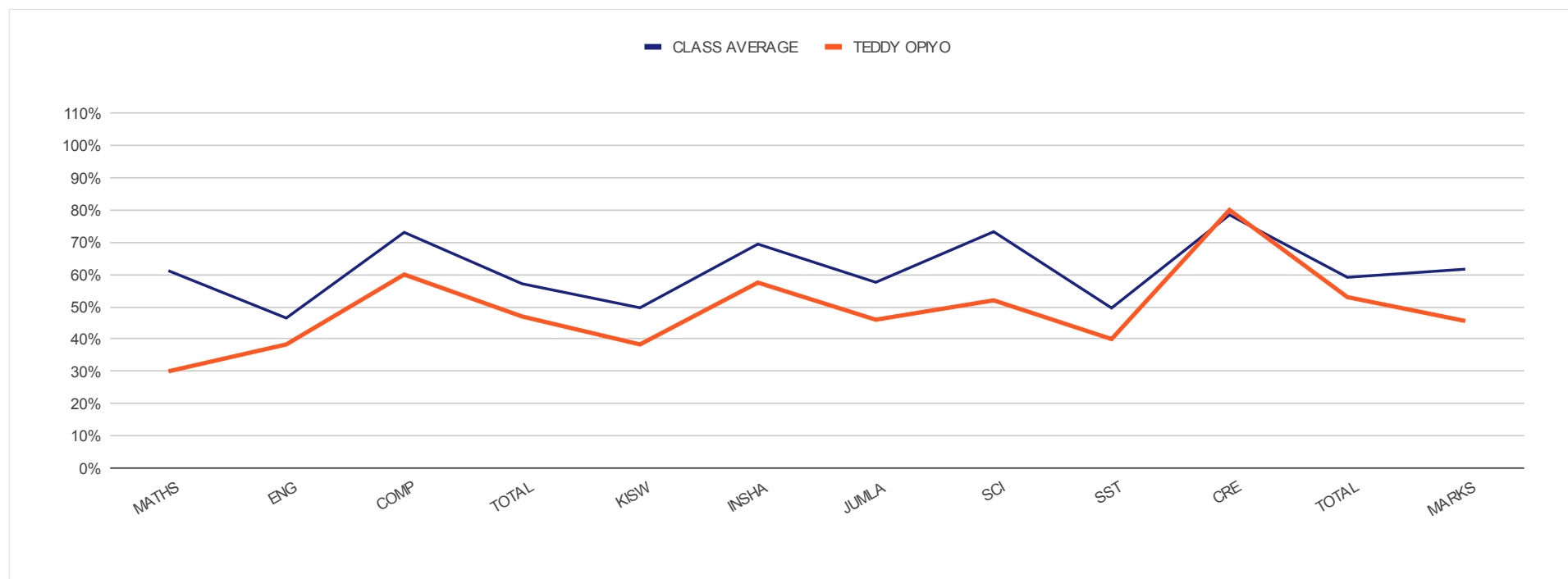
TEDDY OPIYO

CLASS OF 2020

LEVEL : CLASS EIGHT



			MATHS	ENG	COMP	TOTAL	KISW	INSHA	JUMLA	SCI	SST	CRE	TOTAL MARKS	
CLASS AVERAGE	B-	61%	61%	47%	73%	57%	50%	69%	58%	73%	50%	78%	59%	62%
TEDDY OPIYO	C	46%	30%	38%	60%	47%	38%	58%	46%	52%	40%	80%	53%	46%



## INDIVIDUAL REPORT FOR

WINSTON OCHIENG

DISTINCTION MID - TERM III 3RD EXAMINATION RESULTS 2022

CLASS OF 2020

LEVEL : CLASS EIGHT



			MATHS	ENG	COMP	TOTAL	KISW	INSHA	JUMLA	SCI	SST	CRE	TOTAL	MARKS
CLASS AVERAGE	B-	61%	61%	47%	73%	57%	50%	69%	58%	73%	50%	78%	59%	62%
WINSTON OCHIENG	C-	42%	34%	38%	58%	46%	23%	53%	35%	56%	30%	60%	40%	42%

